PRICING EFFECTIVE MAY 13, 2024 S C C 

Indiana FURNITURE Being over a century old hasn't slowed us down! Sure, we are still the reliable, ethical company that was born in southern Indiana, steeped in quality, craftsmanship, and service. But have you seen our latest introductions? We are making a splash with design and challenging the concept of modern offices. Go ahead. Take a look. You know you want to.

## **Our Pledge to People + Our Planet.**

We've been making wood furniture longer than just about anyone...and we want to be doing so for a long time to come. That's a large part of why we take a stewardship approach to our resources. We believe that environmental sustainability and business profits need not be mutually exclusive. They can and should exist side by side in a mutually beneficial relationship. And for more than a century, we've been showing how it's done.

We've proven our commitment to a sustainable future by supporting the standards and programs that protect our home planet and human health. Whether it's local sourcing, reducing contaminants, implementing wellness and safety programs, or diverting waste from landfills, social responsibility is a part of every decision we make at Indiana Furniture.

One of the surest ways to reduce our impact on the planet is to make and buy things that last. And this one's a natural for us. Our products are made with craftsmanship and attention to detail that are a part of our more than a century-long legacy in wood manufacturing. And our products are backed by our 12-year warranty, which facilitates maintenance, servicing and reassembly.

All of our product lines:

- Are manufactured and assembled in the USA,
- Meet or exceed Indoor Air quality standards\*,
- Meet or exceed BIFMA level® Sustainability standards and certification\*,
- Conform to the BIFMA Compliance standards\*,
- Comply with TSCA Title VI (CARB) standards,
- and can contribute to U.S. Green Building's LEED Program.

To learn more, simply go to www.IndianaFurniture.com/resources.



## **Ease of Specification**

Whether you're looking to specify your office spaces or simply to visualize them in the options and surface materials you are desiring, we make it easy. You can find the entire Indiana Furniture portfolio on the following third-party, space-planning platforms.









ProjectMatrix

# CASEGOODS + TABLES (2100 SERIES)

Crafted in select solids and American veneers, Phoenix's clean, transitional styling is at ease in both contemporary and traditional settings. It is a perfect choice for value-minded companies who want a sophisticated, yet uncomplicated, furniture solution.

## CONSTRUCTION

Phoenix features a Veneer chassis with your choice of a Veneer or HPL top. Units ship assembled unless otherwise noted.

## VENEER

 Exposed surfaces feature select grade sliced American Black Walnut or Cherry veneer carefully selected and matched to assure proper balance and consistency

## TOPS

- Veneer tops are 5-ply balanced construction and 1  $\ensuremath{\$^{\prime}_{32}}$  " thick with solid hardwood rims
- High Pressure Laminate (HPL) tops are 3-ply balanced construction and 15/32" thick with solid hardwood rims
- Grain direction runs left to right unless noted

## CHASSIS

- Chassis is securely fastened using high quality European fastening systems and heavy-duty, 16-gauge joining brackets to assure maximum strength
- Units feature finished backs unless otherwise noted
- All units equipped with heavy-duty, adjustable glides to ensure proper leveling and compensate for uneven floors

## DRAWERS

- Drawer fronts standard with matched veneer faces
- Drawer sides, back and front are woodgrain vinyl-wrapped, and are  $\frac{1}{2}$  thick
- 5-sided drawer construction for easy removal of drawer fronts
- Box and file drawers have  $\ensuremath{\sc {k}}$  "thick hardboard bottoms and tested for 100lb capacity
- Lateral files feature ¼" thick bottoms. Drawers are tested for 200lb of equally distributed weight (ex: hanging file folders) and 65lbs of bottom load weight (ex: stacked catalogs)
- All drawers feature full extension, progressive action slides with precision steel ball bearings
- All suspensions have a limited lifetime warranty

## FILING

- All file drawers are standard with filing systems designed to accommodate a variety of filing requirements
- Legal width file drawers provide legal filing front to back, and letter or legal filing side to side
- Letter width file drawers provide letter filing front to back, and letter or legal filing side to side

## STORAGE

- All hinged doors include soft close hinges, unless noted
- One piece hinge and base plate combination
- Soft close hinges reduce stress placed on the cabinet when the door is closed and offers a quiet closure

## LOCKING

- All desks, credenzas, returns, and files feature standard locking
- Lock core will coordinate with pull selection unless otherwise
   noted
- Removable lock cylinders allow for units to be re-keyed at a later date if required
- Units are shipped randomly keyed as standard. Keyed alike units available upon request at no additional charge.

## CORD MANAGEMENT

- Grommets are standard in back panels of assembled returns, bridge units, kneespace credenzas, and hutch units
- A grommet is standard in tops of corner units
- Grommets may be ordered in the tops of desks, returns, bridge units, and credenzas worksurfaces
- Grommets are 2% " in diameter and available in black or silver, please specify color
- See grommet options and locations
- Wire Manager available for additional cord management; <u>See</u> <u>Accessories</u>

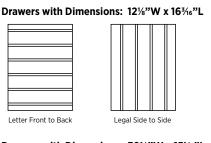
## INTERIOR DRAWER DIMENSIONS

Models			
21-3672BDP	21-3072LP	21-2448LF1	21-2066LC2
21-3672BLP	21-3072RP	21-2448RF1	21-2066RC2
21-3672BRP	21-3066LP	21-2442LF2	21-2072LC1
21-3672DP	21-3066RP	21-2442RF2	21-2072RC1
21-3072DP	21-3060LP	21-2442LF1	21-2066LC1
21-3066DP	21-3060RP	21-2442RF1	21-2066RC1
21-3060DP	21-2448LF2	21-2072LC2	21-2072SC
21-3672LP	21-2448RF2	21-2072RC2	21-2066SC
21-3672RP	21-2072KC	21-2066KC	
Drawers	w	L	D
Box	vv 12½"	∎ 16¾6"	3½"
File	12 % 12 %"	16 <sup>3</sup> /16"	372 95⁄16"
File	IZ 78	10%16	9%16
Models			
21-2036L4	21-2030L4	21-2036L2	21-2030L2
21-2072RL	21-2072LL	21-2066RL	21-2066LL
21 2072112	21 20/222		
Drawers	W	L	D
Lat File	30½"	151/16"	9 <sup>7</sup> / <sub>32</sub> "
Models	01 0 470LMD	21 20720145	01 0070LME
21-2472RMR	21-2472LMR	21-2072RMF	21-2072LMF
	21-2472LMR 21-2066LMF	21-2072RMF	21-2072LMF
21-2472RMR		21-2072RMF <b>L</b>	21-2072LMF <b>D</b>
21-2472RMR 21-2066RMF	21-2066LMF		
21-2472RMR 21-2066RMF Drawers	21-2066LMF <b>W</b>	L	D
21-2472RMR 21-2066RMF <b>Drawers</b> Box	21-2066LMF ₩ 16¾₁6"	<b>L</b> 121/8"	<b>D</b> 3½"
21-2472RMR 21-2066RMF Drawers Box Upper File Lat File	21-2066LMF <b>W</b> 16 <sup>3</sup> ⁄16" 12½"	L 12½" 16¾6"	<b>D</b> 3½" 9¼"
21-2472RMR 21-2066RMF Drawers Box Upper File Lat File Models	21-2066LMF <b>W</b> 16 <sup>3</sup> ⁄16" 12½"	L 12½" 16¾6"	<b>D</b> 3½" 9¼"
21-2472RMR 21-2066RMF Drawers Box Upper File Lat File	21-2066LMF <b>W</b> 16 <sup>3</sup> ⁄16" 12½"	L 12½" 16¾6"	<b>D</b> 3½" 9¼"
21-2472RMR 21-2066RMF Drawers Box Upper File Lat File Models	21-2066LMF <b>W</b> 16 <sup>3</sup> ⁄16" 12½" 31½"	L 12½" 16¾6"	<b>D</b> 3½" 9¼"
21-2472RMR 21-2066RMF Drawers Box Upper File Lat File Models 21-3672TD	21-2066LMF <b>W</b> 16 <sup>3</sup> / <sub>16</sub> " 12½" 31½" 21-3066TD	L 12¼" 16¾6" 15¼6"	D 3½" 9¼" 97⁄32"
21-2472RMR 21-2066RMF Drawers Box Upper File Lat File Models 21-3672TD Drawers	21-2066LMF <b>W</b> 16 <sup>3</sup> / <sub>16</sub> " 12½" 31½" 21-3066TD <b>W</b>	L 12½" 16¾6" 15⅓6"	D 3½" 9¼" 97⁄32"
21-2472RMR 21-2066RMF Drawers Box Upper File Lat File Models 21-3672TD Drawers Tray	21-2066LMF <b>W</b> 16 <sup>3</sup> / <sub>16</sub> " 12½" 31½" 21-3066TD <b>W</b>	L 12½" 16¾6" 15⅓6"	D 3½" 9¼" 97⁄32"
21-2472RMR 21-2066RMF Drawers Box Upper File Lat File Models 21-3672TD Drawers Tray Models 21-1622CD	21-2066LMF <b>W</b> 16¾6" 12½8" 31½" 21-3066TD <b>W</b> 301¼ <sub>16</sub> "	L 12½" 16¾6" 15⅓6"	D 3½" 9¼" 97⁄32"
21-2472RMR 21-2066RMF Drawers Box Upper File Lat File Models 21-3672TD Drawers Tray Models 21-1622CD Drawers	21-2066LMF <b>W</b> 16¾6" 12⅛" 31½" 21-3066TD <b>W</b> 301‰	L 12½" 16¾6" 15¼6" L 15¾6"	D 3½" 9¼" 9732" D 134"
21-2472RMR 21-2066RMF Drawers Box Upper File Lat File Models 21-3672TD Drawers Tray Models 21-1622CD	21-2066LMF <b>W</b> 16¾6" 12½8" 31½" 21-3066TD <b>W</b> 301¼ <sub>16</sub> "	L 12½" 16¾6" 15¼6" L	D 3½" 9¼" 9%32" D 1¾"

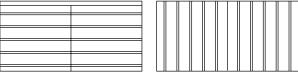
## FURNITURE

## SIN 33721 **PHOENIX**<sup>TM</sup> **CASEGOODS + TABLES (2100 SERIES)**

## FILING CAPABILITIES



## Drawers with Dimensions: 301/2"W x 151/16"L



2 Rows Letter Front to Back



1 Row Letter or Legal Side to Side

## Drawers with Dimensions: 31½"W x 151/6"L



2 Rows Letter or Legal Front to Back

## HOW TO ORDER EXAMPLES

Model No.	Description	Example
21-3672BDP	Top Material	W
	Finish	AW
	Pull/Color	AFL
	Grommet Location & Color	GC, SLV
	Center Drawer/Keyboard	21-1622CD

## **VENEER (W) OPTIONS**

Veneer features UVAdvantage, an ultra-violet finish, on all exposed surfaces by utilizing roll-coat UV technology. Molding features multistep, hand-finished catalyzed finish.

AW	Artisan Walnut	LW	Legacy Walnut
CO	Columbian Walnut	MW	Mahogany Walnut
DC	Dark Cherry	MTS	Metropolis Sky
DFW	Dark Forest Walnut	PNW	Pinnacle Walnut
EW	Espresso	SCH	Select Cherry
GC	Golden Cherry	SKC	Shaker Cherry
HW	Harvest Walnut	WC	Williamsburg Cherry
HNW	Henna Walnut		

## HPL (P) TOP OPTIONS

### WOODGRAIN

CO	Columbian Walnut	PNW	Pinnacle Walnut
EF	Espresso	SCH	Select Cherry
GC	Golden Cherry	SKC	Shaker Cherry
MW	Mahogany Walnut	WC	Williamsburg Cherry

## EDGE PROFILE

## Select units feature multiple flush options allowing units to be placed next to each other. See specific units for details.

- FL Flush Left
- FR Flush Right
- FLR Flush Left and Right

0 Phoenix



Phoenix (O)

## PULL OPTIONS

### Note: Lock Core will match Pull Color

AAC	Arc, Aluminum	AEL	Elite, Aluminum
BAC	Arc, Black	BEL	Elite, Black
ABM	Beam, Aluminum	AFL	Flair, Aluminum
BBM	Beam, Black	CFL	Flair, Chrome
BBT	Bow Tie, Black	AFC	Focus, Aluminum
NBT	Bow Tie, Nickel	BFC	Focus, Black
ABU	Buckle, Aluminum	AQD	Quadra, Aluminum
BBU	Buckle, Black	BQD	Quadra, Black

Arc (AAC) Arc (BAC) Aluminum - 5" Black - 5'

Beam (ABM) Aluminum - 10 1/4" 

Buckle (ABU) Aluminum - 4 ¾"



Buckle (BBU)

Black - 4 3/4

Bow Tie (NBT) Bow Tie (BBT) Nickel - 5 1/2 Black - 5 1/2



2

Focus (AFC)

Aluminum - 4 %"







Black - 4'

Focus (BFC) Black - 4 %

Aluminum - 4'

-

Quadra (AQD)

## **GROMMET OPTIONS & LOCATIONS**

Select Location, then specify Black (BLK) or Silver (SLV)

GC	Grommet, Center	\$ 52
GL	Grommet, Left	\$ 52
GR	Grommet, Right	\$ 52
GSL	Grommet, Seat Side Left - P/D-Tops Only	\$ 52
GSR	Grommet, Seat Side Right - P/D-Tops Only	\$ 52

Verify Grommet Option is available on the model(s) you are specifying using the following location information. Grommets may be ordered in non-standard locations. Call Customer Service to assist with specification. Note additional charges and lead times may apply.

Multiple unit locations may be selected. Only one unit per location. See locations

## Indiana FURNITURE

## SIN 33721 **PHOENIX**<sup>TM</sup> CASEGOODS + TABLES (2100 SERIES)

GROMMET OPTIONS & LOCATIONS (CONTINUED) Grommets are standard in the back panels of returns, bridges, and credenzas, and may be ordered without grommets at no additional charge. Please specify NO GROMMET on order.	Models           21-2072KC         21-2072LC1         21-2072LC2         21-2072LL*           21-2066KC         21-2072RC1         21-2072RC2         21-2072RL*           21-2472LMR*         21-2072LMF*         21-2066LC1         21-2066LC2           21-2472RMR*         21-2072RMF*         21-2066RC1         21-2066RC2
Models 21-3672BDP 21-3672BLP 21-3672BRP	21-2066LL* 21-2066RL* 21-2066LMF* 21-2066RMF*
GL/GR: Located 6" from ends and 23" from user side	* Grommets are only available opposite the pedestal
GC: Located 23" from user side	Models         21-4272PR         21-4272PL
Models 21-3672DP 21-3672LP 21-3672RP 21-3672TD	GSL GSR
GL/GR: Located 6" from ends and GL/GR: Located 6" from ends and 23" from user side	GSL/GSR: Located 18" from approach or seated side, 6" from end
GC: Located 23" from user side	Models         21-3672DL         21-3672DR         21-3072DL         21-3072DR
Models           21-3072DP         21-3072LP         21-3066LP         21-3060LP           21-3066DP         21-3072RP         21-3066RP         21-3060RP           21-3060DP         21-3066TD         21-3066TD         21-3060RP	GSL/GSR: Located 18" from approac or seated side, 6" from end GSL/GSR
GL GC GR GL/GR: Located 6" from ends and 23" from user side GC: Located 23" from user side	Models 21-4242CU 21-3636CU GC: Located 4" from corner edge
<b>Models</b> 21-2448UF 21-2448UFH 21-2442UF 21-2442UFH	
GL GC GR GR/GR: Located 6" from ends and 20" from user side GC: Located 20" from user side	Surface Mount Hutches come standard with one center grommet at workstation level on back panel. Three upper wire management grommets also are available. One grommet located on right, center and left. Must specify with color selection.
	WMHUBL Black Lower Grommet + Three (3) Upper Grommets N/
Models           21-2448LF1         21-2448LF2         21-2442LF1         21-2442LF2	WMHUSV Silver Lower Grommet + Three (3) Upper Grommets N/
21-2448RF1 21-2448RF2 21-2442RF1 21-2442RF2 GL GC GR GR GL/GR: Located 6" from ends and 20" from user side GC: Located 20" from user side	TABLE GROMMET & POWER UNIT OPTIONS           Power units and grommets are sold separately and must be specified           separately with surface mount location. Multiple locations may be           selected. Only one unit per location.
	Power units and Grommets Available in Table Surfaces (See Units)           Grommet         Specify Color: Black = BLK and Silver = SLV
	See Next Page for Additional Grommet and Power Informatic



### TABLE GROMMET & POWER UNIT OPTIONS CONTINUED

#### DUO/TRIO BEZEL

01-DUOBEZEL	Available in Black (B), Silver (S), or White (W)
01-TRIOBEZEL	Available in Black (B), Silver (S), or White (W)

#### DOCK 950, DOCK 800 and DOCK 150

DOCK950	Available in Black or White
DOCK150	Available in Black or White
DOCK800	Available in Black or Silver

#### **Other Power Units**

DPORT4	Available in Aluminum or Black
INTERACTG	Available in Aluminum or Black
OASISM	Available in Aluminum or Black

#### Power/Data Location Information:

- Designate unit and location when specifying the top model. Power/Data Module need to be ordered separately.
- Power/Data Modules specified at the time of order will be routed for field installation.
  - E1 Unit on One End
  - E2 Unit on Each End
  - OC Unit on Center
- All power units available On Center (OC) only when paired with two (2) or more of the following bases:

Cylinder Base	Square Base
X-Base	Disc
Tubular X-Base	

Grommets and Power Units may be ordered in non-standard locations. Call Customer Service to assist with specification and/or please attach a drawing to the PO showing the location of the grommet. Note additional charges and lead times may apply.

## **Top Locations**

Power units available on Each End (E1 and E2) and On Center (OC) unless otherwise noted, when paired with any Rectangle Panel Base, Rectangle Box Base or Rectangle Accent Box Base. (See Unit Details)

#### Power units centered at locations below:

36" Tops	centered 18"D	48" Tops	centered 24"D
42" Tops	centered 21"D		

72: OC 36" from end (available with OC Only)

96: OC 48" from end; E1/E2 29" from end

120: OC 60" from end; E1/E2 29" from end

144: OC 72" from end; E1/E2 29" from end

### LOCKING DOORS

Locking doors are available.. You must specify WITH LOCKING when ordering and add upcharge. See color Information below.

LKT_HU	82"W Units	\$ 135
LKT_HU	78"W - 46"W Units	\$ 115
LKT_HU	42"W - 24"W Units	\$ 91
LKT_HU	18"W - 12"W Units	\$ 69

#### LOCK CORE OPTIONS

Lock core will coordinate with pull color unless otherwise noted.

BLK	Bla	ack
SLV	Sil	ver
Black (BLK)		Silver (SLV)

## **CERTIFICATIONS & COMPLIANCE**

- Intertek Sustainability Certified
- BIFMA level<sup>®</sup> Certified
- BIFMA Compliant<sup>®</sup> Certified
- TSCA Title VI (formerly CARB) Compliance
- US Green Building's LEED® Contribution

## Indiana FURNITURE

## SIN 33721 **PHOENIX**<sup>TM</sup> STATEMENT OF LINE

## **Standard Components**



Double Ped Desks with Single Ped Desks with or without Bow Tops or without Bow Tops (See Multiple Unit Details) (See Multiple Unit Details)





Table Desks

(See Details)

P-Tops and D-Tops

(See Multiple Unit Details)





Returns



(See Multiple Unit Details)

Bridges (See Details)



Wardrobes/Storage (See Multiple Unit <u>Details</u>)



Center Drawer (See Details)

Corner Units

(See Details)

Single Ped, Storage, and Kneespace Credenzas (See Multiple Unit Details)

Wall Mount and Surface Mount Hutches (See Multiple Unit Details)

Lateral Filing (See Details)

Bookcases (See Multiple Unit Details)

Tables + Bases (See Multiple Units)



**Rectangular Panel** 

Bases with Trough

6" + 10" Combo Rectangular

Accent Bases with Trough

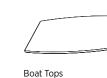


Rectangle Tops

6" Rectangular Bases

Disc Bases

with Trough



6" Rectangular Accent

Metal Bases

Bases with Trough

HA Pneumatic

X-Base



Round Tops



Bases with Trough

Cylinder



6" + 10" Combo Rectangular Bases with Trough



Queen Anne

Square



Tackboard, Tasklights, Wire Management & Power/Data Accessories (See Multiple Units)

X-Bases

10" Rectangular

Bases with Trough

Small and Large



# CASEGOODS + TABLES (2100 SERIES)

Item	Model No.	Width	Depth	Height	к	R	Ship Wt	Cubic Ft		List Pric
EXECUTIVE L UNIT	21-1	72	84	30	313/8	10¾	372	73.1	P\$ W\$	6232 6780
	CONSIST OF:	QTY								
	21-3672LP	1	Pedestal	Desk, Left	t				P\$ W\$	3624 3959
	21-2448RF2	1	Return, R	light						2608 2821
	Products are available	as left or right, v	where app	licable						2021
EXECUTIVE U UNIT BOW TOP DESK STEPPED FRONT	21-2	72	1047/16	30	313/8	10¾	568	85.5	P\$ W\$	8532 9316
	CONSIST OF:	QTY								
	21-3672BLP	1	Bow Des	k, Left					P\$ W\$	4001 4310
	21-2448UF	1	Bridge						P\$ W\$	1538 1628
	21-2072RC2	1	Single Pe	destal Cre	edenza, F	Right			P\$ W\$	2993 3378
EXECUTIVE U UNIT	Products are available	as left or right, v 72	where app. 110%6	licable 30	-	-	409	95.3	P\$	7762
P-TOP	2								W\$	8306
	CONSIST OF:	QTY	D.T							7071
	21-4272PL	1	P-Top Un	it, Left					P\$ W\$	3231 3300
U	21-2448UF	1	Bridge						P\$ W\$	1538 1628
	21-2072RC2	1	Single Pe	edestal Cre	edenza, F	Right			P\$ W\$	2993 3378
	Products are available	as left or right, v	where app	licable						
EXECUTIVE U UNIT D-TOP	21-4	72	1047/16	30	-	-	408	85.5		7241 8048
	CONSIST OF:	QTY								
	21-3672DL	1	D-Top Un	iit, Left					P\$ W\$	2710 3042
U	21-2448UF	1	Bridge						P\$ W\$	1538 1628
	21-2072RC2	1	Single Pe	destal Cre	edenza, F	Right			P\$ W\$	2993 3378

Pricing Codes: P = Laminate Top W = Wood Top

# CASEGOODS + TABLES (2100 SERIES)

Item	Model No.	Width	Depth	Height	к	R	Ship Wt	Cubic Ft	List Price
DOUBLE PED DESK WITH BOW TOP	21-3672BDP	72	36-30	30	38¾	10¾	360	50.0	P\$ 4760 W\$ 5077

Available with Veneer (W) or HPL (P) Top, Must Specify





Approach

### Must Specify (in this order):

Model # Top Material Finish/Color Drawer Pull Worksurface Grommet Location Grommet Color Kneespace Options

## DOUBLE PED DESK





Approach

Must Specify (in this order): Model #

Top Material Finish/Color Drawer Pull Worksurface Grommet Location Grommet Color Kneespace Options

21-3672DP _6¾" Approach Overhang	72	36	30	38¾	10¾	360	50.0	P\$ W\$	4387 4723
21-3072DP _3⁄4" Approach Overhang	72	30	30	38¾	4¾	330	43.8	P\$ W\$	4311 4697
21-3066DP ¾" Approach Overhang	66	30	30	32¾	4¾	249	38.7	P\$ W\$	4224 4601
21-3060DP ¾" Approach Overhang	60	30	30	26¾	4¾	241	35.3	P\$ W\$	4136 4519

Standard with: Bow Top, Stepped Front, Locking Letter Width Box/Box/File on Left and File/File on Right,

Black Utility Tray Included in Box Drawer, Wire Management from Pedestal to Kneespace

Additional Options: Grommet Options (See Options and Locations), Kneespace Options (Sold

Description

Description

Separately, See Unit Details)

•

•

- Standard with: Rectangle Top, Stepped Front, Locking Letter Width Box/Box/File on Left; File/File on Right, Black Utility Tray Included in Box Drawer, Wire Management from Pedestal to Kneespace
- $\sqrt[3]{4^{\prime\prime}}$  Overhang on Left, Right and User Sides
- Available with Veneer (W) or HPL (P) Top, Must Specify
- Additional Options: Additional Options: Grommet Options (See Options and Locations), Kneespace Options (Sold Separately, See Unit Details)

Must Specify (in this order):

Model # Top Material Finish/Color

Table Legs

Grommet

# CASEGOODS + TABLES (2100 SERIES)

Item	Model No.	Width	Depth	Height	К	R	Ship Wt	Cubic Ft	List P	rice
TABLE DESK	21-3672TD	72	36	30	38¾	10¾	274	50.0	P\$ 271 W\$ 305	
	21-3066TD	66	30	30	32¾	4¾	249	38.7	P\$ 255 W\$ 293	
U U U	Description									

• Includes Center Drawer

• Available with Veneer (W) or HPL (P) Top, Must Specify

• Top and Legs Ship Separately; Legs Must Be Specified, See Below

Additional Options: Grommet Options (See Options and Locations),

### Must Specify:

21-0202TL	Table Legs - Must Specify	20	0.1	N/C
	Legs Feature Multi-Step, Hand-Finished Catalyzed Finish			

## SINGLE PED DESK WITH BOW TOP



Shown as Left



Approach

Must Specify (in this order): Model # Top Material Finish/Color Drawer Pull Worksurface Grommet Location Grommet Color Kneespace Options

Left	Right									
21-3672BLP	21-3672BRP	72	36-30	30	313⁄4	10¾	320	50.0	P\$ W\$	4001 4310

### Description

- Standard with: Bow Top, Stepped Front, Locking Letter Width Box/Box/File Pedestal, Black Utility Tray
  Included in Box Drawer, Wire Management from Pedestal to Kneespace
- Available with Veneer (W) or HPL (P) Top, Must Specify
- Additional Options: Grommet Options (See Options and Locations), Kneespace Options (Sold Separately, See Unit Details)

## Indiana FURNITURE

## SIN 33721 **PHOENIX**<sup>TM</sup> **CASEGOODS + TABLES (2100 SERIES)**

Item	Model No.		Width	Depth	Height	к	R	Ship Wt	Cubic Ft	L	ist Price
SINGLE PED DESK	Left	Right									
	21-3672LP 6¾" Approa	21-3672RP ch Overhang	72	36	30	313/8	10¾	320	50.0	P\$ W\$	3624 3959
	21-3072LP 3⁄4" Approac	21-3072RP h Overhang	72	30	30	313/8	4¾	305	43.8	P\$ W\$	3539 3897
Chause a lat	21-3066LP <u>3/4</u> " Approac	21-3066RP h Overhang	66	30	30	25¾	4¾	300	38.7	P\$ W\$	3454 3836
Shown as Left	21-3060LP 3⁄4" Approac	21-3060RP h Overhang	60	30	30	193⁄8	4¾	275	35.3	P\$ W\$	3393 3751

Description

- Standard with: Rectangle Top, Stepped Front, Locking Letter Width Box/Box/File in Pedestal, Black Utility Tray Included in Box Drawer, Wire Management from Pedestal to Kneespace
- Available with Veneer (W) or HPL (P) Top, Must Specify
- <sup>3</sup>/<sub>4</sub>" Overhang on Left, Right and User Sides •
- Additional Options: Grommet Options (See Options and Locations), Kneespace Options (Sold Separately, See Unit Details)

Model #
Top Material
Finish/Color
Drawer Pull
Worksurface Grommet Location
Grommet Color
Kneespace Options

Must Specify (in this order):

Left	Right								
21-4272PL	21-4272PR	72	42-36	30	-	-	221	50.0	3231 3300
Description									

Shown as Left

P-TOP

Approach

#### Must Specify (in this order):

Model # Top Material Finish/Color Modesty Panel Base Color Worksurface Grommet Location Grommet Color Kneespace Options

•	
Available with Veneer (W) or HPL (P)	Top, Must Specify

- ٠ False Ped on Wing End ٠
- Metal 4 1/2" Cylinder Base; Must Specify: Black or Aluminum
- Not Recommended for Freestanding Applications
- Additional Options: Modesty Panel (See Below), Grommet Options (See Options and Locations), Kneespace Options (Sold Separately, See Unit Details)

## **Options: Specify & Add**

21-FMD	Optional Full Modesty Panel	\$ 352



# CASEGOODS + TABLES (2100 SERIES)

Item	Model No.		Width	Depth	Height	К	R	Ship Wt	Cubic Ft	List Price
D-TOP	Left	Right								
	21-3672DL	21-3672DR	72	36	30	-	-	221	50.0	P\$ 2710 W\$ 3042
	21-3072DL	21-3072DR	72	30	30	-	-	160	44.0	P\$ 2575 W\$ 2888
Shown as Left	Description									
Must Specify (in this order): Model #	<ul> <li>Available with Veneer (W) or HPL (P) Top, Must Specify</li> <li>False Ped on Wing End</li> <li>Metal 4 1/2 Culinder Base Must Specify Black or Aluminum</li> </ul>									

• Metal 4 1/2" Cylinder Base; Must Specify: Black or Aluminum

• Not Recommended for Freestanding Applications

 Additional Options: Modesty Panel (See Below), Grommet Options (See Options and Locations), Kneespace Options (Sold Separately, See Unit Details)

### **Options: Specify & Add**

21-FMD	Optional Full Modesty Panel	\$ 352

RETURN	WITH F	FILE/FILE
--------	--------	-----------



Top Material

Finish/Color

Leg Color

Modesty Panel

Grommet Color

Kneespace Options

Worksurface Grommet Location

## Description

21-2448LF2

21-2442LF2

Left

• Standard with: Letter Width Locking File/File Pedestal, Wire Management from Pedestal to Kneespace, Front to Back Grain Direction on Worksurface

30

30

313/8

253/8

-

-

151

133

23.1

20.4

P\$ 2608

P\$ 2562

2821

W\$

W\$ 2742

- Available with Veneer (W) or HPL (P) Top, Must Specify
- Grommet in Back Panel; Must Specify: Black (BLK), Silver (SLV) or No Back Panel Grommet (NONE)
- Profiled on All Sides Standard; See Below for Optional Flush Feature

48

42

24

24

- Flush Feature Available; Must Specify: Flush Left (FL) or Flush Right (FR)
- Flush Option Reduces Unit by 3/4"

Right

21-2448RF2

21-2442RF2

 Additional Options: Grommet Options (See Options and Locations), Kneespace Options (Sold Separately, <u>See Unit Details</u>)

## Must Specify (in this order):

Model #

Top Material

Shown as Right

- Finish/Color
- Drawer Pull
- Worksurface Grommet Location
- Back Panel Grommet
- Grommet Color
- Flush Edge
- Kneespace Options

# CASEGOODS + TABLES (2100 SERIES)

ltem	Model No.		Width	Depth	Height	к	R	Ship Wt	Cubic Ft	List Price
RETURN WITH BOX/BOX/FILE	Left	Right								
	21-2448LF1	21-2448RF1	48	24	30	31¾	-	140	23.1	P\$ 2608 W\$ 2821
	21-2442LF1	21-2442RF1	42	24	30	25¾	-	133	20.4	P\$ 2562 W\$ 2742

#### Shown as Right

Must Specify (in this order):

Model # Top Material Finish/Color Drawer Pull Worksurface Grommet Location Back Panel Grommet Grommet Color Flush Edge Kneespace Options

## Description

- Standard with: Letter Width Locking Box/Box/File Pedestal, Wire Management from Pedestal to Kneespace, Front to Back Grain Direction on Worksurface
- Available with Veneer (W) or HPL (P) Top, Must Specify
- Grommet in Back Panel; Must Specify: Black (BLK), Silver (SLV) or No Back Panel Grommet (NONE)
- Profiled on All Sides Standard; See Below for Optional Flush Feature
- Flush Feature Available; Must Specify: Flush Left (FL) or Flush Right (FR)
- Flush Option Reduces Unit by 3/4"
- Additional Options: Grommet Options (See Options and Locations), Kneespace Options (Sold Separately, See Unit Details)

MULTI-RETURN PED WITH
BOX/BOX/FILE/LATERAL



#### Shown as Right

Must Specify (in this order):

Model # Top Material Finish/Color Drawer Pull Worksurface Grommet Location Back Panel Grommet Grommet Color Flush Edge Kneespace Options

Left	Right									
21-2472LMR	21-2472RMR	72	24	30	36	-	280	33.6	P\$ W\$	3671 4065

### Description

•

- Standard with: Box/Box/File/Lateral, Front to Back Grain Direction on Worksurface
- Available with Veneer (W) or HPL (P) Top, Must Specify
- · Lateral File Provides Legal or Letter Filing Side to Side or Front to Back
- Single Lock Secures File and Lateral Drawers
- Grommet in Back Panel; Must Specify: Black (BLK), Silver (SLV) or No Back Panel Grommet (NONE)
- Profiled on All Sides Standard; See Below for Optional Flush Feature
- Flush Feature Available; Must Specify: Flush Left (FL) or Flush Right (FR)
- Flush Option Reduces Unit by 3/4"
- Additional Options: Grommet Options (See Options and Locations), Kneespace Options (Sold Separately, See Unit Details)

# CASEGOODS + TABLES (2100 SERIES)

Item	Model No.	Width	Depth	Height	к	R	Ship Wt	Cubic Ft	List Price
BRIDGE WITH FULL MODESTY	21-2448UF	48	24	30	48	-	78	5.3	P\$ 1538 W\$ 1628
	21-2442UF	42	24	30	42	-	68	4.7	P\$ 1479 W\$ 1562

Must Specify (in this order): Model # Top Material Finish/Color Worksurface Grommet Location Back Panel Grommet Grommet Color

## Description

• Standard with: Hinged Back Panel, Front to Back Grain Direction on Worksurface

- Available with Veneer (W) or HPL (P) Top, Must Specify
- Grommet in Back Panel; Must Specify: Black (BLK), Silver (SLV) or No Back Panel Grommet (NONE)
- Some Assembly Required
- Keyboard Accessories Cannot be Factory Installed but are Available for Field Installation (Sold Separately, <u>See Unit Details</u>)
- Additional Options: Grommet Options (<u>See Options and Locations</u>)

BRIDGE	WITH	HALF	MODESTY	

DESTY	21-2448UFH	48	24	115⁄32	48	-	82	5.3	P\$	1424
									W\$	1517
	21-2442UFH	42	24	115/32	42	-	62	4.7	P\$	1378
									W\$	1456

Must Specify (in this order): Model # Top Material Finish/Color

Grommet Color

Worksurface Grommet Location

## Description

• Standard with: 10" Hinged Back Panel, Front to Back Grain Direction on Worksurface

• Available with Veneer (W) or HPL (P) Top, Must Specify

- Some Assembly Required
- Keyboard Accessories Cannot be Factory Installed but are Available for Field Installation (Sold Separately, <u>See Unit Details</u>)
- Additional Options: Grommet Options (See Options and Locations)



Must Specify (in this order):

Model # Top Material Finish/Color Workgurfage Crammet Co

Worksurface Grommet Color Kneespace Options

21-4242CU	42	42	30	251/16	-	145	34.5	P\$	2387
								W\$	2562
21-3636CU	36	36	30	17	-	135	25.7	P\$	2131
								W\$	2268

## Description

- Available with Veneer (W) or HPL (P) Top, Must Specify
- Freestanding Support Unit or Connects to 24" Deep Bridge and Return Units
- Surface Grommet in Top: Must Specify: Must Specify: Black (BLK) or Silver (SLV)
- Grain Direction Runs Front to Back on Veneer Worksurfaces
- Grain Direction Runs with the Long Edge on HPL Worksurface
- Keyboard Accessories for 21-4242CU Only: 01-KB2CC and 01-KB3 (Sold Separately, See Unit Details)

Pricing Codes: P = Laminate Top W = Wood Top

## Indiana FURNITURE

## SIN 33721 **PHOENIX**<sup>TM</sup> **CASEGOODS + TABLES (2100 SERIES)**

ltem	Model No.		Width	Depth	Height	к	R	Ship Wt	Cubic Ft	List Price
CREDENZA WITH	Left Ped	Right Ped								
FILE/FILE	21-2072LC2	21-2072RC2	72	201/16	30	313/8	-	235	29.0	P\$ 2993 W\$ 3378
	21-2066LC2	21-2066RC2	66	201/16	30	25¾	-	225	26.6	P\$ 2880 W\$ 3267

## Description

- Standard with: Letter Width Locking File/File Pedestal, Left to Right Grain Direction on Worksurface
  - Available with Veneer (W) or HPL (P) Top, Must Specify
- Grommet in Back Panel; Must Specify: Black (BLK), Silver (SLV) or No Back Panel Grommet (NONE)
- Profiles on Three (3) Sides for Flush Wall Application Standard
- Flush Feature Available; Must Specify: Flush Left (FL), Flush Right (FR) or Flush Left and Right (FLR)
- Flush Option Reduces Unit by 3/4" Per Side and 11/2" for Both Flush Sides
- Additional Options: Grommet Options (See Options and Locations), Kneespace Options (Sold Separately, See Unit Details)

#### Must Specify (in this order): Model #

CREDENZA WITH BOX/BOX/FILE

Shown as Right

Shown as Right

Top Material Finish/Color Drawer Pull Worksurface Grommet Location Back Panel Grommet Grommet Color Flush Edge

Left Ped	Right Ped									
21-2072LC1	21-2072RC1	72	201/16	30	313/8	-	235	29.0	P\$	2993
									W\$	3378
21-2066LC1	21-2066RC1	66	201/16	30	253/8	-	225	26.6	P\$	2880
									W\$	3267

### Description

٠

•

- Standard with: Letter Width Locking Box/Box/File Pedestal, Left to Right Grain Direction on Worksurface
  - Available with Veneer (W) or HPL (P) Top, Must Specify
- Grommet in Back Panel; Must Specify: Black (BLK), Silver (SLV) or No Back Panel Grommet (NONE) •
- Profiles on Three (3) Sides for Flush Wall Application Standard
- Flush Feature Available; Must Specify: Flush Left (FL), Flush Right (FR) or Flush Left and Right (FLR) ٠
  - Flush Option Reduces Unit by 3/4" Per Side and 11/2" for Both Flush Sides
- Additional Options: Grommet Options (See Options and Locations), Kneespace Options (Sold Separately, See Unit Details)
- Must Specify (in this order): Model # Top Material Finish/Color Drawer Pull Worksurface Grommet Location Back Panel Grommet Grommet Color
  - Flush Edge

## URNITURE

## SIN 33721 **PHOENIX**<sup>TM</sup> **CASEGOODS + TABLES (2100 SERIES)**

Item	Model No.		Width	Depth	Height	к	R	Ship Wt	Cubic Ft	List Price
CREDENZA WITH	Left Ped	<b>Right Ped</b>								
LATERAL/LATERAL	21-2072LL	21-2072RL	72	201/16	30	313/8	-	255	29.0	P\$ 3262 W\$ 3650
	21-2066LL	21-2066RL	66	201/16	30	25¾	-	220	26.6	P\$ 3063 W\$ 3452

## Description

•

- Standard with: Two (2) Locking Lateral File Drawers, Left to Right Grain Direction on Worksurface
  - Available with Veneer (W) or HPL (P) Top, Must Specify
- Grommet in Back Panel; Must Specify: Black (BLK), Silver (SLV) or No Back Panel Grommet (NONE) •
- Profiles on Three (3) Sides for Flush Wall Application Standard
- Flush Feature Available; Must Specify: Flush Left (FL), Flush Right (FR) or Flush Left and Right (FLR)
- Flush Option Reduces Unit by 3/4" Per Side and 1 1/2" for Both Flush Sides
- Additional Options: Grommet Options (See Options and Locations), Kneespace Options (Sold Separately, See Unit Details)

## Must Specify (in this order):

Shown as Right

Model # Top Material Drawer Pull Worksurface Grommet Location Back Panel Grommet Grommet Color Flush Edge

CREDENZA WITH
BOX/BOX/FILE/LATERAL



Shown as Right

Must Specify (in this order):

Model # Top Material Finish/Color Drawer Pull Worksurface Grommet Location Back Panel Grommet Grommet Color Flush Edge

Left	Right									
21-2072LMF	21-2072RMF	72	201/16	30	12	-	255	29.0	•	3633 4019
21-2066LMF	21-2066RMF	66	201/16	30	6	-	220	26.6	P\$	3526 3915

## Description

- Standard with: Box/Box/File/Lateral, Lateral File Provides Legal or Letter Filing Side to Side or Front to Back, Left to Right Grain Direction on Worksurface
- Locking File Drawer ٠
- Available with Veneer (W) or HPL (P) Top, Must Specify
- Grommet in Back Panel; Must Specify: Black (BLK), Silver (SLV) or No Back Panel Grommet (NONE)
- Flush Feature Available; Must Specify: Flush Left (FL), Flush Right (FR) or Flush Left and Right (FLR) •
- Flush Option Reduces Unit by 3/4" Per Side and 1 1/2" for Both Flush Sides
- · Additional Options: Grommet Options (See Options and Locations), Kneespace Options (Sold Separately, See Unit Details)

# CASEGOODS + TABLES (2100 SERIES)

ltem	Model No.	Width	Depth	Height	к	R	Ship Wt	Cubic Ft	List Price
KNEESPACE CREDENZA	21-2072KC	72	201/16	30	38¾	-	300	29.0	P\$ 3763 W\$ 4147
	21-2066KC	66	201/16	30	32¾	-	285	26.6	P\$ 3637 W\$ 4023



Must Specify (in this order):

Back Panel Grommet Grommet Color Flush Edge

Worksurface Grommet Location

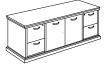
Model #

Finish/Color

Drawer Pull

Description

- Letter Width Locking File/File Pedestal
- Available with Veneer (W) or HPL (P) Top, Must Specify
- Grommet in Back Panel; Must Specify: Black (BLK), Silver (SLV) or No Back Panel Grommet (NONE)
- Profiles on Three (3) Sides for Flush Wall Application Standard
- Flush Feature Available; Must Specify: Flush Left (FL), Flush Right (FR) or Flush Left and Right (FLR)
- Flush Option Reduces Unit by <sup>3</sup>/<sub>4</sub>" Per Side and 1<sup>1</sup>/<sub>2</sub>" for Both Flush Sides
- Additional Options: Grommet Options (See Options and Locations), Kneespace Options (Sold Separately, See Unit Details)



Must Specify (in this order):

Model #

Top Material

Finish/Color

Drawer Pull Flush Edge

21-2072SC	72	201/16	30	-	-	349	29.0	•	4360 4754
21-2066SC	66	201/16	30	-	-	320	26.6	P\$ W\$	4206 4589

## Description

- Letter Width Locking File/File Pedestals
- Available with Veneer (W) or HPL (P) Top, Must Specify

• Fixed Storage Shelf Behind Doors

- Profiles on Three (3) Sides for Flush Wall Application Standard
- Flush Feature Available; Must Specify: Flush Left (FL), Flush Right (FR) or Flush Left and Right (FLR)
- Flush Option Reduces Unit by 3/4" Per Side and 11/2" for Both Flush Sides

# CASEGOODS + TABLES (2100 SERIES)

Item	Model No.	Width	Depth	Height	Ship Wt	Cubic Ft		List Price
LATERAL FILE	21-2036L4 Four (4) Drawers	36	201/16	55	260	27.5	P\$ W\$	
	21-2030L4 Four (4) Drawers	30	201/16	55	230	24.5		3864 4065
	21-2036L2 Two (2) Drawers	36	201/16	30	185	14.9	P\$ W\$	
	21-2030L2 Two (2) Drawers	30	201/16	30	175	13.1	P\$ W\$	

Description

- · Central Locking Drawers Provide Legal or Letter Filing Front to Back or Side to Side
- Available with Veneer (W) or HPL (P) Top, Must Specify
- Anti-Tilt Mechanism
- ¼" Thick Drawer Bottoms for Added Support
- Profiles on Three (3) Sides for Flush Wall Application Standard
- Flush Feature Available; Must Specify: Flush Left (FL), Flush Right (FR) or Flush on Both Sides (FLR)
- Flush Option Reduces Unit by 3/4" Per Side and 11/2" if Both Sides Are Selected to be Flush

Must Specify (in this order):

Model # Top Material

Finish/Color

Drawer Pull

Flush Edge



21-1684HU	Five (5) Doors	84	15¾	401/8	268	40.0	\$ 3801
21-1678HU	Four (4) Doors	78	15¾	401/8	258	36.7	\$ 3451
21-1672HU	Four (4) Doors	72	15¾	401/8	258	30.7	\$ 3060
21-1666HU	Four (4) Doors	66	15¾	401/8	235	28.1	\$ 3020

## Must Specify (in this order):

Model # Finish Tackboard Tackboard Fabric Tasklight Grommet Color Locking Doors Lock Core Color Flush Edge

#### Description

- Standard with: Soft-Close Hinged Doors, Vertical Grain Direction
- 23<sup>3</sup>/<sub>4</sub>" Clearance Below Doors
- Top Profiled on Three (3) Sides for Flush Wall Application Standard
- Lower, Center Grommet on Back Panel Standard; Must Specify: Black (BLK) or Silver (SLV)
- Flush Feature Available; Must Specify: Flush Left (FL), Flush Right (FR) or Flush on Both Sides (FLR)
- Flush Option Reduces Unit by <sup>3</sup>/<sub>4</sub>" Per Side and 1<sup>1</sup>/<sub>2</sub>" if Both Sides Are Selected to be Flush
- Additional Options: Locking Doors (<u>See Locking Options</u>), Factory-Installed Tackboard (<u>See Tackboards</u>), Tasklights (<u>See Tasklights</u>), Glass Marker Boards (<u>See Marker Board Sizes</u>), Three (3) Upper Wire Management Grommets (<u>See Grommet Options</u>)

# CASEGOODS + TABLES (2100 SERIES)

ltem	Model No.		Width	Depth	Height	Ship Wt	Cubic Ft	List Price
WALL MOUNT HUTCH	21-1682WD	Five (5) Doors	82	15¾	17 <sup>15</sup> ⁄32	138	15.5	\$ 3486
	21-1676WD	Four (4) Doors	76	15¾	1715/32	128	14.1	\$ 3026
	21-1670WD	Four (4) Doors	70	15¾	1715/32	118	13.1	\$ 2980
	21-1664WD	Four (4) Doors	66	15¾	1715/32	105	12.0	\$ 2887
Must Specify (in this order): Model #	21-1658WD	Four (4) Doors	58	15¾	1715/32	96	11.0	\$ 2835
Finish Locking Doors Lock Core Color	21-1652WD	Three (3) Doors	52	15¾	1715/32	87	9.9	\$ 2640
LOCK COLE COLOR	21-1646WD	Three (3) Doors	46	15¾	1715/32	77	8.9	\$ 2525
	21-1640WD	Two (2) Doors	40	15¾	1715/32	67	7.8	\$ 2401
	21-1634WD	Two (2) Doors	34	15¾	1715/32	58	6.7	\$ 2263
	21-1628WD	Two (2) Doors	28	15¾	17 <sup>15</sup> ⁄32	48	5.6	\$ 2098

### Description

- Standard with: Soft-Close Hinged Doors, Vertical Grain Direction
- Top Profiled on Front Standard for Flush Side and Wall Applications
- Mounts to Wall with Mounting Bracket Included
- · Indiana Furniture Will Not Be Liable for Wall Mounted Hutches That Are Not Properly Installed

36

30

Additional Options: Locking Doors (See Locking Options), Tackboards (See Tackboards), Tasklights (See Tasklights), Glass Marker Boards (See Marker Board Sizes)

15 3⁄4

15 3/4

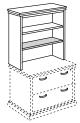
401/8

401/8

125

98

## SURFACE MOUNT BOOKCASE



## Description

21-1636TU

21-1630TU

- 1" Thick Shelves; One (1) Adjustable and One (1) Fixed Shaded
- 12" Clearance Below Fixed Shelf
- For Surface Mount Use on Two (2) Drawer Lateral File or Credenza Against a Wall
- Top Profiled on Three (3) Sides for Flush Wall Application Standard
- Flush Feature Available; Must Specify: Flush Left (FL), Flush Right (FR) or Flush on Both Sides (FLR)
- Flush Option Reduces Unit by 3/4" Per Side and 1 1/2" if Both Sides Are Selected to be Flush

<u>Must Specify (in this order):</u> Model # Finish Flush Edge 15.8

15.8

\$ 1798

\$ 1619

# FURNITURE

DOUBLE WARDROBE/STO

Must Specify (in this order):

Model # Finish

Locking Doors Flush Edge

Pull

## SIN 33721 **PHOENIX**<sup>TM</sup> **CASEGOODS + TABLES (2100 SERIES)**

ltem	Model No.	Width	Depth	Height	Ship Wt	Cubic Ft		List Price
BOOKCASE	21-3672BC Three (3) Adjustable and One (1) Fixed Shelf	36	15¾	707⁄8	205	36.5	W\$	2759
	21-3648BC Two (2) Adjustable Shelves, No Fixed Shelf	36	15¾	483/32	104	19.9	P\$ W\$	2071 2176
	21-3630BC One (1) Adjustable Shelf, No Fixed Shelf	36	15¾	30	85	11.1	P\$ W\$	1862 1970
	21-3072BC Three (3) Adjustable and One (1) Fixed Shelf	30	15¾	701/8	190	30.0	W\$	2237
Must Specify (in this order): Model #	21-3048BC Two (2) Adjustable Shelves, No Fixed Shelf	30	15¾	483/32	94	19.9	P\$ W\$	1679 1764
Top Material (48"H & 30"H Only) Edge Profile (48"H & 30"H Only) Finish/Color Flush Edge	21-3030BC One (1) Adjustable Shelf, No Fixed Shelf	30	15¾	30	85	11.1	P\$ W\$	1508 1597

Description

• Fixed Shelf Shaded

- 48"H and 30"H Available with Veneer (W) or HPL (P) Top, Must Specify Material and Edge Profile
- Profiled on Three (3) Sides for Flush Wall Application Standard
- Flush Feature Available; Must Specify: Flush Left (FL), Flush Right (FR) or Flush on Both Sides (FLR)
- Flush Option Reduces Unit by 3/4" Per Side and 1 1/2" if Both Sides Are Selected to be Flush

TORAGE	21-3672WC	36	201/16	701/8	290	42.0	\$ 4139
	21-3072WC	30	201/16	701/8	240	35.7	\$ 4030

Description

- Fixed Top Shelf Behind Each Door
- Three (3) Adjustable Shelves on Left Side; Coat Rod Under Fixed Shelf on Right Side
- Profiled on Three (3) Sides for Flush Wall Applications Standard
- Flush Feature Available; Must Specify: Flush Left (FL), Flush Right (FR) or Flush on Both Sides (FLR)
- Flush Option Reduces Unit by 3/4" Per Side and 1 1/2" if Both Sides Are Selected to be Flush
- Optional Locking Doors (See Locking Options), Lock Core will Coordinate with Pull Color

WARDROBE/STORAGE CABINET	Left	Right						
	21-1872WL	21-1872WR	18	201/16	707⁄8	152	19.2	\$ 2981

## Description

- Coat Rod Under Top Fixed Shelf
- Three (3) Adjustable Shelves; Adjustable Shelves can be Removed for Wardrobe Application
- Profiles on Three (3) Sides for Flush Wall Application Standard
- Pull Installed Vertically; Capsule Pull will be Substituted for Elite, Buckle, and Flair Pulls
- Flush Feature Available; Must Specify: Flush Left (FL), Flush Right (FR) or Flush on Both Sides (FLR)
- Flush Option Reduces Unit by <sup>3</sup>/<sub>4</sub>" Per Side and 1 <sup>1</sup>/<sub>2</sub>" if Both Sides Are Selected to be Flush
- · Optional Locking Doors (See Locking Options), Lock Core will Coordinate with Pull Color



P = Laminate Top

W = Wood Top

Shown as Right

## Indiana FURNITURE

## SIN 33721 PHOENIX<sup>TM</sup> TABLES (2100 SERIES)

Phoenix

ltem	Model No.	Width	Depth	Height	Ship Wt	Cubic Ft		List Price			
END TABLE	21-1824ET	18	24	22	25	2.0	P\$ W\$	928 980			
		<ul> <li>Description</li> <li>Available with Veneer (W) or HPL (P) Top, Must Specify</li> <li>Apron Rails and Panel Legs Feature Multi-Step, Hand-Finished Catalyzed Finish</li> </ul>									

• Some Assembly Required

Must Specify (in this order):	
Model #	
Top Material	
Finish/Color	

. Finish/Color Leg Option

MAGAZINE TABLE	21-1847MT	47	18	16	42	3.4	P\$ W\$	1210 1322
Must Specify (in this order):	Description <ul> <li>Available with Veneer (W) o</li> <li>Apron Rails and Panel Legs I</li> <li>Some Assembly Required</li> <li>Optional 30" Leg; See Below</li> </ul>	Feature Multi-Step, H		hed Cataly	/zed Finisł	ı		
Model # Top Material Finish/Color Leg Option	Options: Specify & Add 30H-2SQ Optional 30"H Legs	;			20	0.9		\$ 22

# TABLES (2100 SERIES)

Item	Model No.		Width	Depth	Height	Ship Wt	Cubic Ft		List Price
ROUND TABLE TOP	21-4848CT	Accommodates Five (5) Chairs	48	48	30	60	5.7	P\$	1587
								W\$	2048
	21-4242CT	Accommodates Four (4) Chairs	42	42	30	40	4.4	P\$	1471
								W\$	1891
( ) ) *********	21-3636CT	Accommodates Three (3) to	36	36	30	35	3.4	P\$	1363
21-4242CT shown with 01-2430DPA		Four (4) Chairs						W\$	1735

21-4242CT shown with 01-2430DBA (Disc Base) BASES SOLD SEPARATELY

<u>Must Specify (in this order):</u> Model # Top Material Finish/Color Edge Profile

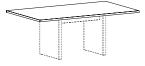
### Description

• Available with Premium/Standard Veneer (PV/W) or HPL (P) Top, Must Specify

Single Base Required; Ordered Separately, See Details

• Power Options not Available

### RECTANGULAR TOP



21-3672RT shown with 88-2034RPB (Rectangle Panel Base) BASES SOLD SEPARATELY

144" or 12' - 2 Piece Tops							
21-48144RT	144	48	13⁄16	275	12.3	P\$	4423
						W\$	4724
120" or 10' - 2 Piece Tops						i	
21-48120RT	120	48	13⁄16	225	10.3	P\$	4043
						W\$	4270
96" or 8' - 1 Piece Top							
21-4896RT	96	48	13⁄16	180	9.4	P\$	2564
						W\$	2805
72" or 6' - 1 Piece Top							
21-3672RT	72	36	13⁄16	100	6.2	P\$	1679
						W\$	1778

## Description

- Grain Runs the Width of the Table
- Available with Veneer (PV/W) or HPL (P) Top; Must Specify
- Heavy-Duty Ganging Mechanisms Connect Two (2) Piece Tops
- See Bases/Legs and Number Required For Each Top Size, See Multiple Base Options; Must Order Separately
- Optional Grommets and Power/Data Units; <u>See Location Options</u>, <u>See Power Units Available</u>

# TABLES (2100 SERIES)

Item	Model No.	Width	Depth	Height	Ship Wt	Cubic Ft		List Price
BOAT TOP	144" or 12' - 2 Piece Tops							
	21-48144BT	144	48	13/16	275	12.3	P\$	5141
							W\$	5533
	120" or 10' - 2 Piece Tops							
	21-48120BT	120	48	13/16	225	10.3	P\$	4680
							W\$	4986
21-3672BT shown with 88-2034RPB (Rectangle Panel Base)	96" or 8' - 1 Piece Top							
BASES SOLD SEPARATELY	21_4906PT	06	10	13/ -	100	0.4	D¢	7777

						•••φ	1000
96" or 8' - 1 Piece Top							
21-4896BT	96	48	13/16	180	9.4	P\$	3737
						W\$	4041
72" or 6' - 1 Piece Top							
21-3672BT	72	36	13/16	100	6.2	P\$	2279
						W\$	2357

## Description

- Grain Runs the Width of the Table
- Available with Veneer (PV/W) or HPL (P) Top; Must Specify
- Heavy-Duty Ganging Mechanisms Connect Two (2) Piece Tops
- See Bases/Legs and Number Required For Each Top Size, See Below for Multiple Base Options; Must Order Separately
- Optional Grommets and Power/Data Units; See Location Options, See Power Units Available

RECTANGLE PANEL BASES WITH	
TROUGH	



<u>Must Specify (in this order):</u> Model # Material Finish / Color

For Use With 48" x 14	4" Surfaces						
Laminate	24	106	28¾	116	13.8	Т\$	3000
Veneer						W\$	3059
or Use With 48" x 120	" Surfaces						
Laminate	24	82	28¾	90	6.9	Т\$	2150
Veneer						W\$	2201
or Use With 48" x 96"	Surfaces						
Laminate	24	58	28¾	84	6.9	Т\$	1880
Veneer						W\$	1954
or Use With 36" x 72	' Surfaces						
Laminate	20	34	28¾	66	6.7	Т\$	1575
Veneer						W\$	1742
	Laminate Veneer or Use With 48" x 120 Laminate Veneer or Use With 48" x 96" Laminate Veneer For Use With 36" x 72" Laminate	Veneer or Use With 48" x 120" Surfaces Laminate 24 Veneer or Use With 48" x 96" Surfaces Laminate 24 Veneer Cor Use With 36" x 72" Surfaces Laminate 20	Laminate24106VeneerVeneeror Use With 48" x 120" Surfaces24Laminate2482VeneerVeneeror Use With 48" x 96" Surfaces24Laminate2458VeneerVeneerFor Use With 36" x 72" Surfaces20	Laminate         24         106         28¾           Veneer         Veneer         Veneer         Veneer           Laminate         24         82         28¾           Veneer         Veneer         Veneer         Veneer           or Use With 48" x 96" Surfaces         Veneer         Veneer         Veneer           Cor Use With 48" x 96" Surfaces         Veneer         Veneer         Veneer           Eor Use With 36" x 72" Surfaces         Z8¾         Z8¾	Laminate       24       106       28¾       116         Veneer       Veneer       116       116         or Use With 48" x 120" Surfaces       Laminate       24       82       28¾       90         Veneer       Veneer       Veneer       116       116         or Use With 48" x 96" Surfaces       Veneer       116       116         Laminate       24       58       28¾       84         Veneer       Veneer       116       116         For Use With 36" x 72" Surfaces       116       116       116         Laminate       20       34       28¾       66	Laminate       24       106       28¾       116       13.8         Veneer       or Use With 48" x 120" Surfaces             Laminate       24       82       28¾       90       6.9         Veneer       Veneer              or Use With 48" x 96" Surfaces	Laminate       24       106       28¾       116       13.8       T\$         Veneer       W\$       W\$       W\$       W\$         or Use With 48" x 120" Surfaces       U <th< td=""></th<>

### Description

- 2" Panel Bases with Trough, Stretcher Rails, and L-Bracket Hardware Included
- Available with TFL (T) or Veneer (W)
- Vertical Grain Direction on Bases
- · Bases Require Some Assembly; Attachment Hardware Included
- Tops Sold Separately

# TABLE BASES (2100 SERIES)

Item	Model No.		Width	Depth	Height	Ship Wt	Cubic Ft	I	List Price
6" RECTANGLE BASES WITH	Three (3) 6" Rectangle Bases - For Use With 48" x 144" Surfaces								
TROUGH AND REMOVABLE PANEL	88-2410606RB	Laminate	24	106	28¾	106	19.6	Т\$	4720
		Veneer						W\$	6457
	Two (2) 6" Rectangle B	ases - For Use With 4	8" x 120" Su	rfaces					
	88-248206RB	Laminate	24	82	28¾	99	12.9	Т\$	3219
		Veneer						W\$	4449
	Two (2) 6" Rectangle E	ases - For Use With 4	8" x 96" Sur	faces					
	88-245806RB	Laminate	24	58	28¾	93	12.9	Т\$	3023
Must Specify (in this order):		Veneer						W\$	4128
Model # Material	Two (2) 6" Rectangle B	ases - For Use With 3	6" x 72" Sur	faces					
Finish / Color	88-203406RB	Laminate	20	34	28¾	76	12.9	Т\$	2777
		Veneer						W\$	3820



- 6" Rectangle Bases with Trough and Stretcher Rails
- Available with TFL (T) or Veneer (W)
- 5/16" Metal Accent Available in Four (4) Colors: Aluminum, Black, Gold, and Platinum; Must Specify Color
- Vertical Grain Direction on Bases
- Bases Include Interior Removable Panel for Wire Management Access. Removable Panel is 15% "W for 24" Bases and 11% "W for 20" Bases
- Removable Panels Attached with Z Brackets
- Bases Require Some Assembly; Attachment Hardware Included
- Tops Sold Separately

## 10" RECTANGLE BASES WITH TROUGH AND REMOVABLE PANEL



<u>Must Specify (in this order):</u> Model # Material Finish / Color



Three (3) 10" Rectang	e Bases - For Use With	48" x 144"	Surfaces					
88-2410610RB	Laminate	24	106	28¾	141	18.2	Т\$	4841
	Veneer						W\$	6551
Two (2) 10" Rectangle	Bases - For Use With 4	8" x 120" Si	urfaces					
88-248210RB	Laminate	24	82	28¾	96	12.0	Т\$	3300
	Veneer						W\$	4512
Two (2) 10" Rectangle	Bases - For Use With 4	8" x 96" Su	rfaces					
88-245810RB	Laminate	24	58	28¾	89	12.0	T\$	3104
	Veneer						W\$	4190
Two (2) 10" Rectangle	Bases - For Use With	36" x 72" Su	rfaces					
88-203410RB	Laminate	20	34	28¾	72	10.0	Т\$	2857
	Veneer						W\$	3882

## Description

- 6" Rectangle Bases with Trough and Stretcher Rails
- Available with TFL (T) or Veneer (W)
- 5%" Metal Accent Available in Four (4) Colors: Aluminum, Black, Gold, and Platinum; Must Specify Color
- Vertical Grain Direction on Bases
- Bases Include Interior Removable Panel for Wire Management Access. Removable Panel is 15%"W for 24" Bases and 11%"W for 20" Bases
- Removable Panels Attached with Z Brackets
- Bases Require Some Assembly; Attachment Hardware Included
- Tops Sold Separately

Pricing Codes: P = Laminate Top W = Wood Top

## Indiana FURNITURE

Must Specify (in this order):

Model #

Material Finish / Color

## SIN 33721 **PHOENIX**<sup>TM</sup> **TABLE BASES (2100 SERIES)**

Item	Model No.		Width	Depth	Height	Ship Wt	Cubic Ft		List Price
6" + 10" COMBO RECTANGLE	Three (3) Bases Total: T	wo (2) 6" and One (1)	10" Rectang	le Bases -	For Use Wi	th 60" / 54'	' / 48" x 144"	' Surfaces	
BASES WITH TROUGH AND REMOVABLE PANEL	88-24106C610RB	Laminate	24	106	28¾	141	18.2	Т\$	4760
		Veneer						W\$	6488

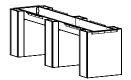
## Description

- 6" + 10" Rectangle Bases with Trough and Stretcher Rails; 6" Bases on Exterior and 10" Bases on Interior
- . Available with TFL (T) or Veneer (W)
- Vertical Grain Direction on Bases .
- Bases Include Interior Removable Panel for Wire Management. Removable Panel is 15%"W and Attaches • with Z Brackets.
- . Bases Require Some Assembly; Attachment Hardware Included

Three (3) 6" Rectangle Bases - For Use With 48" x 144" Surfaces

Tops Sold Separately

**6" RECTANGLE ACCENT** BASES WITH TROUGH AND **REMOVABLE PANEL** 



88-2410606RAB	Laminate	24	106	28¾	106	19.6	Т\$	5394
	Veneer						W\$	7174
Two (2) 6" Rectangle Ba	ases - For Use With 4	8" x 120" Si	urfaces					
88-248206RAB	Laminate	24	82	28¾	99	12.9	Т\$	4745
	Veneer						W\$	6436
Two (2) 6" Rectangle Ba	ases - For Use With 4	8" x 96" Su	rfaces					
88-245806RAB	Laminate	24	58	28¾	93	12.9	Т\$	3480
	Veneer						W\$	4610
Two (2) 6" Rectangle Ba	ases - For Use With 3	36" x 72" Su	irfaces					
88-203406RAB	Laminate	20	34	28¾	76	12.9	Т\$	3232
	Veneer						W\$	4302

Must Specify (in this order): Model # Base Finish/Color Metal Accent Color Accent Panel Finish/Color



## Description

- 6" Rectangle Bases with Trough and Stretcher Rails
- Available with TFL (T) or Veneer (W)
- 5%" Metal Accent Available in Four (4) Colors: Aluminum, Black, Gold, and Platinum; Must Specify Color

• Vertical Grain Direction on Bases

- Bases Include Interior Removable Panel for Wire Management Access. Removable Panel is 15%"W for 24" Bases and 11%"W for 20" Bases
- Removable Panels Attached with Z Brackets
- Bases Require Some Assembly; Attachment Hardware Included
- Tops Sold Separately ٠

# TABLE BASES (2100 SERIES)

Item	Model No.		Width	Depth	Height	Ship Wt	Cubic Ft		List Price		
10" RECTANGLE ACCENT	Three (3) 10" Rectangle	Three (3) 10" Rectangle Bases - For Use With 48" x 144" Surfaces									
BASES WITH TROUGH AND REMOVABLE PANEL	88-2410610RAB	Laminate	24	106	28¾	141	18.2	Т\$	5462		
		Veneer						W\$	7258		
	Two (2) 10" Rectangle E	Bases - For Use With 4	48" x 120" Si	urfaces							
	88-248210RAB	Laminate	24	82	28¾	96	12.0	Т\$	3717		
		Veneer						W\$	4986		
	Two (2) 10" Rectangle Bases - For Use With 48" x 96" Surfaces										
-	88-245810RAB	Laminate	24	58	28¾	89	12.0	T\$	3521		
lust Specify (in this order):		Veneer						W\$	4664		
Model # Base Einish/Color	Two (2) 10" Rectangle E	Bases - For Use With	36" x 72" Su	rfaces							
Base Finish/Color Metal Accent Color Accent Panel Finish/Color	88-203410RAB	Laminate	20	34	28¾	72	10.0	Т\$	3209		
		Veneer						W\$	4276		

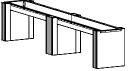
## Description

- 10" Rectangle Bases with Trough and Stretcher Rails
- Available with TFL (T) or Veneer (W)
- 5/6" Metal Accent Available in Four (4) Colors: Aluminum, Black, Gold, and Platinum; Must Specify Color

• Vertical Grain Direction on Bases

- Bases Include Interior Removable Panel for Wire Management Access. Removable Panel is 15% "W for 24" Bases and 11% "W for 20" Bases
- Removable Panels Attached with Z Brackets
- Bases Require Some Assembly; Attachment Hardware Included
- Tops Sold Separately

6" + 10" COMBO RECTANGLE	Three (3) Bases Total: Two (2) 6" and One (1) 10" Rectangle Bases - For Use With 60" / 54" / 48" x 144" Surfaces										
ACCENT BASES WITH TROUGH AND REMOVABLE PANEL	88-24106C610RAB	Laminate	24	106	28¾	141	18.2	Т\$	5420		
		Veneer						W\$	7205		



<u>Must Specify (in this order):</u> Model # Base Finish/Color Metal Accent Color Accent Panel Finish/Color



### Description

- 6" + 10" Rectangle Accent Bases with Trough and Stretcher Rails; 6" Bases on Exterior and 10" Bases on Interior
- Available with TFL (T) or Veneer (W)
- 5/6" Metal Accent Available in Four (4) Colors: Aluminum, Black, Gold, and Platinum; Must Specify Color

• Vertical Grain Direction on Bases

- Bases Include Interior Removable Panel for Wire Management. Removable Panel is 15%"W and Attaches with Z Brackets
- · Bases Require Some Assembly; Attachment Hardware Included
- Tops Sold Separately

Pricing Codes: P = Laminate Top W = Wood Top

# TABLE BASES (2100 SERIES)

Item	Model No.		Width	Depth	Height	Ship Wt	Cubic Ft	List Price
DISC BASE	For 48" Round Tops							
	01-3230DBB	Black	30	30	27¾	42	4.1	\$ 1842
	01-3230DBA	Aluminum	30	30	27¾	42	4.1	
	For 36" and 42" Rou	nd Tops						
$\langle \cup \rangle$	01-2430DBB	Black	24	24	27¾	32	3.2	\$ 1535
	01-2430DBA	Aluminum	24	24	27¾	32	3.2	

## Description

• 4" Diameter 14 Gauge Steel Column

• 12"x12" Mounting Plate at Top of Column

• 1/4" Thick Disc Plate with 5 Levelers

Some Assembly Required

Table Widths	Round+Square	72"	96"
Number of Bases Required	1	2	2

## METAL X-BASE



For Use With Round Tops: 42' Top Surfaces: 48								
08-2642LXBB	For 42"H Tables	Black	351/5	35⁴∕₅	40	33	20.0	\$ 1322
08-2642LXBA		Aluminum						
08-2636LXBB	For 36"H Tables	Black	351/5	35⁴∕₅	34	30	17.2	\$ 1275
08-2636LXBA		Aluminum						
08-2630LXBB	For 30"H Tables	Black	351⁄5	35⅓	28	27	14.5	\$ 1219
08-2630LXBA		Aluminum						
For Use With Round: 36" Top Surfaces: 36	;"x72"							
08-2042SXBB	For 42"H Tables	Black	29	29	40	27	15.9	\$ 1235
08-2042SXBA		Aluminum						
08-2036SXBB	For 36"H Tables	Black	29	29	34	24	13.7	\$ 1185
08-2036SXBA		Aluminum						
08-2030SXBB	For 30"H Tables	Black	29	29	28	21	11.6	\$ 1139
08-2030SXBA		Aluminum						
Description								

Description

• See Number of Bases Required Per Top Width Below

• Power Units Available On Center When Using Two or More Metal X-Bases

Ships Assembled

Table Widths	Round	72"	96"
Number of Bases Required	1	2	2

# TABLE BASES (2100 SERIES)

ltem	Model No.		Width	Depth	Height	Ship Wt	Cubic Ft	List Price
HEIGHT ADJUSTABLE	Maximum Round 42"							
PNEUMATIC X-BASE	01-3232HAXBB	Black	32	32	26-45¾	1	0.2	\$ 1721
	01-3232HAXBA	Aluminum	32	32	26-45¾	1	0.2	
	Maximum Round 36"							
	01-2626HAXBB	Black	22	22	26-45¾	1	0.2	\$ 1687
	01-2626HAXBA	Aluminum	22	22	26-45¾	1	0.2	

## Description

- Pre-Drilled Boring Pattern May Not Match Underside of Table Top
- Steel Mounting Plate: 8"x 8"x 1/4"
- Eight (8) Bolts Included for Assembly
- Some Assembly Required

#### TUBULAR X-BASE



For Use With Round Tops: 48" Top Surfaces: 48"x96"							
01-3830TXB	Black	38	38	27¾	40	4.2	\$ 699
01-3830TXA	Aluminum						
For Use With Round Tops: 36", 42" Top Surfaces: 36"x72"							
01-3230TXB	Black	32	32	27¾	32	3.2	\$ 633
01-3230TXA	Aluminum						

## Description

- 3" Diameter Column
- See Number of Bases Required Per Top Width Below
- Power Units Available On Center When Using Two or More Tubular X-Bases
- Some Assembly Required

Table Widths	Round	72"	96"
Number of Bases Required	1	2	2

## CYLINDER BASE



Model #

Finish Grommet Options

#### For Tables 42"D to 48"D 01-2020CB 20 20 281/2 136 10.9 W\$ 1553 For Tables 36"D 01-1616CB 16 16 281/2 101 7.2 W\$ 1419

## Description

- Veneer Base Features Multi-Step, Hand-Finished Catalyzed Finish
- Weighted for Stability
- Two (2) Wire Management Black Grommets Standard at Top Edge; 8" Opening Standard at Bottom

## Additional Grommet Options: Specify & Add

GCB1S	Only One (1) Grommet At Top Edge	\$ N/C
NOGC	No Grommets At Top Edge	\$ N/C

## Pricing Codes: P = Laminate Top

Must Specify (in this order):

W = Wood Top

# TABLE BASES (2100 SERIES)

Item	Model No.	Width	Depth	Height	Ship Wt	Cubic Ft	Lis	st Price
QUEEN ANNE BASE	01-0606QB	24	24	28¾	136	11.1	W\$	1406
	<ul> <li>Description</li> <li>Classic Design Detail on Column</li> <li>Base Features Multi-Step, Hand-Fir</li> <li>Four (4) Legs with Adjustable Glide</li> </ul>	-	ed Finish					
<u>Must Specify (in this order):</u> Model # Finish								

## SQUARE BASE



21-2020SB	20	20	28¼	57	8.4	W\$	1183	
For Use with 48" or 42" Tops								
21-1616SB	16	16	28¼	41	6.0	W\$	1100	
For Use with 36" Top								

<u>Must Specify (in this order):</u> Model # Finish Grommet Options Description

```
• Veneer Base
```

 Two (2) Wire Management Black Grommets Standard at Top and 8" Wire Management Opening in Bottom



## Options: Specify & Add

OGC	No Grommet at Top Edge
-----	------------------------

See Phoenix Intro Section for Ordering Options

\$

N/C

## จทล URNITURE F

## SIN 33721 **PHOENIX**<sup>TM</sup> **GLASS MARKER BOARDS**

\$ 3988

\$ 3369

\$ 2904

\$ 2441

ltem	Model No.	Width	Depth	Height	Ship Wt	Cubic Ft	Lis	st Price
MAGNETIC GLASS MARKER BOARD	GMB-4048W	48	1⁄2	401/8	67	11.0	\$ 3	3128
FOR USE WITH 30"H DESKS, CREDENZA AND WALL MOUNT	GMB-4042W	42	1/2	401/8	58	9.9	\$ 2	2644
HUTCHES OR SHELVING	GMB-4036W	36	1/2	40%	50	8.8	\$ 2	2285
	GMB-4030W	30	1/2	401/8	42	7.7	\$ 1	1924

## Description

- Available in Black (BLMKR) or White (WHMKR), Must Specify
- Mounting Brackets Included
- For Use over 30"H Desks and Credenzas with Wall Mount Hutches or Shelving
- For Rare Earth Magnets, Marker and Eraser Sets; See Set Options

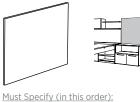
Must Specify (in this order): Model # Color



Rare Earth Magnet, Marker and Eraser sets available, See Set Options

#### MAGNETIC GLASS MARKER BOARD

#### FOR USE WITH 30"H DESKS, CREDENZA AND TALL WALL MOUNT HUTCHES OR SHELVING



- Available in Black (BLMKR) or White (WHMKR), Must Specify
- Mounting Brackets Included

• For Use Next to Tall Surface or Wall Mount Hutches

• For Rare Earth Magnets, Marker and Eraser Sets; See Set Options

	$\bigcirc$	
uuu	$\sim$	$\Box \Box$

Model #

Color

Rare Earth Magnet, Marker and Eraser sets available, See Set Options


MAGNETIC GLASS MARKER BOARD	GMB-8236W	36	1⁄2	821/8	102	15.8	\$ 4453
FOR USE FROM FLOOR TO TOP OF UNIT	GMB-7036W	36	1/2	701/8	87	13.8	\$ 3834
	GMB-5136W	36	1⁄2	51%	63	10.6	\$ 2802
	GMB-8230W	30	1/2	821/8	85	13.8	\$ 3730
	GMB-7030W	30	1/2	70%	72	12.1	\$ 3215
	GMB-5130W	30	1⁄2	515%	53	9.3	\$ 2354

Must Specify (in this order): Model # Color

Description

- Available in Black (BLMKR) or White (WHMKR), Must Specify
- Marker Boards Are One (1) Piece with No Seams
- Mounting Brackets Included
- 000  $\Pi\Pi$
- For Use From Floor to Top of Unit
- For Rare Earth Magnets, Marker and Eraser Sets; See Set Options

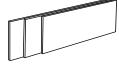
Rare Earth Magnet, Marker and Eraser sets available, See Set Options



Description

## SURFACE MOUNT TACKBOARDS

## 20%" H



Must Specify (in this order): Model #

Tackboard Fabric Vendor, Pattern, and Color

## **PHOENIX**<sup>TM</sup> TACKBOARDS + TASKLIGHTS Grades

SIN 33721

		orades									
Model #	Size	COM ydg		COM, 2 or 3	4	5	6	7	8	9	10
TB-2184H	84"	2.50	\$	639	987	1149	1314	1549	1794	2079	2409
TB-2178H	78"	2.50	\$	628	976	1138	1303	1538	1783	2068	2398
ТВ-2172Н	72"	2.25	\$	566	879	1025	1174	1385	1606	1862	2159
TB-2166H	66"	2.00	\$	533	811	941	1073	1261	1457	1685	1949

## Description

Coordinates with Surface Mount Hutches

Factory Installed

<b>21</b> %"	н	

WALL MOUNT TACKBOARDS

Must Specify (in this order):	
Model #	
Tackboard Fabric Vendor, Patte	eri
and Color	

						Grade	s			
Model #	Size	COM ydg	COM, 2 or 3	4	5	6	7	8	9	10
TB-2182W	82"	2.50	\$ 711	1059	1221	1386	1621	1866	2151	2481
TB-2176W	76"	2.50	\$ 698	1046	1208	1373	1608	1853	2138	2468
TB-2170W	70"	2.25	\$ 642	955	1101	1250	1461	1682	1938	2235
TB-2164W	64"	2.00	\$ 609	887	1017	1149	1337	1533	1761	2025
TB-2158W	58"	2.00	\$ 566	844	974	1106	1294	1490	1718	1982
TB-2152W	52"	1.75	\$ 539	782	896	1012	1176	1348	1547	1778
TB-2146W	46"	1.50	\$ 492	701	798	897	1038	1185	1356	1554
TB-2140W	40"	1.25	\$ 446	620	701	784	901	1024	1166	1331
TB-2134W	34"	1.25	\$ 434	608	689	772	889	1012	1154	1319
TB-2128W	28"	1.00	\$ 394	533	598	664	758	856	970	1102

## Description

Coordinates with Wall Mount Hutches

Field Installed

Width	Depth	Height	Ship Wt	Cubic Ft	List P
471/2	7⁄8	15⁄8	-	-	\$ 445
22½	7⁄8	15⁄/8	-	-	\$ 368
					47½ % 15%

## Description

• Includes the Power Supply and Three Upper Wire Management Grommets

• Rocker Style On/Off Switch with a 10' Power Cord

• Grommet Color will Match Lower Grommet Color

# POWER/DATA/ACCESSORIES

ltem	Model No.		Width	Depth	Height	Ship Wt	Cubic Ft	List Price
LED TASKLIGHT	01-188LED58	96-LED, 33.7 Watts	573⁄8	2	3⁄4	-	-	\$ 1648
S.	01-94LED31	48-LED, 17.6 Watts	301/8	2	3/4	-	-	\$ 1195
	01-47LED17	24-LED, 9.1 Watts	163⁄8	2	3⁄4	-	-	\$ 690
	Description							

• Includes the Power Supply and Three Upper Wire Management Grommets

• 12' Power Cord

- Grommet Color will Match Lower Grommet Color
- Optional Occupancy Sensor Shuts Off After 30 Minutes of Inactivity and Turns On Immediately When Reentering the Detection Area

## **Options: Specify & Add**

· · ·		
01-OSRP	Occupancy Sensor	\$ 366

CENTER DRAWER	21-1622CD		22	16¾	23⁄4	7	1.4	\$ 495
	Description							
	<ul><li>Drawer F</li><li>Built in P</li></ul>	Features Multi-Step, Hand-Finishe Yen Tray	ed Catalyz	ed Finish				
	Options: Spe	cify & Add						
<u>Must Specify (in this order):</u> Model # Finish Factory Installation	CD16	Factory Installed 01-1622CD	)					\$ 208
	01-KB2CC		25	10½	41/2	16	1.4	\$ 832
	01-KB2CC Description		25	10½	4½	16	1.4	\$ 832
	<ul> <li>Description</li> <li>Standard Height Ac</li> <li>Keyboard</li> </ul>	With: +/- 15° Tilt Adjustment , 3 Jjustment, 25" Cut Corner Platfor and Mouse on same level; Single	60° Rotat m	ion, Indep	endent Til	t Adjustm	nent, 7" Lift a	
	Description <ul> <li>Standard</li> <li>Height Ac</li> <li>Keyboard</li> <li>Works with</li> </ul>	With: +/- 15° Tilt Adjustment , 3 Ijustment, 25" Cut Corner Platfor and Mouse on same level; Single th 17"+ Diagonal Work Surface	60° Rotat m	ion, Indep	endent Til	t Adjustm	nent, 7" Lift a	832
	Description <ul> <li>Standard</li> <li>Height Ac</li> <li>Keyboard</li> <li>Works with</li> <li>Cannot Be</li> <li>Not Availa</li> </ul>	With: +/- 15° Tilt Adjustment, 3 djustment, 25" Cut Corner Platfor and Mouse on same level; Single th 17"+ Diagonal Work Surface e Used on 20" or 21" Deep Unit able with Optional Center Gromm	60° Rotat m Palm Re	ion, Indep	endent Til	t Adjustm	nent, 7" Lift a	
	Description Standard Height Ac Keyboard Works wit Cannot Be Not Availa Track Mea	With: +/- 15° Tilt Adjustment, 3 djustment, 25" Cut Corner Platfor and Mouse on same level; Single th 17"+ Diagonal Work Surface e Used on 20" or 21" Deep Unit able with Optional Center Gromn asures 21"	60° Rotat m Palm Re	ion, Indep	endent Til	t Adjustm	nent, 7" Lift a	
ARTICULATING KEYBOARD CORNER PLATFORM	Description <ul> <li>Standard</li> <li>Height Ac</li> <li>Keyboard</li> <li>Works with</li> <li>Cannot Be</li> <li>Not Availa</li> </ul>	With: +/- 15° Tilt Adjustment, 3 djustment, 25" Cut Corner Platfor and Mouse on same level; Single th 17"+ Diagonal Work Surface e Used on 20" or 21" Deep Unit able with Optional Center Gromn asures 21"	60° Rotat m Palm Re	ion, Indep	endent Til	t Adjustm	nent, 7" Lift a	

Pricing Codes: P = Laminate Top W = Wood Top

# POWER/DATA/ACCESSORIES

Item	Model No.	Width	Depth	Height	Ship Wt	Cubic Ft	L	ist Price
KEYBOARD MECHANISM WITH KEYBOARD CLAMP	01-KB3	26½	14	4.5	16	1.4	\$	914
/>	Description							
	<ul> <li>Standard With: 18.75" Platform with Sw Lift and Lock Height Adjustment, Indep</li> <li>Left or Right Handed Mouse Platform</li> <li>Cannot Be Used on 20" or 21" Deep Un</li> <li>Not Available with Optional Center Gro</li> <li>Track Measures 21"</li> </ul> Options: Specify & Add	endent Tilt <i>i</i> it			-			JII, 7

DOCK 950 0.2 01-DOCK950W White 33/10 33/10 1 \$ 265 -WIRELESS CHARGER 01-DOCK950B Black Description • For Use with Wireless Charging Enabled Devices • 5 Watts Maximum Output with a Direct Current of 5V 2A and 10 Watts Maximum with Quick Charge 2.0 OPEN MARKET ONLY · LED will Confirm Pairing with Device and Begin Wireless Charging

- WIRELESS AND USB CHARGER
   01-DOCK150W
   White
   3
   3
   34"
   1
   0.2
   \$ 405

   OI-DOCK150B
   Black

   Description

   Sea May with Wireless Charging Eachlad Devices and USD Charging Devices
- OPEN MARKET ONLY
- For Use with Wireless Charging Enabled Devices and USB Charging Devices
- 5 Watt Maximum Output with a Direct Current Input of 5V 6A (Wireless Fast Charge)
- Pop-Up is <sup>3</sup>/<sub>4</sub>"H and Includes Three (3) USB Ports; One (1) 12 Watt Maximum with 2.4A (USB Fast Charge) and Two (2) 5 Watt with 1A (USB Standard Charge)
- LED Light will Confirm Pairing with Device and Begin Wireless Charging
- UL and cUL Certified

# POWER/DATA/ACCESSORIES

ltem	Model No.		Width	Depth	Height	Ship Wt	Cubic Ft	List Price
SINGLE POWER SAND DOLLAR	01-SAND60PW	White	3	3	4	1	0.2	\$ 98
(e)	01-SAND60PB	Black						
	01-SAND60PS	Silver						
	Description							
	<ul><li>Unit is 2" Diameter;</li><li>6' Cord</li></ul>	Mounts in 60mm R	ound Gromn	net				

Single Power Outlet

DOUBLE USB SAND DOLLAR	01-SAND60UW	White	3	3	4	1	0.2	\$ 277
	01-SAND60UB	Black						
	01-SAND60US	Silver						
	Description							
<b>A</b>	<ul> <li>Unit is 2" Diameter;</li> </ul>	Mounts in 60mm R	ound Gromr	net				
84	<ul> <li>6' Cord</li> </ul>							

Dual USB Outlets

DUO BEZEL NEMA PLUG	01-DUOBEZELW	White	6½	21/5	31⁄10	1	0.2	\$ 675
	01-DUOBEZELB	Black						
	01-DUOBEZELS	Silver						
7	Description							

- Sits on Table Top and Includes: Two (2) Power, Two (2) USB, 10' Cord, and All Mounting Hardware
- Independent USB Circuit Controllers Deliver up to 2.1 Amps to Each Post
- FCC Part 15A, UL Recognized for Horizontal and Vertical Applications

TRIO BEZEL NEMA PLUG	01-TRIOBEZELW	White	9	21/5	3	1	0.2	\$ 725
	01-TRIOBEZELB	Black						
	01-TRIOBEZELS	Silver						
	Description							

- Sits on Table Top and Includes: Three (3) Power Outlets, Two (2) USB Ports, One (1) Open Data Port, 10' Cord, and All Mounting Hardware
- HDMI, VGA, and RJ45 Accessories for Open Data Port; Sold Separately, See Accessories
- Independent USB Circuit Controllers Deliver up to 2.1 Amps to Each Post
- FCC Part 15A, UL Recognized for Horizontal and Vertical Applications

Pricing Codes: P = Laminate Top W = Wood Top

# TABLES (2100 SERIES)

Item	Model No.		Width	Depth	Height	Ship Wt	Cubic Ft	List Price
DUO BEZEL DAISY CHAIN PLUG	01-PDUOBEZELW	White	6½	21/5	3	1	0.2	\$ 668
	01-PDUOBEZELB	Black						
	01-PDUOBEZELS	Silver						

## Description

- Sits on Table Top and Includes: Two (2) Power, Two (2) USB, 12" Cord, and All Mounting Hardware
- Requires Daisy Chain Power Box; Sold Separately, See Power Box Details
- Non-Sequential System Allows up to Eight (8) Modules to be Connected with Jumper Cord, <u>See Jumper</u> <u>Cord Details</u>
- Independent USB Circuit Controllers Deliver up to 2.1 Amps to Each Post
- FCC Part 15A, RU Listed and UL Recognized for Horizontal and Vertical Applications

TRIO BEZEL DAISY CHAIN PLUG	01-PTRIOBEZELW	White	9	24⁄5	3	1	0.2	\$ 715
	01-PTRIOBEZELB	Black						
The second secon	01-PTRIOBEZELS	Silver						
	Description							
	Sits on Table Top an Cord, and All Moun	ting Hardware	2	ower Outle	, ,		, , ,	n Data Port, 12"

- HDMI, VGA, or RJ45 Accessory for Open Data Port; Sold Separately, See Accessories
- Requires Daisy Chain Power Box, Specified Separately, See Next Page
- Non-Sequential System Allows up to Eight (8) Modules to be Connected with Jumper Cord, <u>See Jumper</u> <u>Cord Details</u>
- Independent USB Circuit Controllers Deliver up to 2.1 Amps to Each Post
- FCC Part 15A, RU Listed and UL Recognized for Horizontal and Vertical Applications

DUO CLAMP NEMA PLUG	01-DUOCLAMPW	White	5½	3	7	1	0.2	\$ 572
<i>1</i> 73	01-DUOCLAMPB	Black						
	01-DUOCLAMPS	Silver						
2 2 2 2 2 2 2 2 2 2 2 2 2 2 2 2 2 2 2	Description							
	<ul> <li>Standard with: Two</li> </ul>	(2) Power Outlet, T	wo (2) USB	Ports, 10'	Cord			
S.	<ul> <li>Clamps to Top and F</li> </ul>	eatures Silver Meta	al Trim					
<b>e</b>	<ul> <li>Independent USB Ci</li> </ul>	rcuit Controllers De	eliver up to 2	.1 Amps t	o Each Po	st		
	<ul> <li>All Mounting Hardway</li> </ul>	are Included						

• FCC Part 15A and UL Approved for Horizontal and Vertical Applications

## PHOENIX<sup>TM</sup> POWER/DATA/ACCESSORIES

ltem	Model No.		Width	Depth	Height	Ship Wt	Cubic Ft	List Price		
TRIO CLAMP NEMA PLUG	01-TRIOCLAMPW	White	8	3	7	1	0.2	\$ 671		
-1-	01-TRIOCLAMPB	Black								
	01-TRIOCLAMPS	Silver								
1 2 2 2 2 2 2 2 2 2 2 2 2 2 2 2 2 2 2 2	Description									
8. 9	<ul> <li>Standard with: Three (3) Power Outlets, Two (2) USB Ports, One (1) Open Data, 10' Cord</li> <li>Clamps to Top and Features Silver Metal Trim</li> </ul>									

- Independent USB Circuit Controllers Deliver up to 2.1 Amps to Each Post
- HDMI, VGA, or RJ45 Accessories Sold Separately
- All Mounting Hardware Included
- FCC Part 15A and UL Approved for Horizontal and Vertical Applications

TRIO VGA DATA PORT ACCESSORY	01-LCOMVGA	-	-	-	1	0.2	\$ 121
	<b>Description</b> <ul> <li>VGA Port for Trio Bezel Units</li> </ul>						

TRIO HDMI DATA PORT ACCESSORY	01-LCOMHDMI	-	-	-	1	0.2	\$ 166
0 \$	Description <ul> <li>HDMI Port for Trio Bezel Units</li> </ul>						
OPEN MARKET ONLY							

	Description						
TRIO RJ45 DATA PORT ACCESSORY	01-LCOMRJ45	-	-	-	1	0.2	\$ 79



υ	esc	rip	u	on		
	-		_	_	~	_

RJ45 Port for Trio Bezel Units

## Indiana FURNITURE

## SIN 33721 PHOENIX<sup>TM</sup> POWER/DATA/ACCESSORIES

ltem	Model No.	Width	Depth	Height	Ship Wt	Cubic Ft	List Price
DAISY CHAIN POWER BOX	01-PPOWER 76" Perimeter, 36" Power Cord	-	-	-	1	0.2	\$ 775
1 And a start	01-PPOWER2 24" Perimeter, 144" Power Cord	-	-	-	1	0.2	\$ 796

Description

- Powers up to Eight (8) Duo and Trio Daisy Chain Units
- One Nema Plug and One Daisy Chain Plug
- 12-Amp System Rating
- 15-Amp Over-Current Protection





01-2JUMP	24" Long	-	-	-	1	0.2	\$ 220
01-4JUMP	48" Long	-	-	-	1	0.2	\$ 240
01-5JUMP	60" Long	-	-	-	1	0.2	\$ 284
01-6JUMP	72" Long	-	-	-	1	0.2	\$ 299

Description

- Connects Duo and Trio Daisy Chain Units
- Non-Sequential System Allows up to Eight (8) Modules to be Connected

01-DPORT4B	Black				

## Description

Retracts into Work Surface to Regain Productive Space; One-Touch Access to Power and Data ٠

\_

\_

- Two (2) Power Outlets, One (1) USB A+C, and One (1) Open Port ٠
- See Optional Telecom Plates in the Table and Space Division Price List ٠
- Water-Proof Simplex (Outlets)
- Includes a Voice/Data Adapter Kit to Accept Couplers and Jacks When Required and a 10' Power Cord
- UL Recognized
- For Use with Rectangle and Boat Table Tops

IICR	PORT
030	FURI

## 01-USBPORT

## Description

- Passive USB-A Port wtih Increased Transfer Speed Up to 5 gbs/sec
- · Simultaneous Read/Write Capability; Idle Device Power Saving State
- 6' Cord
- Compatible with 01-DPORT4A and 01-DPORT4B



\$ 161

### SIN 33721

\$ 167

## FURNITURE

## **PHOENIX**<sup>TM</sup> CASEGOODS + TABLES (2100 SERIES)

Item	Model No.	Width	Depth	Height	Ship Wt	Cubic Ft	List Price
	01-VOICE1	-	-	-	-	-	\$73
	Description						
	6-Pin Modular Plug						
$\checkmark$	<ul> <li>Molded Black; Cord Not included</li> </ul>						

-

\_

\_

\_

-

Compatible with 01-DPORT4A and 01-DPORT4B

DATA PORT	
۵	o je

## Description

01-RJ4DATA

- 8-Pin Modular Plug; Cat6 Ethernet Cable; Pre-terminated Cable
- 9' Cord
- Compatible with 01-DPORT4A and 01-DPORT4B

VGA CONNECTOR ACCESSORY 01-VGACON 1 0.2 \$ \_ \_ -149 Description • VGA Port for 01-DPORT4A and 01-DPORT4B • Enables Devices to Remote Display on Monitors • 10' Cord • Male/Female Connector PASSIVE USB-C ACCESSORY 01-PUSBC 0.2 95 1 \$ ---Description • Passive USB-C Port ; Unit Provides Data Connection to Transfer Data Only, No Charging Capabilities Compatible with 01-DPORT4A and 01-DPORT4B

- Male/Female Connector

CHARGING USB-A+C ACCESSORY	01-USBAC	-	-	-	1	0.2	\$ 283
Inen							 

- Description
- For Charging Devices
- 20 Watt Power Supply
- USB+C Charging Port for 01-DPORT4A and 01-DPORT4B

Pricing Codes: P = Laminate Top W = Wood Top

## SIN 33721

# Indiana

## **PHOENIX**<sup>TM</sup> WIRE MANAGEMENT + ACCESSORIES

ltem	Model No.		Width	Depth	Height	Ship Wt	Cubic Ft		List Pric
DMI CONNECTOR ACCESSORY	01-HDMICON		-	-	-	1	0.2	\$	124
	Description • HDMI Port for 01-DP • Connects to High De • Female/Female Con • 18" Cord	efinition Displays	RT4B						
NTERACT POWER & DATA	01-INTERACTG2A	Aluminum	9	53/8	23⁄4	5	0.2	\$	891
	01-INTERACTG2B	Black							
	Convenience Plug of 6' Power Cord UL and CSA Recogn See Optional Telecord	ized m Plates in the Table							7101
ASIS MINI POWER & DATA	01-OASISMA 01-OASISMB	Aluminum Black	15	9	5	11	0.3	\$	3191
Top View	<ul> <li>Description</li> <li>Soft Touch Hinged L</li> <li>Four (4) Power Outlier</li> <li>Two (2) Telecom Pla (1) RJ11 Cat 3 Phone</li> <li>9' Cord with Nema P</li> <li>UL Listed</li> <li>See Optional Telecon</li> <li>For Use with Rectan</li> </ul>	ets, Three (3) Teleco tes Included with the Jack); One (1) 01-AB Plug; Fits 15A/120V A n Plates in the Table	e Unit: One LB Plate (Co C Receptac and Space	(1) 01-ABI onsists of les	One (1) R.		of One (1) R.	J45 Cat 6	ō, One
DOCK800	01-DOCK800S	Silver	14	9	-			\$	2047
	01-DOCK800B	Black							
	Description <ul> <li>Stylish Aluminum H</li> <li>Includes: Six (6) Po</li> </ul>	-					g Ports, One	e (1) RJ45	

## Indiana FURNITURE

## SIN 33721 **PHOENIX**<sup>TM</sup> **WIRE MANAGEMENT + ACCESSORIES**

Item	Model No.	Width	Depth	Height	Ship Wt	Cubic Ft	List Price
POWER ENTRY HARD WIRED	01-HWPOWERENTRY	72	-	-	1	0.2	\$ 322
1 and							

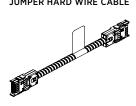


## Description

• Eight (8) Wire/Four (4) Circuit Hard Wire In-feed

• UL183 Compliant





01-HW2JUMP	24	-	-	1	0.2	\$ 193
01-HW3JUMP	36	-	-	1	0.2	\$ 206
01-HW4JUMP	48	-	-	1	0.2	\$ 212
01-HW5JUMP	60	-	-	1	0.2	\$ 255
01-HW6JUMP	72	-	-	1	0.2	\$ 270

\_

\_

\_

## Description

• Eight (8) Wire/Four (4) Circuit Hard Wire Jumper

• UL183 Compliant

## QUAD BLOCK HARD WIRED

## Description

- Eight (8) Wire/Four (4) Circuit Hard Wire Connector
- UL183 Compliant

01-HWQUADBLOCK

• For Connecting Jumpers and Power Units

• Quantity of Four (4) Female Inputs

0.2

\$

62

1

## **PHOENIX**<sup>TM</sup> WIRE MANAGEMENT + ACCESSORIES

ltem	Model No.	Width	Depth	Height	Ship Wt	Cubic Ft	List Price			
VESTA POWER CENTER	01-PDCTR	10¾	12	28¼	14	2.5	\$ 1776			
	Description									
	<ul> <li>Top Includes One (1) Power Outlet, Two (2) USB Ports and One (1) USBC Port; Base Includes Three (3) Outlet</li> </ul>									
	Available in White									
	120" Power Cord									
	<ul> <li>Built with Weight Distribution fo</li> </ul>	r Optimal Stability								
	Base is 5" Tall									

HEIGHT ADJUSTABLE WORKSTATION	01-S2SBLK	Black	351/2	25	6-22	49	6.5	\$ 1503
	<ul> <li>Description</li> <li>Height Adjustable</li> <li>Weight Capacity: 3</li> <li>One-Handed Opera</li> <li>Keyboard Platform</li> <li>Worksurface: 21"D</li> <li>Can be Used on Weight</li> </ul>	ation; Platforms Mov : 10½"D x 26½"W x 35½"W		usly				

LINK 360 CABLE MANAGER	01-0251LINKSLV	Silver	53/16	3%16	30-51	4	3.0	\$	390			
	01-0251LINKBLK	Black	53/16	3/16	30-51	4	3.0	\$	353			
$\sim$	Description	Description										
÷.	<ul> <li>Kit Includes: 50 Link Foot Assembly with</li> </ul>	Two (2) Magnetic (	Clips		, ,,			na One (	1)			
	Can Be Used For He	ght-Adjustable Me	chanisms Up	To 51" or	Free-Stan	ding Use	!					

## Indiana FURNITURE

## SIN 33721 **PHOENIX**<sup>TM</sup> **ACCESSORIES**

ltem	Model No.	Width	Depth	Height	Ship Wt	Cubic Ft	List Price
WIRE CHANNEL	01-32125	24	15%	1	.25	0.3	\$ 106
	<ul><li>Description</li><li>Available in Black</li></ul>						

- Channels Attach with Two (2) Double-Sided Installation Tape
- Easily Attach to an Iconic Leg to Route Wires/Cords from the Top to the Floor
- Open J Channel for Easy Storage of Cables

01-WMGR4 16 11/2 1 1 \$ 116 -WIRE MANAGEMENT CHANNEL Description • Set of Four (4) Black Plastic Wire Management Channels Snap Lock Channel • • Attaches with Adhesive Strips • Ships via UPS Only CABLE GRIP 01-WMGRCB 5 3⁄8 2 % --\$ 17



## Description

• Under Surface Wire Management

Black

MARKER AND ERASER SET	01-MRKRSETBL	For Use with Black Marker Boards and Black Glass Doors	\$ 123
$\theta$	01-MRKRSETWH	For Use with White Marker Boards and White Glass Doors	
		May Also be Used with Standard Dry Erase Doors and Boards Markers and an Eraser	

MAGNET SET	01-MAGBL	For Use with White Marker Boards	\$	114
$\square \square \square$	01-MAGWH	For Use with Black Marker Boards		
	Description			
$\Box$	Includes Set of	f Five (5) Magnets		

## **ORDERING INFORMATION**

All orders should be emailed to **neworders@indianafurniture.com**. Orders can be faxed to 812-482-9035 or mailed to:

Indiana Furniture P.O. Box 270, 1919 Hospitality Dr., Ste. A Jasper, IN 47547-0270

### **ORDER PROCEDURE**

All orders must include purchase order number, billing address, ship-to address and phone number, and any special instructions.

When ordering casegoods or tables, give complete quantity, model number, finish and any other options.

When ordering seating, give complete quantity, model number, finish, fabric and any other options.

Within each series, an example of "How to Order" is illustrated at the beginning of each series section. For further clarification of order procedure, contact Customer Service.

### PRICING

All prices shown are suggested retail prices F.O.B. Point of Origin, freight prepaid and allowed to one continental US destination. Prices, specifications and materials are subject to change without notice. Possession and/or distribution of this price list does not in itself constitute an offer to sell. Orders can be received only from authorized Indiana Furniture dealers. Orders will be billed at prices prevailing at time of shipment, unless acknowledged prior to the effective date of the price change, in which case billing will be at the price acknowledged.

### ACKNOWLEDGMENT

All orders will be acknowledged promptly, showing how the order was entered, its approximate shipping date and other pertinent information. This acknowledgment is the final agreement between the customer and Indiana Furniture and is the exclusive statement of the terms thereof. Please examine this acknowledgment carefully and advise Indiana Furniture immediately of any discrepancies. Note: Shipping fees will not be listed on the acknowledgment.

## **BUYER'S OBLIGATION: RIGHTS OF SELLER**

If Indiana Furniture shall at any time doubt Buyer's financial responsibility, Indiana Furniture may decline to make shipments hereunder except upon receipt of cash payment in advance or security or other proof of responsibility satisfactory to Indiana Furniture. If buyer fails in any way to fulfill the terms and conditions set forth herein, Indiana Furniture may defer shipments until such default is corrected. Remedies provided herein shall be in addition to, and not in lieu of other remedies. Buyer agrees to abide by payment terms as listed on invoice. Buyer shall pay all reasonable costs and expenses, including attorney and collection fees, and late fees, incurred by Seller in connection with any amounts due for goods ordered.

### CANCELLATIONS AND CHANGES

Due to immediate production on build-to-order items, all orders are considered firm and are not subject to cancellation or change without approval from Indiana Furniture. All approved changes are subject to additional charges and revised lead times.

### PRODUCT DESIGN AND SPECIFICATION CHANGES

Indiana Furniture reserves the right to make changes in design and construction or discontinue products without prior notice.

### **REPAIR CHARGES**

Indiana Furniture will only pay repair charges if Customer Service gives prior written authorization. No repair charge will be paid without advance approval at which time you will be issued a repair authorization number that will allow you to invoice Indiana Furniture for the completed work.

#### WAREHOUSE STORAGE CHARGES

If a shipment is held beyond 14 calendar days at your request, **a .084% per calendar day** (2.52% per month) storage charge will be assessed. The effective date will be 14 calendar days after the acknowledged ship date. Further, the prices applied to the order will be those in effect at the time of shipment.

### DAMAGED MERCHANDISE

The consignee is responsible for filing claims with the carrier for damage and shortages. Claims for both obvious and concealed damage must be filed within 15 calendar days, and the damaged merchandise must not have been moved from the original receiving location. All damaged merchandise, including the carrier or by an Indiana Furniture Sales Representative. Indiana Furniture reserves the right to select the most cost effective way to repair or replace the damaged tiem. Once you have notified the carrier, please contact Customer Service for further assistance.

## GENERAL INFORMATION + CONDITIONS OF SALE

**Obvious Damage/Missing Cartons** — Do not refuse merchandise damaged in transit. Indiana Furniture recommends the consignee inspect all merchandise upon arrival. If a shipment is received damaged or short, note all information on carrier's copy and your copy of freight bill and delivery receipt. Notify the delivering carrier and file a claim immediately. Pending the results of your claim, either Indiana Furniture or the carrier will cover 100% of the cost to repair or replace the damaged or missing item.

**Concealed Damage** — If concealed damage is discovered, notify the delivering carrier at once and request an inspection. This must be done within 15 calendar days of delivery. If the carrier will not perform the inspection, you should prepare an affidavit that you contacted them, noting the time and date, and that they failed to comply with your request. This, along with the other papers in your possession, will support the claim. Pending the results of your claim, the cost to repair or replace the item will be covered  $\frac{1}{3}$  by the carrier and  $\frac{2}{3}$  by Indiana Furniture for shipments less than a full truckload and 100% by Indiana Furniture for shipments of full truck loads.

#### **RETURN MERCHANDISE**

Merchandise will not be accepted for return without a RGA (Return Goods Authorization) issued by Indiana Furniture. We will consider issuing RGA's for the following reasons:

- 1. Manufacturing defect (inspected by Indiana Furniture representative)
- 2. Indiana Furniture order processing error
- 3. Shipping error
- 4. Mis-marked cartons
- 5. Duplicated shipments

If you have any questions as to whether your reason for return qualifies for consideration, please contact your Customer Service Representative. Merchandise must be returned within 60 days of the RGA issued date, or within 60 days upon receipt of replacement product to receive credit. Returns due to mis-marked cartons must also be returned in the original cartoning, with shipping labels intact, to receive credit.

All merchandise being returned must be properly packed and protected to ensure no further damage is incurred during transportation back to an Indiana Furniture facility. Upon receipt, all returned merchandise will be thoroughly inspected and the results compared to the reason for return stated on the RGA. Any discrepancies, such as additional damage, signs of usage, missing parts, etc., will result in an adjustment to the amount of credit issued.

### **DELIVERY AND FREIGHT CHARGES**

All shipments are F.O.B. Point of Origin, Jasper, IN, freight prepaid and allowed dock to dock on 53' trailer. Ownership and responsibility of the merchandise becomes that of the buyer upon delivery to the freight company. Shipments into Alaska, Hawaii, Canada, Mexico, Puerto Rico and other exports are freight prepaid and allowed to port of exit.

Indiana Furniture reserves the right to select the most appropriate carrier and routing on all shipments. Indiana Furniture will attempt to accommodate requests for favored carriers and delivery times. Deliveries requested Monday through Thursday, after 3pm, will be assessed a \$300 per truck after hours fee. Deliveries requested after 3pm on Friday or on weekends, will be assessed a \$600 per truck weekend delivery fee.

Inside delivery and installation services are not included in the pricing shown. Any deviation from dock-to-dock delivery, such as but not limited to, non-dock, residential, or inside delivery must be specified on the order. Should these services be requested or required, all charges incurred will be charged to the "Sold To" of the order.

Shipments totaling less than \$3000 (net value, product only) will be assessed a small order fee of \$300 net per shipment. This fee will be reduced for items shipped via small package carriers. For order shipments of \$100 or less, shipped by small package carrier, the fee is \$18. For order shipments over \$100, shipped by small package carrier, the fee is \$40. All shipping fees will be added at the time of invoicing.

## **BIFMA AND ANSI TESTING**

Indiana Furniture is a member of the Business and Institutional Furniture Manufacturer's Association (BIFMA). Tests developed by the BIFMA and approved by the American National Standards Institute (ANSI) determine the strength and durability of casegoods and seating in its everyday use. Although this testing does not serve as a warranty or guarantee, Indiana Furniture products within this price list have been tested by an independent verifying body and meet or exceed applicable BIFMA and ANSI standards.

# Warranty

Subject to the limitations set forth in this warranty, Indiana Furniture Industries, Inc. ("**Indiana Furniture**") warrants to the original purchaser all product in this price list ("**Product**") to be free from defects in material and workmanship given normal use for a 12-year period from the date of manufacture. During the applicable warranty period, Indiana Furniture, as its sole obligation, will repair or replace (in Indiana Furniture's sole discretion) any Product, part, or component covered by this warranty and sold after May 13, 2024, which fails under normal use as a result of a defect in material or workmanship. Normal use is defined as the equivalent of a single shift, 40-hour work week. Indiana Furniture will repair or replace the defective Product, part, or component with a comparable Product, part, or component.

## Warranty periods are limited for certain Products and parts as follows:

12-year Warranty (from the date of manufacture)

- Seating Mechanisms
- Veneers
- Laminates
- Casters and Glides

## 7-year Warranty (from the date of shipment)

- Pneumatic Table Lift
- Electric Table Lift

## 5-year Warranty (from the date of manufacture)

- Triple Play Series
- Electrical Components
- Pneumatic Cylinders
- Textiles, Foam, and Decorative Trim
- Swivel Arm Pads
- Keyboard Kits
- Lighting
- All Height Adjustable Mechanisms

### 3-year Warranty (from date of shipment)

- Dock 950 Wireless Charger
- Dock 150 Wireless and USB Charger

## THIS WARRANTY DOES NOT COVER:

- Damage caused by a carrier or third party
- Normal or routine wear and tear
- Appearance, durability, quality, behavior, colorfastness, or any other attribute of customer's own materials or any non-standard Indiana Furniture material (including CF Stinson, Maharam, Momentum, Mayer, UltraFabrics, Architex, and other alliance programs) specified by the customer and applied to a Product
- · Color, grain or texture of wood, laminate and other covering materials
- Changes in wood or fabric color due to aging or exposure to light

As the manufacturer of the Product, Indiana Furniture stands behind its craftsmanship and pledges to do everything it can to reasonably resolve, as quickly as possible, any problems you may have with the Product within the terms and conditions of this warranty.

If you encounter a defect covered by the foregoing warranty, contact the dealer from whom you purchased the Product. If the dealer is unable to resolve your warranty issues, you should contact Indiana Furniture. Please ensure that you have all of the pertinent facts when contacting the dealer or Indiana Furniture, including the model number and factory order number from the inspection label attached to the Product.

INDIANA FURNITURE IS NOT PROVIDING, AND SPECIFICALLY DISCLAIMS, ANY OTHER WARRANTIES FOR THE PRODUCTS, EXPRESS OR IMPLIED, INCLUDING ANY IMPLIED WARRANTY OF MERCHANTABILITY OR FITNESS FOR A PARTICULAR PURPOSE. INDIANA FURNITURE SHALL NOT BE LIABLE TO THE PURCHASER OR ANY THIRD PARTY FOR CONSEQUENTIAL, INCIDENTAL, INDIRECT, OR SPECIAL DAMAGES, INCLUDING, WITHOUT LIMITATION, DAMAGES ARISING OUT OF OR RESULTING IN ANY MALFUNCTIONS, DELAYS, LOSS OF PROFIT, INTERRUPTION OF BUSINESS, PERSONAL INJURY, BODILY INJURY, DEATH, DISMEMBERMENT, OR PROPERTY DAMAGE.

Indiana Furniture Industries, Inc. Attn: Customer Service 1919 Hospitality Dr., Ste A P.O. Box 270 Jasper, Indiana 47547-0270 800.422.5727 Fax 812.482.9035 custserv@indianafurniture.com

## **Surface Materials**

Wood Finishes and Woodgrain, Solid, and 3D Laminates

Wood Finishes and	d Woodgrain, Solid, a	and 3D Laminates			
		CALL NOT			110
White Nebbia (WNB) TFL, HPL, Seating	Beigewood (BW) TFL, HPL, Seating*	Sugar Maple (SM) Veneer, TFL, HPL, Seating	Oak Riftwood (ORW) Veneer*, TFL, HPL, Seating*	Kirsche (KHE) TFL, HPL, Seating	Fawn Oak (FO) Veneer*, Seating*
IT E, The E, Seatting	, fir L, Seating	Veneer, H L, H L, Seating	Veneer, n. L, ni L, Seating	in L, in L, Seating	
				St. Little St.	
River Cherry (RC) TFL, HPL, Seating*	Mesa Sunset (MAS) Veneer*, Seating*	Natural Marrone (NTM) TFL, HPL, Seating*	<b>Studio Teak (TK)</b> TFL, HPL, Seating	<b>Pinnacle Walnut (PNW)</b> Veneer, TFL, HPL, Seating	<b>Golden Cherry (GC)</b> Veneer, HPL, Seating
Min and Araba			A A A		
	Market and	HALLSTRAD			CTA ASSISTANCE
Legacy Walnut (LW) Veneer, Seating	Artisan Walnut (AW) Veneer, Seating	Shaker Cherry (SKC) Veneer, TFL, HPL, Seating	Select Cherry (SCH) Veneer, HPL, Seating	Williamsburg Cherry (WC) Veneer, TFL, HPL, Seating	Harvest Walnut (HW) Veneer, Seating
Dark Cherry (DC)	Mahogany Walnut (MW)	Henna Walnut (HNW)	Columbian Walnut (CO)	Sepia Walnut (SPW)	Florence Walnut (FLW)
Veneer, Seating	Veneer, HPL, Seating	Veneer, Seating	Veneer, TFL, HPL, Seating	TFL, HPL, Seating*	TFL, HPL, Seating*
					3
Dark Forest Walnut (DFW)	Espresso (EW/EF) Veneer, TFL, HPL, Seating	Portico Teak (PTK)	Weathered Ash (WTA)	Smoky Brown Pear (SBP)	Asian Night (AS)
Veneer, Seating*	veneer, TFL, HPL, Seating	TFL, HPL, Seating*	Veneer*, TFL, HPL, Seating*	TFL, HPL, Seating*	Veneer, TFL, HPL, Seating
Midnight Run (MNR) TFL, HPL, Seating	<b>Metropolis Sky (MTS)</b> Veneer, Seating				
					-17
	ashion Grey (FHG) Slate ( FL, HPL TFL, H	Grey (SG) Black (BL) PL TFL, HPL, S			Matte Black (BL3 ) Only) 3D Laminate (Iconic Only)
Enamel (ENL) B	lush (BSH) First K	iss (FK) Surfin USA	(SUS) Summer Vacatio	on (SV)	
HPL Accent (Iconic Only) H * Finish is Low Sheen			t (Iconic Only) HPL Accent (Ico		
Frosted & High Glo	oss Acrylics				
		a be della			
Frosted (FSTA) Solid Surfaces	White (WHA)	Wired Mercury (WMA)	Graphite (GPA)	Black (BLA)	
	S. Star			Wa your have	
Snow White (SNW)	Pebble Beach (PE)	Sedona (SE)	Arroyo (AR)	Tundra (TN)	Starry Night (SN)
Metal Options					

Oyster White (OYST)

Sugar Cookie (SUGC) Ali

Aluminum (ALUM)

Chrome (CHRM) Mist (MIST)

Black (BLK)

Colors represented are high-resolution reproductions and may vary slightly from the actual product. To order samples, please contact our Customer Service team or order online at www.indianafurniture.com. Graining and finish colors may vary, yet will continue to complement, across Veneer, HPL, TFL, and Seating products due to the inherent differences of these materials.



1919 Hospitality Drive, Suite A PO Box 270 Jasper, Indiana 47547-0270

 Tel
 812.482.5727

 Tol
 800.422.5727

 Fax
 812.482.9035

Federal Classification: Small Business



