# PRICING EFFECTIVE MAY 13, 2024

Indiana

Being over a century old hasn't slowed us down! Sure, we are still the reliable, ethical company that was born in southern Indiana, steeped in quality, craftsmanship, and service. But have you seen our latest introductions? We are making a splash with design and challenging the concept of modern offices. Go ahead. Take a look. You know you want to.

# Our Pledge to People + Our Planet.

We've been making wood furniture longer than just about anyone...and we want to be doing so for a long time to come. That's a large part of why we take a stewardship approach to our resources. We believe that environmental sustainability and business profits need not be mutually exclusive. They can and should exist side by side in a mutually beneficial relationship. And for more than a century, we've been showing how it's done.

We've proven our commitment to a sustainable future by supporting the standards and programs that protect our home planet and human health. Whether it's local sourcing, reducing contaminants, implementing wellness and safety programs, or diverting waste from landfills, social responsibility is a part of every decision we make at Indiana Furniture.

One of the surest ways to reduce our impact on the planet is to make and buy things that last. And this one's a natural for us. Our products are made with craftsmanship and attention to detail that are a part of our more than a century-long legacy in wood manufacturing. And our products are backed by our 12-year warranty, which facilitates maintenance, servicing and reassembly.



# All of our product lines:

- Are manufactured and assembled in the USA.
- · Meet or exceed Indoor Air quality standards\*,
- Meet or exceed BIFMA level® Sustainability standards and certification\*,
- Conform to the BIFMA Compliance standards\*,
- · Comply with TSCA Title VI (CARB) standards,
- and can contribute to U.S. Green Building's LEED Program.

To learn more, simply go to www.IndianaFurniture.com/resources.



















# **Ease of Specification**

Whether you're looking to specify your office spaces or simply to visualize them in the options and surface materials you are desiring, we make it easy. You can find the entire Indiana Furniture portfolio on the following third-party, space-planning platforms.













# CAMEO™

# **RECEPTION SHELLS + COMPONENTS (6100 SERIES)**

The traditional stylings of Cameo echo history and create a timeless foundation for welcoming environments that complement our Jefferson, Wilmington, and Arlington casegoods collections, as well as Cameo Conferencing. Create a customized work environment through combinations of shells, components, and work surfaces that address multiple configuration options.

# CONSTRUCTION

Cameo Reception features a veneer chassis with your choice of either a Veneer or HPL transaction counter.

### **VENEER**

 Veneers on exposed surfaces are select grade sliced American Black Walnut and are carefully selected and matched to assure proper balance and consistency

# **TOPS**

- Work surface tops are 3-ply balanced construction and 15/32" thick with a self-edge
- Transaction tops are 15/32" thick and have a 5-ply balanced construction in Veneer or 3-ply balanced construction in High Pressure Laminate
- Transaction tops have solid hardwood rims and are profiled on all sides with mitered corners
- Grain runs left to right unless otherwise stated

# **CHASSIS**

- Tops and end panels are securely fastened using high quality European fastening systems to assure maximum strength
- · All units have finished backs unless noted
- All pedestals have wire management access from pedestal to kneespace
- · Decorative moldings are hand applied
- All units are equipped with heavy-duty, adjustable leveling glides to ensure proper leveling and compensation for uneven floors

# **DRAWERS**

- Drawer fronts are 3-ply construction, 3/4" thick with matched grain
- Drawer sides, back, and front are  $\frac{1}{2}$ " thick, woodgrain vinyl wrapped construction with mitered corners
- Box and file drawers have ½" thick hardboard bottoms and tested for 100lb capacity
- Lateral files feature ¼" thick bottoms. Drawers are tested for 200lb of equally distributed weight (ex: hanging file folders) and 65lbs of bottom load weight (ex: stacked catalogs)
- 5-Sided drawer construction for easy removal of drawer fronts
- All drawers feature full extension, progressive action slides with precision steel ball bearings
- All suspensions have a limited lifetime warranty

# **FILING**

- All file drawers are standard with filing systems designed to accommodate a variety of filing requirements
- Modular component pedestals provide letter filing front to back and legal filing side to side
- Lateral file drawers provide legal or letter filing front to back or side to side

# **STORAGE**

- All hinged doors include soft close hinges, unless otherwise noted
- One piece hinge and base plate combination
- Soft close hinges reduce stress placed on the cabinet when the door is closed and offers a quiet closure

# LOCKING

- · All units with file drawers feature locking
- Removable black lock cylinders allow for units to be re-keyed at a later date if required
- Units are shipped randomly keyed as standard. Keyed alike units available upon request at no additional charge
- Keyed alike units available upon request at no additional charge CORD MANAGEMENT
- · Grommets may be ordered in the tops
- · See all grommet options and locations
- Wire Managers available for additional cord management; <u>See</u>
   Accessories

<u>Accessories</u>			
INTERIOR DRAWER	DIMENSIONS		
Models			
61-2418PDI			
Drawers	W	L	D
Box	14%2"	151/8"	3½"
File	14%2"	151/8"	9¼"
<b>Models</b> 61-2418PD2			
Drawers	w	L	D
File	143/32"	151/8"	9¼"
Models 61-2436LFI			
Drawers	W	L	D
Lat File	32%2"	151/16"	91/4"
Models 61-2430LF1			
Drawers	W	L	D
Lat File	26%2"	151/16"	9¼"
Models 61-2436MF1			
Drawers	W	L	D
Box	14%2"	151/8"	31/2"
File	14%2"	151/8"	91/4"
Lat File	321/32"	151/16"	91/4"
<b>Models</b> 61-2430MF1			
Drawers	W	L	D
Box	115/16"	16¾16"	3½"
File	121/8"	16¾6"	91/4"
Lat File	26%2"	151/16"	91/4"
Models	W	L	D
61-1622CD	1	15	1½"

579



# **CAMEO™**

# **RECEPTION SHELLS + COMPONENTS (6100 SERIES)**

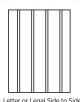
# FILING CAPABILITIES

Drawers with Dimensions: 115/16"W x 163/16"L



# Drawers with Dimensions: 121/8"W x 165/32"L



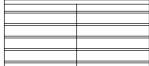


Drawers with Dimensions: 14%2"W x 15%"L






Drawers with Dimensions: 32%2"W x 151/16"L

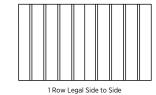


2 Rows Letter Front to Back



Drawers with Dimensions: 26%2"W x 151/16"L





10W IO OKL	JEK E	KAMPLES		
	QTY	MODEL NO.	DESCRIPTION	EXAMPLE
DESK	1	61-3684RS	Top Material	Р
SHELL			Finish/Color	CO
			Grommet/Location	GR
			Grommet Color	SLV
			Tackboard	YES
			Upholstery	Momentum Graph Alloy

# **HOW TO ORDER EXAMPLES CONTINUED**

1 61-2554RSRF Finish GO **RETURN** SHELL Grommet/Location GR

**Grommet Color** SLV

**PEDESTAL** 1 61-2418PD2 Finish CO

Pull ALB WMENDS Wire Management

# VENEER (W) OPTIONS

Veneer tops feature UVAdvantage, an ultra-violet finish, on all exposed surfaces by utilizing roll-coat UV technology

AW	Artisan Walnut	LW	Legacy Walnut
CO	Columbian Walnut	MW	Mahogany Walnut
DC	Dark Cherry	MTS	Metropolis Sky
DFW	Dark Forest Walnut	PNW	Pinnacle Walnut
EW	Espresso	SCH	Select Cherry
GC	Golden Cherry	SKC	Shaker Cherry
HW	Harvest Walnut	WC	Williamsburg Cherry

HNW Henna Walnut

# **HPL (P) LAMINATE WORKSURFACE OPTIONS**

# WOODGRAIN

CO Columbian Walnut PNW Pinnacle Walnut EF Espresso SCH Select Cherry GC Golden Cherry Shaker Cherry SKC MW Mahogany Walnut WC Williamsburg Cherry

# **EDGE PROFILES**

# CHASSIS/WORKSURFACES

Square

# WOOD TRANSACTION COUNTERS

Jefferson



Jefferson (C2)

# **PULL OPTIONS**

ARA Arlington A, Antique Brass ARB Arlington B, Antique Brass JEF Jefferson, Antique Brass

ALB Liberty, Aluminum WLM Wilmington, Antique Brass



Liberty Aluminum - 51/4"







Arlington B Arlington A Antique Brass - 5¼" Antique Brass - 5¼"

Antique Brass - 5¼"

Antique Brass - 51/4"



# **CAMEO™**

# **RECEPTION SHELLS + COMPONENTS (6100 SERIES)**

• TSCA Title VI (formerly CARB) Compliance • US Green Building's LEED Contribution

**CERTIFICATIONS & COMPLIANCE** Intertek Sustainability Certified

• BIFMA level® Certified • BIFMA Compliant Certified

# **GROMMET OPTIONS & LOCATIONS**

Multiple locations may be selected. Black = BLK and Silver = SLV

GC	Grommet, Center - Specify BLK or SLV	\$ 52
GL	Grommet, Left - Specify BLK or SLV	\$ 52
GR	Grommet, Right - Specify BLK or SLV	\$ 52

Verify Grommet Option is available on the model(s) you are specifying using the following location information. Grommets may be ordered in non-standard locations. Call Customer Service to assist with specification and/or please attach a drawing to the PO showing the location of the grommet. Note additional charges and lead times may apply.

### Models

61-3696RS	61-3690RS	61-3684RS	61-3678RS
61-3672RS	61-3666RS	61-3660RS	

●	•	⊕
GL	GC	GR

GL/GR: Located 6" from ends and 32%" from user side

GC: Located 32%" from user side

# **Models**

•	•	•	GL/GR: Located 6" fro	om ends and
61-3072RS		61-3066RS	61-3060RS	
61-3096RS		61-3090RS	61-3084RS	61-3078RS

GL GC GR

nds and 263/8" from user side

GC: Located 263/8" from user side

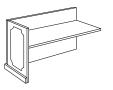


STATEMENT OF LINE

Reception Desk Shells with Transaction Counters (See Details)



Return Transaction Counter



Reception Station Return Shell



Optional Center Drawer

# **Models**

61-2560RSLF 61-2560RSRF 61-2554RSLF 61-2554RSRF 61-2548RSLF 61-2548RSRF 61-2542RSLF 61-2542RSRF 61-2536RSLF 61-2536RSRF



GL/GR: Located 6" from ends and 213/8" from user side

GC: Located 213%" from user side



Component Ped Box/Box/File (See Details)



Component Ped File/File (See Details)



Component Ped Door Bookcase (See Details)



Component Ped Lateral File (See Details)



Component Ped Multi-File (See Details)



Component Ped Double Door Bookcase (See Details)

# Reception Desk Shell Tackboards



Sand Dollar Power/Data + Wire Management Accessories









\$ 5288



# CAMEO<sup>TM</sup> RECEPTION SHELLS + COMPONENTS (6100 SERIES)

Item	Model No.		Width	Depth	Height	Ship Wt	Cubic Ft		List Price
RECEPTION DESK DOUBLE PED	61-1		74 39 42 442 97.2					P\$ W\$	11625 11847
الواسمة الماسمة	CONSIST OF:	QTY							
	61-3672RS	1	Reception	Station S	hell			P\$	5842
								W\$	6064
	61-1622CD	1	Center Drawer					\$	495
	61-2418PD1	1	Modular Pedestal with Box/Box/File					\$	2644
	61-2418PD2	1	Modular F	edestal w	ith File/Fi	le		\$	2644
	Products are available as l	eft or right where	annlicable						

RECEPTION STATION L-UNIT	61-2		74	82	42	590	130.5	P\$	14903
								W\$	15303
	CONSIST OF:	QTY							
	61-3672RS	1	Reception	Station Sh	iell			P\$	5842
								W\$	6064
***	61-2548RSRF	1	Reception	Station Re	turn Shel	l - Right		\$	2524
	61-1276RTP	1	Return She	ell Transact	ion Riser			P\$	1249
								W\$	1427

2

Modular Pedestal with File/File

Products are available as left or right, where applicable

61-2418PD2

RECEPTION STATION U-UNIT	61-3	,	86	88	42	796	182.6	P\$ W\$	19766 20203
	CONSIST OF:	QTY							
	61-3684RS	1	Reception	Station Sh	iell			P\$	6437
								W\$	6518
RECEPTION STATION U-UNIT	61-2548RSLF	1	Reception	\$	2524				
	61-2548RSRF	1	Reception	Station Re	eturn She	ll - Right		\$	2524
	61-1276RTP	2	Transactio	n Riser for	Return S	hell		P\$ 6437 W\$ 6518 \$ 2524 \$ 2524 P\$ 2498 W\$ 2854 \$ 2644	2498
								W\$	2854
	61-2418PD1	1	1 Modular Pedestal with Box/Box/File					\$	2644
	61-2418PD2	1	Modular P	edestal wi	th File/Fil	е		\$	2644
	61-1622CD	1	Center Dra	wer				\$	495

Products are available as left or right, where applicable



# CAMEO<sup>TM</sup> RECEPTION SHELLS + COMPONENTS (6100 SERIES)

# RECEPTION DESK SHELL WITH TRANSACTION TOP



Must Specify (in this order):

Model #

Transaction Top Material
Finish/Color
Transaction Top Edge
Grommet Location
Grommet Color
Tackboard
Tackboard Fabric

Model No.	Width	Depth	Height	К	R	Ship Wt	Cubic Ft	List Price
61-3696RS 94" Worksurface	96	39	42	93¾	3	359	108.0	P\$ 6980 W\$ 7162
61-3690RS 88" Worksurface	90	39	42	87¾	3	377	101.0	P\$ 6720 W\$ 6806
61-3684RS 82" Worksurface	84	39	42	813/4	3	315	93.0	P\$ 6437 W\$ 6518
61-3678RS 76" Worksurface	78	39	42	75¾	3	285	90.0	P\$ 6221 W\$ 6228
61-3672RS 70" Worksurface	72	39	42	69¾	3	271	77.0	P\$ 5842 W\$ 6064
61-3666RS 64" Worksurface	66	39	42	63¾	3	249	72.0	P\$ 5645 W\$ 5782
61-3660RS 58" Worksurface	60	39	42	573/4	3	220	65.0	P\$ 5474 W\$ 5621
61-3096RS 94" Worksurface	96	33	42	93¾	3	299	108.0	P\$ 6322 W\$ 6469
61-3090RS 88" Worksurface	90	33	42	87¾	3	281	101.0	P\$ 6196 W\$ 6296
61-3084RS 82" Worksurface	84	33	42	813/4	3	263	93.0	P\$ 5949 W\$ 6037
61-3078RS 76" Worksurface	78	33	42	75¾	3	238	90.0	P\$ 5747 W\$ 5850
61-3072RS 70" Worksurface	72	33	42	69¾	3	226	77.0	P\$ 5432 W\$ 5665
61-3066RS 64" Worksurface	66	33	42	63¾	3	207	72.0	P\$ 5236 W\$ 5381
61-3060RS 58" Worksurface	60	33	42	57¾	3	183	65.0	P\$ 5074 W\$ 5232

- Vertical Woodgrain on Chassis; Side-to-Side Woodgrain on Worksurface
- Available with Veneer (W) or HPL (P) Transaction Top, Must Specify
- Veneer Worksurface and Shell Desk with 12"D Veneer or HPL Transaction Top
- Worksurface Features Square Profiled Edge
- Transaction Top Profiled on All 4 Sides
- Stiffener Bar (See Sizes) Recommended for Surfaces Not Supported by a Pedestal
- Additional Options: Center Drawer (See Center Drawer), Tackboard (See Tackboards), Sand Dollar Power and USB + Wire Management (Sold Separately, See Accessories)



Grommet Color

# **CAMEO**<sup>TM</sup> **RECEPTION SHELLS + COMPONENTS (6100 SERIES)**

Item	Model No.		Width	Depth	Height	К	R	Ship Wt	Cubic Ft	List Price
RECEPTION STATION	Left	Right								
Shown as Left	61-2560RSLF	61-2560RSRF	60½	2515/16	40½	5813/16	-	139	39.0	\$ 2831
	61-2554RSLF	61-2554RSRF	54½	2515/16	40½	5213/16	-	125	35.0	\$ 2694
	61-2548RSLF	61-2548RSRF	48½	2515/16	40½	4613/16	-	116	32.0	\$ 2524
	61-2542RSLF	61-2542RSRF	421/2	2515/16	40½	4013/16	-	102	30.0	\$ 2428
Must Specify (in this order):  Model # Finish/Color Grommet Location	61-2536RSLF	61-2536RSRF	36½	2515/16	40½	3413/16	-	87	26.0	\$ 2276

# Description

- Vertical Woodgrain on Chassis; Front-to-Back Woodgrain on Worksurface
- Worksurface Features Square Profiled Edge
- Stiffener Bar (See Sizes) Recommended for Surfaces Not Supported by a Pedestal
- See Below for Coordinating Optional Transaction Top
- · Additional Options: Tackboard (See Tackboards), Sand Dollar Power and USB + Wire Management (Sold Separately, See Accessories)

### WOOD TRANSACTION TOP 61-1288RTP 88 12 3.5 P\$ 15/32 45 1335 FOR RETURN SHELL For Use with 39" Desks and 60" Returns W\$ 1499 61-1282RTP 12 15/32 42 2.9 P\$ 1308 For Use with 39" Desks and 54" Returns or 33" Desks and 60" Returns W\$ 1473 61-1276RTP 39 2.7 P\$ 1249 15/32 1427 For Use with 39" Desks and 48" Returns or 33" Desks and 54" Returns W\$ 61-1270RTP 36 2.5 P\$ 1199 15/32 Must Specify (in this order): For Use with 39" Desks and 42" Returns or 33" Desks and 48" Returns W\$ 1402 61-1264RTP 64 12 33 2.3 P\$ 1159 Material 15/32 Finish/Color 1341 For Use with 39" Desks and 36" Returns or 33" Desks and 42" Returns W\$ Edge 61-1258RTP 30 2.1 P\$ 1125 For Use with 39" Desks and 36" Returns or 33" Desks and 42" Returns W\$ 1318

- · For Use with Return Shell, See Above
- · Profiled on All 4 Sides with Reverse Shape on Joining End
- Grain Runs Front to Back on Veneer Top; Side to Side on HPL Top



# **CAMEO™ RECEPTION SHELLS + COMPONENTS (6100 SERIES)**

Item	Model No.	Width	Depth	Height	Ship Wt	Cubic Ft	List Price
MODULAR PEDESTAL WITH BOX/BOX/FILE	61-2418PD1	18	24	281/4	82	9.4	\$ 2644
	Description						
	<ul> <li>Box/Box/File Locking Modular Pedestal</li> </ul>						

Must Specify (in this order): Model # Pull/Pull Color

Wire Management

· Black Lock Core

- · File Drawer Provides Legal or Letter Filing
- · Vertical Grain on Chassis and Drawer Fronts

# Options: Specify & Add

WMENDS	Wire Management on Both Side Panels	\$	161

# MODULAR PEDESTAL WITH FILE/FILE



61-2418PD2 18 24 281/4 82 9.4 \$ 2644

# Description

- File/File Locking Modular Pedestal
- Black Lock Core
- File Drawer Provides Legal or Letter Filing
- Vertical Grain on Chassis and Drawer Fronts

# Options: Specify & Add

WMENDS	Wire Management on Both Side Panels	\$	1	61

# Must Specify (in this order): Model # Finish

Pull/Pull Color Wire Management

# MODULAR PEDESTAL SINGLE DOOR BOOKCASE



Left	Right						
61-2418PD4L	61-2418PD4R	18	24	281/4	82	9.4	\$ 2384

# Description

- One Door with 12"D Adjustable Shelf Inside Cabinet
- Vertical Grain on Chassis and Door Front

# Options: Specify & Add

LKT	Optional Locking	\$ 69
WMENDS	Wire Management on Both Side Panels	\$ 161

# Must Specify (in this order): Model # Finish

Pull/Pull Color Locking Door Wire Management



# **CAMEO**<sup>TM</sup> **RECEPTION SHELLS + COMPONENTS (6100 SERIES)**

Item	Model No.	Width	Depth	Height	Ship Wt	Cubic Ft	L	ist Price
MODULAR PEDESTAL WITH LATERAL FILE	61-2436LF1	36	24	281/4	143	17.2	\$	3346
	61-2430LF1	30	24	281/4	119	14.4	\$	3295
	Description							
	Double Lateral File Locking Modular Processing	edestal						
	Black Lock Core							
	<ul> <li>Lateral File Drawers Provides Legal or</li> </ul>	Letter Filing						
Must Specify (in this order):  Model #	<ul> <li>Vertical Grain on Chassis and Drawer F</li> </ul>	ronts						
Finish	Options: Specify & Add							
Pull Wire Management	WMENDS Wire Management on Both S	ide Panels					\$	161

MODULAR PEDESTAL
WITH MULTI-FILE



61-2436MF1	36	24	281/4	143	17.2	\$ 4147
61-2430MF1	30	24	281/4	119	14.4	\$ 4074

# Description

- Box/Box/File Over Lateral File
- Black Lock Core
- Locking File Drawer Provides Legal or Letter Filing
- Vertical Grain on Chassis and Drawer Fronts

# Must Specify (in this order): Model #

Finish Pull

Wire Management

# Options: Specify & Add

WMENDS V	Vire Management on Both Side Panels	\$	161
----------	-------------------------------------	----	-----

# MODULAR PEDESTAL DOUBLE DOOR BOOKCASE



61-2436DB	36	24	281/4	145	17.2	\$ 3045
61-2430DB	30	24	281/4	105	14.4	\$ 2920

# Description

- Adjustable 12"D Shelf Inside Cabinet
- Vertical Grain on Chassis and Door Fronts
- Optional Locking Door (See Below)

# Must Specify (in this order):

Model # Finish Pull Locking Door Wire Management

# **Options: Specify & Add**

LKT	Optional Locking	\$ 91
WMENDS	Wire Management on Both Side Panels	\$ 161



# **CAMEO™ RECEPTION SHELLS + COMPONENTS (6100 SERIES)**

Item	Model No.	Width	Depth	Height	Ship Wt	Cubic Ft	List Pri
STIFFENER BAR	01-00060SB	60	13/4	3/4	8	0.3	\$ 129
	01-00048SB	48	13/4	3/4	5	0.3	\$ 121
	Description						

# Description

- Reinforces Worksurfaces with Large Kneespace Widths
- Includes End Caps to Cover Sharp Edges
- Recommended in Kneespaces 60" or Greater
- Field Installed

### CENTER DRAWER 61-1622CD 22 16 23/4 7 1.4 \$ 495



Must Specify (in this order): Model# Finish

# Description

- Attaches to Under Side of Worksurface
- Built in Pen Tray
- Field Installed Only

RECEPTION DESK SHELL TACKBOA		Grades										
9" H	Model #	Size	COM ydg		COM, 2 or 3	4	5	6	7	8	9	10
	TB-6196	96"	3.00	\$	351	768	963	1161	1443	1737	2079	2475
4	TB-6190	90"	2.75	\$	335	717	896	1078	1336	1606	1919	2282
	TB-6184	84"	2.50	\$	317	665	827	992	1227	1472	1757	2087
	TB-6178	78"	2.50	\$	311	659	821	986	1221	1466	1751	2081
Must Specify (in this order): Model #	TB-6172	72"	2.25	\$	256	569	715	864	1075	1296	1552	1849
Tackboard Fabric Vendor, Pattern, and Color	TB-6166	66"	2.00	\$	232	510	640	772	960	1156	1384	1648
	TB-6160	60"	1.75	\$	219	462	576	692	856	1028	1227	1458

- Coordinates with Reception Desk Shells
- Factory Installed

SINGLE POWER SAND DOLLAR	01-SAND60PW	White	3	3	4	1	0.2	\$ 98
(1)	01-SAND60PB	Black						
	01-SAND60PS	Silver						
	Description							

- Unit is 2" Diameter; Mounts in 60mm Round Grommet
- 6' Cord
- · Single Power Outlet



# **RECEPTION SHELLS + COMPONENTS (6100 SERIES)**

Item	Model No.	Model No.		Depth	Height	Ship Wt	Cubic Ft	List Price
DOUBLE USB SAND DOLLAR	01-SAND60UW	White	3	3	4	1	0.2	\$ 277
	01-SAND60UB	Black						
	01-SAND60US	Silver						
	Description							
	<ul><li> Unit is 2" Diameter;</li><li> 6' Cord</li></ul>	Mounts in 60mm F	Round Gromr	met				

WIRE MANAGEMENT CHANNEL

01-WMGR4

16

1½

3/4

116





# Description

- Set of Four (4) Black Plastic Wire Management Channels
- Snap Lock Channel

· Dual USB Outlets

- Attaches with Adhesive Strips
- Ships via UPS Only

**CABLE GRIP** 

01-WMGRCB

5 %

2 %

117



# Description

- Under Surface Wire Management
- Black

WIRE CHANNEL

01-32125 24	1 %	1	.25	0.3	\$	106
-------------	-----	---	-----	-----	----	-----

# Description

- Available in Black
- Channels Attach with 2 Double-Sided Installation Tape
- Open J Channel for Easy Storage of Cables

LINK 360 CABLE MANAGER



01-0251LINKSLV Silver	5 3/16	3 %6	30-51	4	3.0	\$ 390
01-0251LINKBLK Black	5 3/16	3 %16	30-51	4	3.0	\$ 353

- Kit Includes: 50 Link 360™ elements, 1 Quad Connector, 1 Dumbbell Connector, 1 Foot Assembly with Two (2) Magnetic Clips
- Can Be Used For Height-Adjustable Mechanisms Up To 51" or Free-Standing Use



# ORDERING INFORMATION

All orders should be emailed to **neworders@indianafurniture.com**.

Orders can be faxed to 812-482-9035 or mailed to:

Indiana Furniture P.O. Box 270, 1919 Hospitality Dr., Ste. A Jasper, IN 47547-0270

# **ORDER PROCEDURE**

All orders must include purchase order number, billing address, ship-to address and phone number, and any special instructions.

When ordering casegoods or tables, give complete quantity, model number, finish and any other options.

When ordering seating, give complete quantity, model number, finish, fabric and any other options.

Within each series, an example of "How to Order" is illustrated at the beginning of each series section. For further clarification of order procedure, contact Customer Service.

# **PRICING**

All prices shown are suggested retail prices F.O.B. Point of Origin, freight prepaid and allowed to one continental US destination. Prices, specifications and materials are subject to change without notice. Possession and/or distribution of this price list does not in itself constitute an offer to sell. Orders can be received only from authorized Indiana Furniture dealers. Orders will be billed at prices prevailing at time of shipment, unless acknowledged prior to the effective date of the price change, in which case billing will be at the price acknowledged.

### **ACKNOWLEDGMENT**

All orders will be acknowledged promptly, showing how the order was entered, its approximate shipping date and other pertinent information. This acknowledgment is the final agreement between the customer and Indiana Furniture and is the exclusive statement of the terms thereof. Please examine this acknowledgment carefully and advise Indiana Furniture immediately of any discrepancies. Note: Shipping fees will not be listed on the acknowledgment.

# **BUYER'S OBLIGATION: RIGHTS OF SELLER**

If Indiana Furniture shall at any time doubt Buyer's financial responsibility, Indiana Furniture may decline to make shipments hereunder except upon receipt of cash payment in advance or security or other proof of responsibility satisfactory to Indiana Furniture. If buyer fails in any way to fulfill the terms and conditions set forth herein, Indiana Furniture may defer shipments until such default is corrected. Remedies provided herein shall be in addition to, and not in lieu of other remedies. Buyer agrees to abide by payment terms as listed on invoice. Buyer shall pay all reasonable costs and expenses, including attorney and collection fees, and late fees, incurred by Seller in connection with any amounts due for goods ordered.

# **CANCELLATIONS AND CHANGES**

Due to immediate production on build-to-order items, all orders are considered firm and are not subject to cancellation or change without approval from Indiana Furniture. All approved changes are subject to additional charges and revised lead times.

# PRODUCT DESIGN AND SPECIFICATION CHANGES

Indiana Furniture reserves the right to make changes in design and construction or discontinue products without prior notice.

# **REPAIR CHARGES**

Indiana Furniture will only pay repair charges if Customer Service gives prior written authorization. No repair charge will be paid without advance approval at which time you will be issued a repair authorization number that will allow you to invoice Indiana Furniture for the completed work.

# WAREHOUSE STORAGE CHARGES

If a shipment is held beyond 14 calendar days at your request, **a .084% per calendar day** (2.52% per month) storage charge will be assessed. The effective date will be 14 calendar days after the acknowledged ship date. Further, the prices applied to the order will be those in effect at the time of shipment.

# **DAMAGED MERCHANDISE**

The consignee is responsible for filing claims with the carrier for damage and shortages. Claims for both obvious and concealed damage must be filed within 15 calendar days, and the damaged merchandise must not have been moved from the original receiving location. All damaged merchandise, including the carrons and packing materials, must be retained for inspection by either the carrier or by an Indiana Furniture Sales Representative. Indiana Furniture reserves the right to select the most cost effective way to repair or replace the damaged item. Once you have notified the carrier, please contact Customer Service for further assistance.

# GENERAL INFORMATION + CONDITIONS OF SALE

**Obvious Damage/Missing Cartons** — Do not refuse merchandise damaged in transit. Indiana Furniture recommends the consignee inspect all merchandise upon arrival. If a shipment is received damaged or short, note all information on carrier's copy and your copy of freight bill and delivery receipt. Notify the delivering carrier and file a claim immediately. Pending the results of your claim, either Indiana Furniture or the carrier will cover 100% of the cost to repair or replace the damaged or missing item.

**Concealed Damage** — If concealed damage is discovered, notify the delivering carrier at once and request an inspection. This must be done within 15 calendar days of delivery. If the carrier will not perform the inspection, you should prepare an affidavit that you contacted them, noting the time and date, and that they failed to comply with your request. This, along with the other papers in your possession, will support the claim. Pending the results of your claim, the cost to repair or replace the item will be covered  $\frac{1}{2}$  by the carrier and  $\frac{2}{2}$  by Indiana Furniture for shipments less than a full truckload and 100% by Indiana Furniture for shipments of full truck loads.

# **RETURN MERCHANDISE**

Merchandise will not be accepted for return without a RGA (Return Goods Authorization) issued by Indiana Furniture. We will consider issuing RGA's for the following reasons:

- 1. Manufacturing defect (inspected by Indiana Furniture representative)
- 2. Indiana Furniture order processing error
- 3. Shipping error
- 4. Mis-marked cartons
- 5. Duplicated shipments

If you have any questions as to whether your reason for return qualifies for consideration, please contact your Customer Service Representative. Merchandise must be returned within 60 days of the RGA issued date, or within 60 days upon receipt of replacement product to receive credit. Returns due to mis-marked cartons must also be returned in the original cartoning, with shipping labels intact, to receive credit.

All merchandise being returned must be properly packed and protected to ensure no further damage is incurred during transportation back to an Indiana Furniture facility. Upon receipt, all returned merchandise will be thoroughly inspected and the results compared to the reason for return stated on the RGA. Any discrepancies, such as additional damage, signs of usage, missing parts, etc., will result in an adjustment to the amount of credit issued.

# **DELIVERY AND FREIGHT CHARGES**

All shipments are F.O.B. Point of Origin, Jasper, IN, freight prepaid and allowed dock to dock on 53' trailer. Ownership and responsibility of the merchandise becomes that of the buyer upon delivery to the freight company. Shipments into Alaska, Hawaii, Canada, Mexico, Puerto Rico and other exports are freight prepaid and allowed to port of exit.

Indiana Furniture reserves the right to select the most appropriate carrier and routing on all shipments. Indiana Furniture will attempt to accommodate requests for favored carriers and delivery times. Deliveries requested Monday through Thursday, after 3pm, will be assessed a \$300 per truck after hours fee. Deliveries requested after 3pm on Friday or on weekends, will be assessed a \$600 per truck weekend delivery fee.

Inside delivery and installation services are not included in the pricing shown. Any deviation from dock-to-dock delivery, such as but not limited to, non-dock, residential, or inside delivery must be specified on the order. Should these services be requested or required, all charges incurred will be charged to the "Sold To" of the order.

Shipments totaling less than \$3000 (net value, product only) will be assessed a small order fee of \$300 net per shipment. This fee will be reduced for items shipped via small package carriers. For order shipments of \$100 or less, shipped by small package carrier, the fee is \$18. For order shipments over \$100, shipped by small package carrier, the fee is \$40. All shipping fees will be added at the time of invoicing.

# **BIFMA AND ANSI TESTING**

Indiana Furniture is a member of the Business and Institutional Furniture Manufacturer's Association (BIFMA). Tests developed by the BIFMA and approved by the American National Standards Institute (ANSI) determine the strength and durability of casegoods and seating in its everyday use. Although this testing does not serve as a warranty or guarantee, Indiana Furniture products within this price list have been tested by an independent verifying body and meet or exceed applicable BIFMA and ANSI standards.



# **Warranty**

Subject to the limitations set forth in this warranty, Indiana Furniture Industries, Inc. ("Indiana Furniture") warrants to the original purchaser all product in this price list ("Product") to be free from defects in material and workmanship given normal use for a 12-year period from the date of manufacture. During the applicable warranty period, Indiana Furniture, as its sole obligation, will repair or replace (in Indiana Furniture's sole discretion) any Product, part, or component covered by this warranty and sold after May 13, 2024, which fails under normal use as a result of a defect in material or workmanship. Normal use is defined as the equivalent of a single shift, 40-hour work week. Indiana Furniture will repair or replace the defective Product, part, or component with a comparable Product, part, or component.

# Warranty periods are limited for certain Products and parts as follows:

# **12-year Warranty** (from the date of manufacture)

- · Seating Mechanisms
- Veneers
- Laminates
- · Casters and Glides

# **7-year Warranty** (from the date of shipment)

- · Pneumatic Table Lift
- · Electric Table Lift

# 5-year Warranty (from the date of manufacture)

- Triple Play Series
- Electrical Components
- Pneumatic Cylinders
- · Textiles, Foam, and Decorative Trim
- · Swivel Arm Pads
- Keyboard Kits
- Lighting
- · All Height Adjustable Mechanisms

# **3-year Warranty** (from date of shipment)

- Dock 950 Wireless Charger
- · Dock 150 Wireless and USB Charger

# THIS WARRANTY DOES NOT COVER:

- · Damage caused by a carrier or third party
- · Normal or routine wear and tear
- Appearance, durability, quality, behavior, colorfastness, or any other attribute of customer's own materials or any non-standard Indiana
  Furniture material (including CF Stinson, Maharam, Momentum, Mayer, UltraFabrics, Architex, and other alliance programs) specified by
  the customer and applied to a Product
- Color, grain or texture of wood, laminate and other covering materials
- Changes in wood or fabric color due to aging or exposure to light

As the manufacturer of the Product, Indiana Furniture stands behind its craftsmanship and pledges to do everything it can to reasonably resolve, as quickly as possible, any problems you may have with the Product within the terms and conditions of this warranty.


If you encounter a defect covered by the foregoing warranty, contact the dealer from whom you purchased the Product. If the dealer is unable to resolve your warranty issues, you should contact Indiana Furniture. Please ensure that you have all of the pertinent facts when contacting the dealer or Indiana Furniture, including the model number and factory order number from the inspection label attached to the Product.

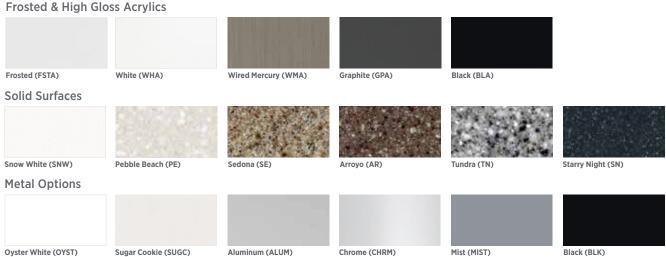
INDIANA FURNITURE IS NOT PROVIDING, AND SPECIFICALLY DISCLAIMS, ANY OTHER WARRANTIES FOR THE PRODUCTS, EXPRESS OR IMPLIED, INCLUDING ANY IMPLIED WARRANTY OF MERCHANTABILITY OR FITNESS FOR A PARTICULAR PURPOSE. INDIANA FURNITURE SHALL NOT BE LIABLE TO THE PURCHASER OR ANY THIRD PARTY FOR CONSEQUENTIAL, INCIDENTAL, INDIRECT, OR SPECIAL DAMAGES, INCLUDING, WITHOUT LIMITATION, DAMAGES ARISING OUT OF OR RESULTING IN ANY MALFUNCTIONS, DELAYS, LOSS OF PROFIT, INTERRUPTION OF BUSINESS, PERSONAL INJURY, BODILY INJURY, DEATH, DISMEMBERMENT, OR PROPERTY DAMAGE.

Indiana Furniture Industries, Inc. Attn: Customer Service 1919 Hospitality Dr., Ste A P.O. Box 270 Jasper, Indiana 47547-0270 800.422.5727 Fax 812.482.9035 custsery@indianafurniture.com

# **Surface Materials**

# Wood Finishes and Woodgrain, Solid, and 3D Laminates





# Indiana

1919 Hospitality Drive, Suite A PO Box 270 Jasper, Indiana 47547-0270

Tel 812.482.5727 Tol 800.422.5727

Fax 812.482.9035

www.indianafurniture.com







Federal Classification: Small Business