



RICHLY LUXURIOUS. BEYOND COMFORTABLE.

Now more than ever, design for commercial and home spaces is blending. Plush Lounge seamlessly brings together the endurance needed for commercial spaces with the relaxed comforts of home.

Introducing a smart range of freestanding and modular seating components, along with coordinating tables, that provide the flexibility and comfort needed in today's everchanging environments.

Make Plush your own with:

- A choice of Metal or Wood leg styles and optional Plinth Accent
- Contrasting components, like the upholstery or legs and Plinth Accent, to create a signature look
- Integrated Table Cabinet Accents to allow for a truly personalized specification
- A holistic surface materials palette—veneers, wood finishes, woodgrain and solid laminate tops and accents, black and aluminum accents, and a nearly endless range of graded-in and contract upholsteries

Plush is responsible too. It considers the environment by using renewable and recyclable materials, allowing it to achieve indoor air quality and BIFMA level® certifications, and complies with the mechanical standards that focus on safety and durability to meet BIFMA Compliant® certification.







Sophisticated Versatility.

Plush is a smart range of freestanding and modular components that provide the versatility needed for today's spaces.

Whether you're looking to create a casual gathering area, sophisticated lobby, touchdown spots, or anything in between, Plush provides unmatched versatility in functionality and style to configure the perfect space for your needs.

Complete Your Look.
Enhance your spaces with our Cush Pillows. Available in multiple shapes and sizes, and with or without piping, to bring the comforts of home or add sophistication to any space.





Broad Flexibility.

Create lounge areas that address not only your design needs, but also your users' needs. And as workplace needs change, easily rearrange Plush into supportive configurations. Flexibility abounds with Plush to continuously bring your vision to life.

Unexpected Details.

Optional laminate accents in occasional tables allow for additional personalization, while the Iconic leg provides a Mid-Century vibe.











The Comforts Of Home.

Plush brings the comforts of home into working spaces.

With every touch point, from every angle, Plush was built with comfort in mind. You can feel the comfort. See the comfort. From the coziness of the seat, back, and arms to the warmth of the wood components, Plush creates spaces where people want to gather, work, and re-energize.

Details + Options:



Metal Legs: Plush models come standard with a Metal Leg to provide a clean, contemporary look that easily coordinates with anv environment. Available in vour choice of Aluminum or Black.



Wood Legs: Add warmth to any space by specifying the optional Iconic Wood Leg which boasts a unique perspective from every angle and adds a Mid-Century vibe. Available in a broad range of finishes.



Wood Plinth Accent: Take your Plush setting to the next level with the addition of a wood Plinth Accent. Available for use with the Metal or Wood Legs and in a broad range of finishes.



Beyond Comfort: With every touch point, Plush was built with comfort in mind. In fact, the "comfort wrinkles" are essentially saying...you're gonna want to sit here. Add a Cush Pillow for extra comfort or a fun accent.



Stay Connected: All of the Plush Club Chairs, Settees, Sofas, and Ottomans have options and locations for power, while Tables have options and locations for grommets and power. Available in Black or Silver.



Gang It Together: Flexibility abounds with Plush. Whether you're looking to arrange an L-Shape, U-Shape, or anything in between, Plush allows you to gang and reconfigure settings to fit vour needs



Contrasting Colors: Personalize Plush through a variety of options, including selecting contrasting finishes for the Plinth Accent and Wood Leg or contrasting upholsteries on the seat/back and arms/surround.



our Plush Veneer Table options.

Statement of Line:





Club Chair with 1 Arm



Ganging Corner Table

#620-3333CGT #620-3333CGTT (TFL)



Settee with 1 Arm #6202L or #6202R (shown)



Ganging End Table Ganging InLine Table #620-2433GET #620-2433GETT (TFL) #620-2433GT #620-2433GTT (TFL)





Sofa with 1 Arm #6203L or #6203R (shown)



Corner Unit #620-900

31"x33" Ottoman #620-3133OT



26" Square Ottoman #620-2626OT



Cocktail Table #620-2445CT #620-2445CTT (TFL)



Surface Materials:

Veneers, Laminates, and Seating Finishes

Sugar Maple (SM)

Studio Teak (TK)

Our veneer options feature our UV topcoat finish, UVAdvantage. The result is a low-emitting finish that provides exceptional depth, clarity, durability, and chemical resistance throughout the life of the product.

Oak Riftwood (ORW)

Pinnacle Walnut (PNW)

Florence Walnut (FLW) Dark Forest Walnut (DFW) Espresso (EW/EF)

Metropolis Sky (MTS)

Veneer, Seating

Williamsburg Cherry (WC) Harvest Walnut (HW)

Golden Cherry (GC)

Dark Cherry (DC)

Designer White (WH)

TFL, HPL, Seating

Legacy Walnut (LW)

Mahogany Walnut (MW)

Portico Teak (PTK)

Black (BL)

TFL, HPL, Seating






Table Cabinet Accents: Create an unexpected detail or add a touch of color by specifying the optional Cabinet HPL Accent on a variety of

Accent Laminate Options





Smoky Brown Pear (SBP)

TFL, HPL, Seating'

* Finish is Low Sheen



Asian Night (AS)

Veneer, TFL, HPL, Seating TFL, HPL, Seating









Midnight Run (MNR)











Metal Finish Options





Upholstery Options

Our broad range of graded in and contract options give you complete freedom to specify furniture in the colors and designs of your choice, including the ability for single or contrasting upholsteries.

vary slightly from the actual product. To order samples, please contact our Customer Service team or order online at www.indianafurniture.com. Graining



River Cherry (RC)

Artisan Walnut (AW)

Henna Walnut (HNW)

Weathered Ash (WTA) Veneer*, TFL, HPL, Seating*

