



# CONTEMPORARY & OH SO COMFORTABLE.

The flexibility to accommodate today's ever-changing spaces coupled with clean styling and an unexpected, enjoyable sit make Isla the go-to lounge solution.

Create conversation settings, private areas, or anything in between by mixing Isla's components to fit the space and needs of the environment. Select from armless, 1-arm, or 2-arm club chairs, settees, and sofas. Mix it up with armless swivels or angled settees to foster conversation. Add on ottomans, benches, bistro tables, and freestanding or ganging tables to create a cohesive and functional gathering spot. Optional powder-coated metal legs and arm caps of wood or solid surface are perfect for high-traffic areas, while power and data options keep everyone working on-the-go.

Our Isla Collection is responsible too. It considers the environment by using renewable and recyclable materials, allowing it to achieve indoor air quality and BIFMA level® certifications, and complies with the mechanical standards that focus on safety and durability to meet BIFMA Compliant® certification.










## Collective Usability.

Isla lounge combines modern lines and expansive functionality through a complete collection of freestanding and modular lounge components that seamlessly configure and reconfigure to create reception areas, private nooks, and open plan, shared environments.



Use bistro/stadium tables to provide multi-layer seating. Add power and data ports to keep users connected. Specify arm caps for high-traffic areas. The options abound.




## Bring The Workplace Together.

Isla's strength is in the flexibility and broad range of usage. Outfit a private office with soft seating. Connect a team to foster productivity. Delineate space in collaborative areas. Create a small meeting or huddle spot. Or simply add extra seating, and comfort, to shared spaces.

# Enhance Your Space with Cush Pillows.

The perfect pillow can help to make any lounge a little more stylish, a private nook a little cozier, and the overall room a little brighter.













With options like Armless Club Chairs that swivel, Angled Settees that gang, Bistro/Stadium Tables, and more, it's simple to create spaces that give employees comfort while brainstorming, collaborating, touching down, or simply working on their own.

Add tablet arms, ottomans, pouffes, stools, and marker boards to provide a fully functioning space that keeps employees productive and business moving.



## Statement of Line



Club Chair. 2 Arms: 379

Armless: 379N

Single Bench

378SB

Ganging End Table

with Two Legs

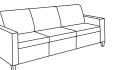
378-1626EGT

378-2226EGT





Settee. 2 Arms: 3792



Club Chair, 1 Arm Sofa. 2 Arms: 3793



Settee. 1 Arm 3792L & 3792R



Sofa. 1 Arm 3793L & 3793R

Corner Unit

379-90C



Armless: 379NS



Settee, Armless: 3792N



45° Angled Settee, Armless: 3792-45C

379L & 379R



Sofa, Armless 3793N



Double Bench Single Ottoman 3782DB 379SO



Double Ottoman



Ganging Lamp Table 378-2226GT



3792DO

Ganging 90° Corner Table with One Leg 378-9026CGT



Ganging 45° Corner Table 378-4526CGT



Ganging 22.5° Corner Table 378-2226CGT



End Table with Legs 378-1626ET



Lamp Table 378-2226ET

Ganging End Table

378-1626GT



Magazine Table 378-2626MT



for Arm or Armless Units



**Power Options** for Seating and Tables



Bistro/Stadium Table



Purse Hook for for Settees and Sofas Bistro/Stadium Tables



with Cush Pillows.

### Solid Surfaces



Pebble Beach (PE)





Tundra (TN) Solid Surface



Solid Surface

Details & Options



Cap It Off: Arms can be fully upholstered or accented with solid wood or solid surface arm caps.



Power Up: All chair components can be specified with ports that include one electrical and two USB charging ports. Specify black or aluminum in left arm, right arm, or left front location.



Work Away: Pivoting tablets in melamine, veneer, or solid surface are available on task arms to keep you working on-the-go. Specify left or right arm.



More Power: All tables have an optional aluminum port with one electrical and two USB charging ports.

Oak Riftwood (ORW)

Veneer, TFL, HPL, Seating

Williamsburg Cherry (WC) Harvest Walnut (HW)

Kirsche (KHE)

Dark Cherry (DC)

Pinnacle Walnut (PNW) Golden Cherry (GC)



Personalized Look: Contrasting fabrics help to create a




Connect: All chair components ship with high grade, metal ganging brackets installed. The unique design slides together and holds tight until released by simply lifting up on the receiving chair unit. Don't want to gang units together? No problem. Each ganging bracket pivots and

### Finishes + Laminates

Natural Marrone (NTM)

TEL. HPL. Seating















Smoky Brown Pear (SBP) Asian Night (AS)

Fashion Grev (FHG)





Sugar Maple (SM)

Studio Teak (TK)

Veneer TEL HPL Seating

TFL, HPL



Florence Walnut (FLW) Dark Forest Walnut (DFW) Espresso (EW/EF)

Black (BL)

TFL, HPL, Seating



Portico Teak (PTK)









Mahogany Walnut (MW) Henna Walnut (HNW)



Weathered Ash (WTA)

\* Finish is Low Sheen

TFL, HPL, Seating

Designer White (WH)

