



TRADITIONAL SPLENDOR.

Traditional casegoods inspired by classic themes bring refined elegance to prominent work environments. Use Arlington where first impressions matter and value is a must.

Finely crafted with walnut and cherry veneers that feature our UVAdvantage topcoat, Arlington ensures quality and expert craftsmanship with stately components and configurations that support today's active workspace functions.

Now with the addition of height adjustable models, as well as Wilmington base and decorative molding options, an expansion of pulls, and a broadened range of finish options, creating a distinguished look from offices to meeting spaces just got easier.

Arlington is responsible too. It considers the environment by using renewable and recyclable materials, allowing it to achieve indoor air quality and BIFMA level® certifications, and complies with the mechanical standards that focus on safety and durability to meet BIFMA Compliant® certification.









Craftsmanship + Timeless Design.

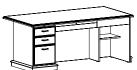
Arlington exudes traditional confidence with a timeless style and the right mix of options to fit your needs.

Select from a variety of table, double, and single pedestal desks, returns, bridges, and credenzas, available in height adjustable models, as well as bookcases, hutches, and more to create stately, yet functional settings. Add Arlington or Wilmington base and decorative molding, a brass or aluminum pull, and one of our select cherry or walnut veneers to personalize your look.

Statement of Line:

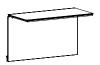


Double Ped Desks

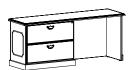


Single Ped Desks





Bridges



Kneespace, Storage, and Single Ped Credenzas



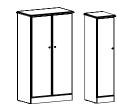
Surface Mount and Wall Mount Hutches



Filing



Bookcases



Wardrobe/Storage



Computer Desks with Hutches







Glass Marker Boards



Conference and Circular Tables

Height Adjustable (HA) Units



HA Double Ped Desks



HA Single Ped Desks



HA & Stationary Returns HA Bridges



Accessories and Wire Management

Tackboards + Tasklights







Tackboards

Tasklights

Accessories

Keyboard Accessories



Power Options











Details & Options:



All desk pedestals include an extendable pullout writing shelf that expands worksurface area for immediate tasks at hand.



File drawers feature heavy-duty full extension slides. Desks feature central locking which locks all desk drawers with the turn of one key.



Route cables away from desktops for clutter free worksurfaces. Grommets are standard in back panels of returns, bridges, credenzas, and hutch units.



Applicable STS units come standard with an up/down switch or an optional advanced switch with Bluetooth capabilities, memory, and more!

Surface Materials:

Veneer and Laminate Options



Veneer, HPL





Henna Walnut (HNW)



Veneer, HPL





Columbian Walnut (CO) Veneer, HPL



Legacy Walnut (LW)



Dark Forest Walnut (DFW)



Veneer





Drawer & Door Pulls Edge



Arlington (R)

Arlington A (ARA)



Arlington B (ARB) Antique Brass - 5 1/4"



Jefferson (JEF) Antique Brass - 5 1/4"



Veneer, HPL

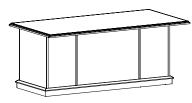
Wilmington (WLM) Antique Brass - 5 1/4"



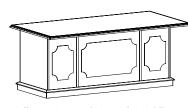
Liberty (ALB)

Base & Decorative Molding

Antique Brass - 5 1/4"



No Decorative Molding



Arlington Base and Decorative Molding

