PRICING EFFECTIVE MAY 13, 2024 S C C 

Indiana FURNITURE Being over a century old hasn't slowed us down! Sure, we are still the reliable, ethical company that was born in southern Indiana, steeped in quality, craftsmanship, and service. But have you seen our latest introductions? We are making a splash with design and challenging the concept of modern offices. Go ahead. Take a look. You know you want to.

### **Our Pledge to People + Our Planet.**

We've been making wood furniture longer than just about anyone...and we want to be doing so for a long time to come. That's a large part of why we take a stewardship approach to our resources. We believe that environmental sustainability and business profits need not be mutually exclusive. They can and should exist side by side in a mutually beneficial relationship. And for more than a century, we've been showing how it's done.

We've proven our commitment to a sustainable future by supporting the standards and programs that protect our home planet and human health. Whether it's local sourcing, reducing contaminants, implementing wellness and safety programs, or diverting waste from landfills, social responsibility is a part of every decision we make at Indiana Furniture.

One of the surest ways to reduce our impact on the planet is to make and buy things that last. And this one's a natural for us. Our products are made with craftsmanship and attention to detail that are a part of our more than a century-long legacy in wood manufacturing. And our products are backed by our 12-year warranty, which facilitates maintenance, servicing and reassembly.

All of our product lines:

- Are manufactured and assembled in the USA,
- Meet or exceed Indoor Air quality standards\*,
- Meet or exceed BIFMA level® Sustainability standards and certification\*,
- Conform to the BIFMA Compliance standards\*,
- Comply with TSCA Title VI (CARB) standards,
- and can contribute to U.S. Green Building's LEED Program.

To learn more, simply go to www.IndianaFurniture.com/resources.



### **Ease of Specification**

Whether you're looking to specify your office spaces or simply to visualize them in the options and surface materials you are desiring, we make it easy. You can find the entire Indiana Furniture portfolio on the following third-party, space-planning platforms.









ProjectMatrix

### SIN 33721

# Indiana

### MT JEFFERSO **RECEPTION UNITS (4600 SERIES)**

Jefferson echoes history and creates a timeless foundation for today's sophisticated work place. Finely crafted in select solids with Walnut and Cherry veneers, the tailored details of this collection accentuate our expert craftsmanship and perfect attention to detail.

Jefferson forges traditional styling with modern sensibility with new Height Adjustable options and coordinating reception models, allowing the premium feel and flexibility of Jefferson to easily function throughout entire facilities.

### CONSTRUCTION

Jefferson features a Veneer chassis with your choice of a Veneer or HPL top. Units ship assembled unless otherwise noted.

### VENEER

- · Choose from premium or select veneer on exposed surfaces in American Black Walnut or Cherry species in bookmatched veneer faces
- · Veneers are carefully selected and matched to assure proper balance and consistency

### TOPS

- Veneer tops offer a 5-ply balanced construction, 13/16" thick with solid hardwood mitered rims
- High Pressure Laminate (HPL) tops offer a 3-ply balanced construction. 1<sup>3</sup>/<sub>16</sub>" thick with solid hardwood mitered rims
- Grain direction runs left-to-right unless otherwise noted
- All Jefferson tops are standard with the Jefferson edge profile (C2), unless otherwise noted.



### CHASSIS

- Chassis is securely fastened using high quality European fastening systems, heavy-duty, 16-gauge joining brackets and wood dowels to assure maximum strength
- · Bases are solid hardwood with mitered corners
- · All units have finished veneer backs
- Construction offers tight tolerances and long term durability
- · All units equipped with heavy-duty, adjustable glides to ensure proper leveling and compensate for uneven floors Vertical grain direction on chassis

### DRAWERS

- · Drawer fronts standard with bookmatched veneer faces
- Fronts are 3-ply construction and <sup>3</sup>/<sub>4</sub>" thick
- Drawer interiors are dovetail, wood constructed with 7/16"
- hardwood sides and backs and 5/32" thick hardboard bottoms · All drawers feature full extension, progressive action slides with
- precision steel ball bearings Box and file drawers are tested for 100lb capacity
- All suspensions have a limited lifetime warranty
- Optional soft close is available on center, box, and file drawers, unless otherwise noted (see option details); File drawers with the soft close option feature front-to-back filing.

### FILING

- All file drawers are standard with filing systems designed to accommodate a variety of filing requirements
- Optional soft close on box and file drawers allows front-to-back filing in file drawer

### FILING (CONT)

- Legal width file drawers provide legal filing front to back, and letter or legal filing side to side
- Letter width file drawers provide letter filing front to back, and letter or legal filing side to side

### LOCKING

- · Central locking is standard on all desks; one key in the lock cylinder locks all drawers in the desk
- Pedestal locking for credenzas and returns
- · Lock core color will coordinate with pull selection (brass pulls will have black cores, while aluminum pulls will have silver cores)
- · Removable lock cylinders allow for units to be re-keyed at a later date if required
- Units are shipped randomly keyed as standard. Keyed alike units available upon request at no additional charge.

### CORD MANAGEMENT

- Grommets may be ordered in the tops of desks, returns, bridges, and credenzas
- See all grommet options and locations
- Wire Managers available for additional cord management; See <u>Accessories</u>

### INTERIOR DRAWER DIMENSIONS


<b>Models</b> 46-2472RCR 46-2448RPD2R	46-2466RCL 46-2472RCL	46-2466RCR	46-2448RPD2L
Drawers	w	L	D
File	12¾"	167⁄32"	829/32"
Models			
46-3672RPD1L	46-3672RPD1R		
Drawers	w	L	D
Box	15¾"	19¾"	3 <sup>2</sup> <sup>1</sup> / <sub>32</sub> "
File	15¾"	25¾"	8 <sup>29</sup> / <sub>32</sub> "
Center	25¾"	19¾"	127/32"
Models			
46-3066RPD1L	46-3066RPD1R		
Drawers	w	L	D
Box	123⁄8"	19¾"	3 <sup>21</sup> / <sub>32</sub> "
File	12¾"	25¾"	8 <sup>29</sup> / <sub>32</sub> "
Center	227⁄8"	19¾"	127/32"

### Indiana FURNITURE

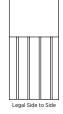


### FILING CAPABILITIES



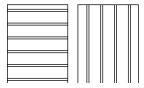






Drawers with Dimensions: 123/8"W x 253/4"L

Drawers with Dimensions: 123/8"W x 167/32"L



HOW TO ORDER EXA	٩MP	LES	
<b>RECEPTION L-UNIT</b>			
46-3672RPD1L	1	Premium or Standard Veneer	W
		Top Material	Ρ
		Finish/Color	GC
		Pull	ARA
		No Molding	-
		Drawer Track	SOFT
		Top Grommet Loc./Color	GC/BLK
		Flip Down Center Drawer	LFD
		Tackboard/Fabric	CF Stinson
			Nikko Beach
46-2448RPD2R	1	Premium or Standard Veneer	W
		Top Material	Р
		Finish/Color	GC
		Pull	ARA
		No Molding	-
		Drawer Track	SOFT
		Top Grommet Loc./Color	GC/BLK

### PREMIUM AND STANDARD VENEER (W) OPTIONS

The multi-step, finish process used by Indiana Furniture provides years of lasting beauty. High quality finish materials offer distinctive grain clarity, superior resistance to normal wear, and easy maintenance. Wood veneer tops are shipped standard with satin sheen finish.

AW	Artisan Walnut	LW	Legacy Walnut
CO	Columbian Walnut	MW	Mahogany Walnut
DC	Dark Cherry	MTS	Metropolis Sky**
DFW	Dark Forest Walnut	PNW	Pinnacle Walnut**
EW	Espresso	SCH	Select Cherry
GC	Golden Cherry	SKC	Shaker Cherry
HW	Harvest Walnut	WC	Williamsburg Cherry
HNW	Henna Walnut**		

\*\* Available in Standard Veneer Only

### HPL (P) TOP OPTIONS

### WOODGRAIN

Columbian Walnut	PNW	Pinnacle Walnut
Espresso	SCH	Select Cherry
Golden Cherry	SKC	Shaker Cherry
Mahogany Walnut	WC	Williamsburg Cherry
	Espresso Golden Cherry	Espresso SCH Golden Cherry SKC

### DRAWER AND DOOR PULL OPTIONS

Units with doors and drawers will feature coordinating pulls however door and drawer pulls cannot be intermixed.

ARA Arlington A, Antique Brass ARB Arlington B, Antique Brass WLM Wilmington, Antique Brass JEF Jefferson, Antique Brass ALB Liberty, Aluminum







Antique Brass - 51/4"

Wilmington (WLM)







### DRAWER TRACK OPTIONS

Soft close tracks are available on center, tray, box, and file drawers in Jefferson. Soft close drawer tracks have many benefits including reduced stress on the unit, extends the life of the drawer, and ensures a gentle close so fingers don't accidentally get hurt. File drawers with the soft close option feature front-to-back filing. Must specify when ordering.

### Pricing is per Drawer, not per Model/Unit

SFTCL Soft Close Drawer Track

34

\$



### LOCKING FLIP DOWN CENTER DRAWER

Single and double pedestal desks and kneespace credenzas standard with a center drawer have an optional central locking, keyboard flip down drawer. Drawer front is wood veneer with laminate drawer interior.

LFD Locking Flip Down Front Center Drawer \$ 82

### MOLDING OPTIONS

All standard, height adjustable, and reception units ship with decorative pencil molding. If you do not want molding, please specify "NO MOLDING" when ordering each model.

Modular components come standard with no molding. To accommodate for flush ends, molding is offered as an option. Specify one of the following codes when ordering.

STD	No Molding	\$ Std
MR46R1	Molding on Right Side Only	\$ 85
MR46L1	Molding on Left Side Only	\$ 85
M46LR	Molding on Both Right and Left Sides	\$ 170
Note: Left or	right is determined when facing the front of the unit.	

### WORKSURFACE GROMMETS FOR RECEPTION

GC	Grommet, Center; Must Specify Black (BLK) or Silver (SLV)	\$ 52
GL	Grommet, Left; Must Specify Black (BLK) or Silver (SLV)	\$ 52
GR	Grommet, Right; Must Specify Black (BLK) or Silver (SLV)	\$ 52

Verify Grommet Option is available on the model(s) you are specifying using the location.

Grommets may be ordered in non-standard locations. Call Customer Service to assist with specification. Note additional charges and lead times may apply.

Multiple locations may be selected.

### Models



GL/GR: Located 6" from sides and 31¾" from user side GC: 31¾" from user side

### Models

#### 



GL/GR: Located 6" from sides and 26%" from user side GC: 26%" from user side

### Models

46-2448RPD2L	46-2448RPD	2R 46-2448RUF
46-2472RCL	46-2472RCR	46-2466RCL
· · ·	G	/GP: Located 6" from s

 A6-2466RCL
 46-2466RCR

 GL/GR:
 Located 6" from sides and 19"

46-2442RUF

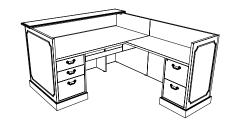
GL GC

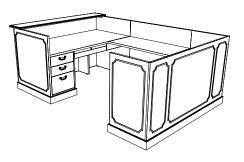
from user

GC: 19" from user side

### **CERTIFICATIONS & COMPLIANCE**

- · Intertek Sustainability Certified
- BIFMA level® Certified
- BIFMA Compliant Certified
- TSCA Title VI (formerly CARB) Compliance
- US Green Building's LEED Contribution

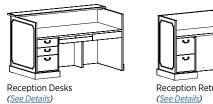








### **Reception Units**



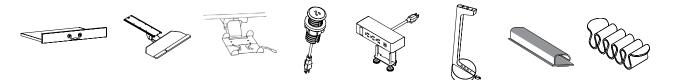






**Reception Credenzas** (See Details)

### Kneespace Options, Wire Management + Accessories



### **Tackboards**



### SIN 33721 JEFFERSON<sup>TM</sup> RECEPTION UNITS (4600 SERIES)

#### Item

SINGLE PED RECEPTION DESK BOX/BOX/FILE



Shown as Left



Approach Side Shown with Decorative Molding and Optional No Molding

Must Specify (in this order): Model # Premium or Standard Veneer Top Material Finish/Color Pull No Molding Drawer Track Top Grommet Location/Color Flip Down Center Drawer Tackboard/Fabric

Model No.		Width	Depth	Height	к	R	Ship Wt	Cubic Ft	List Price
Left Ped	Right Ped								
46-3672RPD1L	46-3672RPD1R	74	39	42	28¼	-	374	76.3	W/P\$ 8254
Worksurface 70W	/ x 34%6D; Legal Ped								PV\$ 9245
46-3066RPD1L	46-3066RPD1R	68	33	42	25¼	-	327	59.9	W/P\$ 7545
Worksurface 64V	V x 28%6D: Letter Ped								PV\$ 8453

### Description

•

- Standard with: Transaction Surface Profiled on All Sides, Rectangle User Surface with Square Profile, Base Molding on All Sides, Decorative Molding on Approach and Both Sides, Central Locking Center Drawer, Box/Box/File Ped, Left-to-Right Grain Direction on Top, and Dovetail Wood Drawer Construction
  - Chassis Available with Premium Veneer (PV) or Standard Veneer (W); Must Specify
- Top/Transaction Available with Premium/Standard Veneer (PV/W) or HPL (P); Must Specify
- Lock Core Color will Coordinate with Pull Selection (Brass Pull with Black Lock, Silver Pull with Silver Lock)
- Additional Options: No Decorative Molding (Specify NO MOLDING); Keyboard Flip Down Center Drawer (See Center Drawer Options); Factory-Installed Tackboard (See Tackboards); Soft Close Drawer Closure (See Soft Close Options); Top Grommet Options (See Grommet Options); Wire Management + Accessories (Sold Separately; See Accessories)

Left Ped	Right Ped									
46-2448RPD2L	46-2448RPD2R	48	24	401/8	28¼	-	195	33.3	W/P\$	5520
Worksurface 46¼V	V x 215%D								PV\$	6183

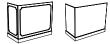
### Description

- Standard with: Rectangle Top with Square Profile, Base Molding on All Sides, Decorative Molding on Approach and Side, Locking File/File Ped, Front-To-Back Grain Direction on Top, and Dovetail Wood Drawer Construction
- Chassis Available with Premium Veneer (PV) or Standard Veneer (W); Must Specify
- Top Available with Premium/Standard Veneer (PV/W) or HPL (P); Must Specify
- Additional Options: No Decorative Molding (Specify NO MOLDING); Keyboard Flip Down Center Drawer (See Center Drawer Options); Keyboard Flip Down Center Drawer (See Center Drawer Options); Soft Close Drawer Closure (See Soft Close Options); Top Grommet Options (See Grommet Options); Kneespace Options (Sold Separately, See Units), Wire Management + Accessories (Sold Separately; See Accessories)



RECEPTION RETURN FILE/FILE

Shown as Left



Approach Side Shown with Decorative Molding and Optional No Molding

Must Specify (in this order): Model # Premium or Standard Veneer Top Material Finish/Color Pull No Molding Drawer Track Top Grommet Location/Color Kneespace Options

## JEFFERSON<sup>TM</sup> RECEPTION UNITS (4600 SERIES)

ltem	Model No.	Width	Depth	Height	к	R	Ship Wt	Cubic Ft	List Price
RECEPTION BRIDGE	46-2448RUF Worksurface 48W x 22%D	48	24	407⁄8	48	-	116	7.3	W/P\$ 2520 PV\$ 2821
	46-2442RUF Worksurface 42W x 22½D	42	24	40%	42	-	104	6.3	W/P\$ 2373 PV\$ 2659

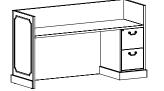
Description

- Standard With: Rectangle Top with Square Profile, Front-to-Back Grain Direction on Top, and Hinged Back
  Panel
- Chassis Available with Premium Veneer (PV) or Standard Veneer (W); Must Specify
- Top Available with Premium/Standard Veneer (PV/W) or HPL (P); Must Specify
- Additional Options: No Decorative Molding (Specify NO MOLDING); Top Grommet Options (See Grommet Options); Wire Management + Accessories (Sold Separately; See Accessories)

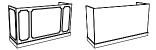


Approach Side Shown with Decorative Molding and Optional No Molding

SINGLE PED RECEPTION CREDENZA	Lef
FILE/FILE	46-



Shown as Right



Approach Side Shown with Decorative Molding and Optional No Molding

Must Specify (in this order): Model # Premium or Standard Veneer Top Material Finish/Color Pull Back Panel Grommet Color No Molding Drawer Track Top Grommet Location/Color

A	Left Ped	Right Ped									
	46-2472RCL	46-2472RCR	72	24	401/8	321⁄4	-	264	46.8	W/P\$	6612
	Worksurface 70W	' x 22D; Legal Ped								PV\$	7405
	46-2466RCL	46-2466RCR	66	24	401/8	26¼	-	249	43.0	W/P\$	6509
	Worksurface 64W	' x 22D; Letter Ped								PV\$	7291

### Description

- Standard with: Rectangle Top with Square Profile, Base Molding on All Sides, Decorative Molding on Approach and Both Sides, Locking File/File Ped, Left-to-Right Grain Direction on Top, and Dovetail Wood Drawer Construction
- Chassis Available with Premium Veneer (PV) or Standard Veneer (W); Must Specify
- Top Available with Premium/Standard Veneer (PV/W) or HPL (P); Must Specify
- Lock Core Color will Coordinate with Pull Selection (Brass Pull with Black Lock, Silver Pull with Silver Lock)
- Additional Options: No Decorative Molding (Specify NO MOLDING); Soft Close Drawer Closure (See Soft Close Options); Top Grommet Options (See Grommet Options); Wire Management + Accessories (Sold Separately; See Accessories)

### iana URNITURE

### SIN 33721 **М**ТМ **JEFFERSO TACKBOARDS + KNEESPACE OPTIONS**

**RECEPTION DESK TACKBOARDS** 9" H

DS							GRADE	S			
	Model #	For Units:	COM YDG	COM, 1, 2, or 3	4	5	6	7	8	9	
	TB-6172	72"	2.25	\$ 256	569	715	864	1075	1296	1552	1
	TB-6166	66"	2.00	\$ 232	510	640	772	960	1156	1384	1

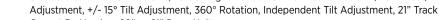
Must Specify (in this order): Model # Fabric Vendor, Pattern, and Color

### Description

• Coordinates with Reception Desks

Factory Installed

Ship Cubic Model No. Width Height List Price Item Depth Wt Ft 46-2410FD 15¾ 2.0 24 31⁄16 12 W\$ 988 PV\$ 1106 Description Flip Down Front Available with Premium Veneer (PV) or Standard Veneer (W); Must Specify • Must Specify (in this order): Does Not Feature Soft Close Hinges • Model # Use on Any Open Kneespace 24" or Larger Premium or Standard Veneer **Options: Specify & Add** Pull Factory Installed Factory Installed - Must Specify \$ 208 ARTICULATING KEYBOARD 01-KB2CC 25 101/2 41/2 16 1.4 \$ 832 CORNER PLATFORM Description • Standard With: 25" Cut Corner Platform, +/- 15° Tilt Adjustment, 360 Rotation, 21" Track, Independent Tilt Adjustment, 7" Locking Height Adjustment • Keyboard and Mouse on Same Level · Single Palm Rest for Both Left and Right Hands • Works with 17"+ Diagonal Work Surface Must Specify (in this order): Model # • Cannot Be Used on 20" or 21" Deep Unit Factory Installed • Not Available with Optional Center Grommet **KEYBOARD MECHANISM** 01-KB3 9 17 6 13 1.0 914 \$ WITH KEYBOARD CLAMP Description • Standard With: 18.75" Platform, Left or Right Handed Swivel Mouse Platform, Palm Rest, 7" Locking Height



• Cannot Be Used on 20" or 21" Deep Unit

· Not Available with Optional Center Grommet

10 1849 1648

KEYBOARD FLIP DOWN	
CENTER DRAWER	

### Indiana FURNITURE

Must Specify (in this order):

Model # Factory Installed

## JEFFERSON<sup>TM</sup> KNEESPACE + POWER OPTIONS

ltem	Model No.		Width	Depth	Height	Ship Wt	Cubic Ft	Li	st Price
ROUND GROMMET COVER	01-GRMTBK	Black	21/25	21/25	-	1	0.1	\$	11
	01-GRMTSL	Silver							
	Description								
OPEN MARKET ONLY (SILVER)	<ul> <li>2<sup>2</sup>/<sub>2</sub>s" (60mm) Rou</li> <li>Field Installed</li> </ul>	nd Grommet Cover							

SINGLE POWER SAND DOLLAR	01-SAND60PW	White	3	3	4	1	0.2	\$ 98
(°°)	01-SAND60PB	Black						
	01-SAND60PS	Silver						
	Description							
Ø	<ul><li>Unit is 2" Diameter;</li><li>6' Cord</li></ul>		ound Gromm	net				
	Single Power Outlet							

DOUBLE USB SAND DOLLAR	01-SAND60UW	White	3	3	4	1	0.2	\$ 277
	01-SAND60UB	Black						
	01-SAND60US	Silver						

Description

• Unit is 2" Diameter; Mounts in 60mm Round Grommet

• 6' Cord

Dual USB Outlets

## JEFFERSON<sup>TM</sup> GROMMET/POWER/DATA ACCESSORIES

Item	Model No.		Width	Depth	Height	Ship Wt	Cubic Ft	List Price
DUO BEZEL CLAMP NEMA PLUG	01-DUOCLAMPW	White	51⁄2	3	7	1	0.2	\$ 572
	01-DUOCLAMPB	Black						
	01-DUOCLAMPS	Silver						
B 20 22	Description							
	<ul> <li>Standard with: Two F</li> <li>Clamps to Top and F</li> <li>Independent USB Ci</li> <li>All Mounting Hardway</li> </ul>	eatures Silver Met rcuit Controllers D	al Trim		o Each Pos	st		
	<ul><li>All Mounting Hardwa</li><li>FCC Part 15A and UL</li></ul>		rizontal and	Vertical A	pplications	5		

TRIO BEZEL CLAMP NEMA PLUG



Description							
01-TRIOCLAMPS	Silver						
01-TRIOCLAMPB	Black						
01-TRIOCLAMPW	White	8	3	7	1	0.2	\$ 671

- Standard with: Three (3) Power Outlets, Two (2) USB Ports, One (1) Open Data, 10' Cord
- Clamps to Top and Features Silver Metal Trim
- Independent USB Circuit Controllers Deliver up to 2.1 Amps to Each Post
- HDMI, VGA, or RJ45 Accessories Sold Separately (See Below)
- All Mounting Hardware Included
- FCC Part 15A and UL Approved for Horizontal and Vertical Applications

TRIO VGA DATA PORT ACCESSORY	01-LCOMVGA	-	-	-	1	0.2	\$ 121
	Description <ul> <li>VGA Port for Trio Bezel Units</li> </ul>						
TRIO HDMI DATA PORT ACCESSORY	01-LCOMHDMI		-	-	1	0.2	\$ 166
0.5	Description <ul> <li>HDMI Port for Trio Bezel Units</li> </ul>						
OPEN MARKET ONLY							
TRIO RJ45 DATA PORT ACCESSORY	01-LCOMRJ45	-	-	-	1	0.2	\$ 79
	<b>Description</b> • RJ45 Port for Trio Bezel Units						

### Indiana FURNITURE

### SIN 33721 **JEFFERSON**<sup>™</sup> **ACCESSORIES**

ltem	Model No.	Width	Depth	Height	Ship Wt	Cubic Ft		List Price
VESTA POWER CENTER	01-PDCTR	10¾	12	28¼	14	2.5	\$	1776
	Description							
	Top Includes One (1) Powe	r Outlet, Two (2) USB Por	ts and On	e (1) USB(	Port: Ba	se Includes T	hree	

- (3) Outlet Available in White
- 120" Power Cord

- Built with Weight Distribution for Optimal Stability
- Base is 5" Tall

POWER STRIP	01-PRSP	9	2	2	1	-	\$ 205
	Description						
	Four (4) Outlets						
l <i>ee</i>	Two (2) Phone Jacks						
Č.	Rocker Switch						
<b>1</b>	Black Plastic						
	Suitable for Surface or Recessed Mounting						
	13 Amp Circuit Breaker						
	10' Power Cord						
	Two (2) 14 ft. Phone Hook Up Cords						
	<ul> <li>UL and CSA Recognized</li> </ul>						
	<ul> <li>Item will ship via UPS only</li> </ul>						

HEIGHT ADJUSTABLE WORKSTATION	01-S2SBLK Black	351/2	25	6-22	49	6.5	\$ 1503



### Description

• Height Adjustable

- Weight Capacity: 35lbs
- One-Handed Operation; Platforms Move Simultaneously
- Keyboard Platform: 10½"D x 26<sup>4</sup>/<sub>5</sub>"W
- Worksurface: 21"D x 35½"W
- Can be Used on Worksurface 24"D x 35"W

## JEFFERSON<sup>TM</sup> ACCESSORIES

ltem	Model No.		Width	Depth	Height	Ship Wt	Cubic Ft	List Pric	
LINK 360 CABLE MANAGER	01-0251LINKSLV	Silver	5 <sup>3</sup> ⁄16	3%16	30-51	4	3.0	\$	390
	01-0251LINKBLK	Black	53/16	3%16	30-51	4	3.0	\$	353

### Description

• Kit Includes: 50 Link 360<sup>™</sup> elements, One (1) Quad Connector, One (1) Dumbbell Connector, One (1) Foot Assembly with Two (2) Magnetic Clips

• Can Be Used For Height-Adjustable Mechanisms Up To 51" or Free-Standing Use

WIRE MANAGEMENT CHANNEL	01-WMGR4	16	11⁄2	1	1	-	\$ 116
	Description						
	<ul> <li>Set of Four (4) Black Plastic W</li> <li>Snap Lock Channel</li> <li>Attaches with Adhesive Strips</li> <li>Ships via UPS Only</li> </ul>	fire Management Char	nnels				

WIRE CHANNEL	01-32125	24	1 %	1	.25	0.3	\$ 106
	<ul> <li>Description</li> <li>Available in Black</li> <li>Channels Attach with Two (2) Double-Side</li> <li>Open J Channel for Easy Storage of Cables</li> </ul>		ation Tape				

5¾

21%

\_

\_

\_



### Description

01-WMGRCB

• Under Surface Wire Management

Black

17

\$

### **ORDERING INFORMATION**

All orders should be emailed to **neworders@indianafurniture.com**. Orders can be faxed to 812-482-9035 or mailed to:

Indiana Furniture P.O. Box 270, 1919 Hospitality Dr., Ste. A Jasper, IN 47547-0270

### **ORDER PROCEDURE**

All orders must include purchase order number, billing address, ship-to address and phone number, and any special instructions.

When ordering casegoods or tables, give complete quantity, model number, finish and any other options.

When ordering seating, give complete quantity, model number, finish, fabric and any other options.

Within each series, an example of "How to Order" is illustrated at the beginning of each series section. For further clarification of order procedure, contact Customer Service.

### PRICING

All prices shown are suggested retail prices F.O.B. Point of Origin, freight prepaid and allowed to one continental US destination. Prices, specifications and materials are subject to change without notice. Possession and/or distribution of this price list does not in itself constitute an offer to sell. Orders can be received only from authorized Indiana Furniture dealers. Orders will be billed at prices prevailing at time of shipment, unless acknowledged prior to the effective date of the price change, in which case billing will be at the price acknowledged.

### ACKNOWLEDGMENT

All orders will be acknowledged promptly, showing how the order was entered, its approximate shipping date and other pertinent information. This acknowledgment is the final agreement between the customer and Indiana Furniture and is the exclusive statement of the terms thereof. Please examine this acknowledgment carefully and advise Indiana Furniture immediately of any discrepancies. Note: Shipping fees will not be listed on the acknowledgment.

### **BUYER'S OBLIGATION: RIGHTS OF SELLER**

If Indiana Furniture shall at any time doubt Buyer's financial responsibility, Indiana Furniture may decline to make shipments hereunder except upon receipt of cash payment in advance or security or other proof of responsibility satisfactory to Indiana Furniture. If buyer fails in any way to fulfill the terms and conditions set forth herein, Indiana Furniture may defer shipments until such default is corrected. Remedies provided herein shall be in addition to, and not in lieu of other remedies. Buyer agrees to abide by payment terms as listed on invoice. Buyer shall pay all reasonable costs and expenses, including attorney and collection fees, and late fees, incurred by Seller in connection with any amounts due for goods ordered.

### CANCELLATIONS AND CHANGES

Due to immediate production on build-to-order items, all orders are considered firm and are not subject to cancellation or change without approval from Indiana Furniture. All approved changes are subject to additional charges and revised lead times.

### PRODUCT DESIGN AND SPECIFICATION CHANGES

Indiana Furniture reserves the right to make changes in design and construction or discontinue products without prior notice.

### **REPAIR CHARGES**

Indiana Furniture will only pay repair charges if Customer Service gives prior written authorization. No repair charge will be paid without advance approval at which time you will be issued a repair authorization number that will allow you to invoice Indiana Furniture for the completed work.

#### WAREHOUSE STORAGE CHARGES

If a shipment is held beyond 14 calendar days at your request, **a .084% per calendar day** (2.52% per month) storage charge will be assessed. The effective date will be 14 calendar days after the acknowledged ship date. Further, the prices applied to the order will be those in effect at the time of shipment.

### DAMAGED MERCHANDISE

The consignee is responsible for filing claims with the carrier for damage and shortages. Claims for both obvious and concealed damage must be filed within 15 calendar days, and the damaged merchandise must not have been moved from the original receiving location. All damaged merchandise, including the carrier or by an Indiana Furniture Sales Representative. Indiana Furniture reserves the right to select the most cost effective way to repair or replace the damaged tiem. Once you have notified the carrier, please contact Customer Service for further assistance.

### GENERAL INFORMATION + CONDITIONS OF SALE

**Obvious Damage/Missing Cartons** — Do not refuse merchandise damaged in transit. Indiana Furniture recommends the consignee inspect all merchandise upon arrival. If a shipment is received damaged or short, note all information on carrier's copy and your copy of freight bill and delivery receipt. Notify the delivering carrier and file a claim immediately. Pending the results of your claim, either Indiana Furniture or the carrier will cover 100% of the cost to repair or replace the damaged or missing item.

**Concealed Damage** — If concealed damage is discovered, notify the delivering carrier at once and request an inspection. This must be done within 15 calendar days of delivery. If the carrier will not perform the inspection, you should prepare an affidavit that you contacted them, noting the time and date, and that they failed to comply with your request. This, along with the other papers in your possession, will support the claim. Pending the results of your claim, the cost to repair or replace the item will be covered  $\frac{1}{3}$  by the carrier and  $\frac{2}{3}$  by Indiana Furniture for shipments less than a full truckload and 100% by Indiana Furniture for shipments of full truck loads.

#### **RETURN MERCHANDISE**

Merchandise will not be accepted for return without a RGA (Return Goods Authorization) issued by Indiana Furniture. We will consider issuing RGA's for the following reasons:

- 1. Manufacturing defect (inspected by Indiana Furniture representative)
- 2. Indiana Furniture order processing error
- 3. Shipping error
- 4. Mis-marked cartons
- 5. Duplicated shipments

If you have any questions as to whether your reason for return qualifies for consideration, please contact your Customer Service Representative. Merchandise must be returned within 60 days of the RGA issued date, or within 60 days upon receipt of replacement product to receive credit. Returns due to mis-marked cartons must also be returned in the original cartoning, with shipping labels intact, to receive credit.

All merchandise being returned must be properly packed and protected to ensure no further damage is incurred during transportation back to an Indiana Furniture facility. Upon receipt, all returned merchandise will be thoroughly inspected and the results compared to the reason for return stated on the RGA. Any discrepancies, such as additional damage, signs of usage, missing parts, etc., will result in an adjustment to the amount of credit issued.

### **DELIVERY AND FREIGHT CHARGES**

All shipments are F.O.B. Point of Origin, Jasper, IN, freight prepaid and allowed dock to dock on 53' trailer. Ownership and responsibility of the merchandise becomes that of the buyer upon delivery to the freight company. Shipments into Alaska, Hawaii, Canada, Mexico, Puerto Rico and other exports are freight prepaid and allowed to port of exit.

Indiana Furniture reserves the right to select the most appropriate carrier and routing on all shipments. Indiana Furniture will attempt to accommodate requests for favored carriers and delivery times. Deliveries requested Monday through Thursday, after 3pm, will be assessed a \$300 per truck after hours fee. Deliveries requested after 3pm on Friday or on weekends, will be assessed a \$600 per truck weekend delivery fee.

Inside delivery and installation services are not included in the pricing shown. Any deviation from dock-to-dock delivery, such as but not limited to, non-dock, residential, or inside delivery must be specified on the order. Should these services be requested or required, all charges incurred will be charged to the "Sold To" of the order.

Shipments totaling less than \$3000 (net value, product only) will be assessed a small order fee of \$300 net per shipment. This fee will be reduced for items shipped via small package carriers. For order shipments of \$100 or less, shipped by small package carrier, the fee is \$18. For order shipments over \$100, shipped by small package carrier, the fee is \$40. All shipping fees will be added at the time of invoicing.

### **BIFMA AND ANSI TESTING**

Indiana Furniture is a member of the Business and Institutional Furniture Manufacturer's Association (BIFMA). Tests developed by the BIFMA and approved by the American National Standards Institute (ANSI) determine the strength and durability of casegoods and seating in its everyday use. Although this testing does not serve as a warranty or guarantee, Indiana Furniture products within this price list have been tested by an independent verifying body and meet or exceed applicable BIFMA and ANSI standards.

# Warranty

Subject to the limitations set forth in this warranty, Indiana Furniture Industries, Inc. ("**Indiana Furniture**") warrants to the original purchaser all product in this price list ("**Product**") to be free from defects in material and workmanship given normal use for a 12-year period from the date of manufacture. During the applicable warranty period, Indiana Furniture, as its sole obligation, will repair or replace (in Indiana Furniture's sole discretion) any Product, part, or component covered by this warranty and sold after May 13, 2024, which fails under normal use as a result of a defect in material or workmanship. Normal use is defined as the equivalent of a single shift, 40-hour work week. Indiana Furniture will repair or replace the defective Product, part, or component with a comparable Product, part, or component.

### Warranty periods are limited for certain Products and parts as follows:

12-year Warranty (from the date of manufacture)

- Seating Mechanisms
- Veneers
- Laminates
- Casters and Glides

### 7-year Warranty (from the date of shipment)

- Pneumatic Table Lift
- Electric Table Lift

### 5-year Warranty (from the date of manufacture)

- Triple Play Series
- Electrical Components
- Pneumatic Cylinders
- Textiles, Foam, and Decorative Trim
- Swivel Arm Pads
- Keyboard Kits
- Lighting
- All Height Adjustable Mechanisms

### 3-year Warranty (from date of shipment)

- Dock 950 Wireless Charger
- Dock 150 Wireless and USB Charger

### THIS WARRANTY DOES NOT COVER:

- Damage caused by a carrier or third party
- Normal or routine wear and tear
- Appearance, durability, quality, behavior, colorfastness, or any other attribute of customer's own materials or any non-standard Indiana Furniture material (including CF Stinson, Maharam, Momentum, Mayer, UltraFabrics, Architex, and other alliance programs) specified by the customer and applied to a Product
- · Color, grain or texture of wood, laminate and other covering materials
- Changes in wood or fabric color due to aging or exposure to light

As the manufacturer of the Product, Indiana Furniture stands behind its craftsmanship and pledges to do everything it can to reasonably resolve, as quickly as possible, any problems you may have with the Product within the terms and conditions of this warranty.

If you encounter a defect covered by the foregoing warranty, contact the dealer from whom you purchased the Product. If the dealer is unable to resolve your warranty issues, you should contact Indiana Furniture. Please ensure that you have all of the pertinent facts when contacting the dealer or Indiana Furniture, including the model number and factory order number from the inspection label attached to the Product.

INDIANA FURNITURE IS NOT PROVIDING, AND SPECIFICALLY DISCLAIMS, ANY OTHER WARRANTIES FOR THE PRODUCTS, EXPRESS OR IMPLIED, INCLUDING ANY IMPLIED WARRANTY OF MERCHANTABILITY OR FITNESS FOR A PARTICULAR PURPOSE. INDIANA FURNITURE SHALL NOT BE LIABLE TO THE PURCHASER OR ANY THIRD PARTY FOR CONSEQUENTIAL, INCIDENTAL, INDIRECT, OR SPECIAL DAMAGES, INCLUDING, WITHOUT LIMITATION, DAMAGES ARISING OUT OF OR RESULTING IN ANY MALFUNCTIONS, DELAYS, LOSS OF PROFIT, INTERRUPTION OF BUSINESS, PERSONAL INJURY, BODILY INJURY, DEATH, DISMEMBERMENT, OR PROPERTY DAMAGE.

Indiana Furniture Industries, Inc. Attn: Customer Service 1919 Hospitality Dr., Ste A P.O. Box 270 Jasper, Indiana 47547-0270 800.422.5727 Fax 812.482.9035 custserv@indianafurniture.com

### **Surface Materials**

Wood Finishes and Woodgrain, Solid, and 3D Laminates

Wood Finishes and	d Woodgrain, Solid, a	and 3D Laminates			
		CALL NOT			110
White Nebbia (WNB) TFL, HPL, Seating	Beigewood (BW) TFL, HPL, Seating*	Sugar Maple (SM) Veneer, TFL, HPL, Seating	Oak Riftwood (ORW) Veneer*, TFL, HPL, Seating*	Kirsche (KHE) TFL, HPL, Seating	Fawn Oak (FO) Veneer*, Seating*
n E, ni E, Seating		Veneer, H L, H L, Seating	Veneer, n. L, ni L, Seating	in L, in L, Seating	
	g an the second second			St. Little St.	
River Cherry (RC) TFL, HPL, Seating*	Mesa Sunset (MAS) Veneer*, Seating*	Natural Marrone (NTM) TFL, HPL, Seating*	<b>Studio Teak (TK)</b> TFL, HPL, Seating	<b>Pinnacle Walnut (PNW)</b> Veneer, TFL, HPL, Seating	<b>Golden Cherry (GC)</b> Veneer, HPL, Seating
We bell brand			A A A		
	Market Company	HALLSTRAD			CTA ASSISTANCE
Legacy Walnut (LW) Veneer, Seating	Artisan Walnut (AW) Veneer, Seating	Shaker Cherry (SKC) Veneer, TFL, HPL, Seating	Select Cherry (SCH) Veneer, HPL, Seating	Williamsburg Cherry (WC) Veneer, TFL, HPL, Seating	Harvest Walnut (HW) Veneer, Seating
Dark Cherry (DC)	Mahogany Walnut (MW)	Henna Walnut (HNW)	Columbian Walnut (CO)	Sepia Walnut (SPW)	Florence Walnut (FLW)
Veneer, Seating	Veneer, HPL, Seating	Veneer, Seating	Veneer, TFL, HPL, Seating	TFL, HPL, Seating*	TFL, HPL, Seating*
					3
Dark Forest Walnut (DFW)	Espresso (EW/EF) Veneer, TFL, HPL, Seating	Portico Teak (PTK)	Weathered Ash (WTA)	Smoky Brown Pear (SBP)	Asian Night (AS)
Veneer, Seating*	veneer, TFL, HPL, Seating	TFL, HPL, Seating*	Veneer*, TFL, HPL, Seating*	TFL, HPL, Seating*	Veneer, TFL, HPL, Seating
Midnight Run (MNR) TFL, HPL, Seating	<b>Metropolis Sky (MTS)</b> Veneer, Seating	I			
					-17
	Sashion Grey (FHG)         Slate (           FL, HPL         TFL, H	Grey (SG) Black (BL) PL TFL, HPL, S			Matte Black (BL3 ) Only) 3D Laminate (Iconic Only)
Enamel (ENL) B	Blush (BSH) First K	iss (FK) Surfin USA	(SUS) Summer Vacatio	on (SV)	
HPL Accent (Iconic Only) H * Finish is Low Sheen			t (Iconic Only) HPL Accent (Ico		
Frosted & High Glo	oss Acrylics				
		a be della			
Frosted (FSTA) Solid Surfaces	White (WHA)	Wired Mercury (WMA)	Graphite (GPA)	Black (BLA)	
	S. Talas			Wa win and	
		and the			
Snow White (SNW)	Pebble Beach (PE)	Sedona (SE)	Arroyo (AR)	Tundra (TN)	Starry Night (SN)
Metal Options					

Oyster White (OYST)

Sugar Cookie (SUGC) Ali

Aluminum (ALUM)

Chrome (CHRM) Mist (MIST)

Black (BLK)

Colors represented are high-resolution reproductions and may vary slightly from the actual product. To order samples, please contact our Customer Service team or order online at www.indianafurniture.com. Graining and finish colors may vary, yet will continue to complement, across Veneer, HPL, TFL, and Seating products due to the inherent differences of these materials.



1919 Hospitality Drive, Suite A PO Box 270 Jasper, Indiana 47547-0270

 Tel
 812.482.5727

 Tol
 800.422.5727

 Fax
 812.482.9035

Federal Classification: Small Business



