

Jefferson | Indiana Modular Double Bookcase with Base and Top Assembly Instructions

Components:

• 28 – Screws, #8 x 1 3/8" PFH

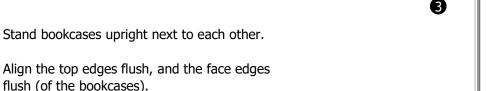
Units Required:

together.

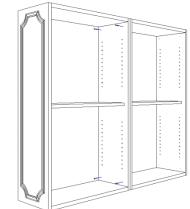
2 – Modular Bookcase

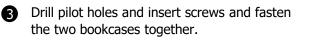
flush (of the bookcases).

- 1 Modular Double Bookcase Base
- 1 Modular Double Bookcase Top



6





You may have to use a bar clamp to a strap clamp to temporarily hold the cases tightly

Placement of screws and amount of screws is decided by installer.

- 4 Drill 6 pilot holes in the top panel of each of the bookcases.
- Insert screws through previously drilled pilot holes in the top panel of the bookcases and fasten to top as shown. (approximate $\frac{34''}{4}$ spacing around edges of the top)
- 6 To assemble base unit place bookcase upside down, and align base assembly to the bookcase. Then insert screws through mounting strips.
 - Insert levelers into base assembly, and adjust as needed.

