## Canvas/Gesso/Jefferson | Indiana Single Column Return Assembly Instructions

## Components:

- 1 2500mm Cable
- 2 Flat Brackets and Screws
- 2 Z Brackets and Screws
- 1 Single Ped Desk
- 1 Single Column Return
- 1 Switch Bracket and mounting screws
- 1 Control Switch and mounting screws
- 2 Wire Management channels

## Applies to:

• Return Unit & Single Pedestal Desk

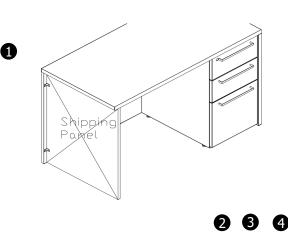
Remove shipping panel and brackets from unit. This can be discarded.

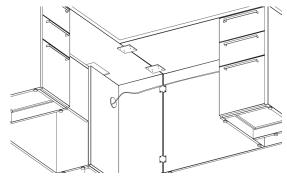
2 Align and attach return back to wing end on desk with two (2) Z brackets or Flat brackets depending on thickness of end panel. Align top panels and attach two (2) flat brackets.

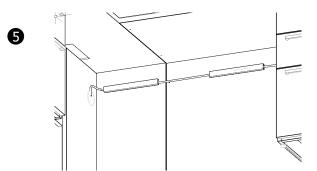
3	Locate the 2500mm Cord and feed one end
	thru the grommet on the inside end of return.
	Remove file drawer and plug cord into the
	base of the leg.

Take opposite end of 2500mm cord and run thru the grommet in false pedestal face of desk and thru grommet in kneespace to plug into the control Box.









800.422.5727 www.IndianaFurniture.com